Statement of Revenue Policy – fees and charges

Pricing methodology

Council will charge a range of fees in the 2024/25 financial year, as detailed within the Schedule of Fees and Charges section of this Plan.

The legislative basis for these fees may be found in Section 608 of the Local Government Act 1993, which provides that Council may charge and recover an approved fee for any service it provides, including the following:

- supplying a service, product or commodity
- giving information
- providing a service in connection with the exercise of Council's regulatory functions, including receiving an application for approval, granting an approval, making an inspection and issuing a certificate; and
- allowing admission to any building or enclosure.

Under the principle of "user pays", fees are introduced to offset the cost of service provision, or in the case of commercial activities, to realise a reasonable rate of return on assets employed by Council, in order to support the provision of services and to alleviate the burden that would otherwise be unfairly placed upon ratepayers.

Council has given due consideration to the following factors in determining the appropriate price for each fee:

- the cost of providing the service;
- whether the goods or service are supplied on a commercial basis;
- the importance of the service to the community;
- the capacity of the user to pay;
- the impact of the activity on public amenity;

- competitive market prices; and
- prices dictated by legislation.

Council discloses its pricing policy by showing a pricing code against each individual fee within the Schedule of Fees and Charges, as:

Market – Council provides a good or service in a competitive environment.

Full Cost – Council intends to fully recover the direct and indirect cost of provision, plus any community cost.

Partial Cost – Council intends to partially recover the costs of provision.

Legislative – prices are dictated by legislation.

Zero – Council absorbs the full cost of delivery.

Security Deposit – refundable deposit against possible damage to Council property.

All fees are quoted in "GST Inclusive" terms, as this is the relevant price to the customer. However, it should be recognised that, within the Schedule of Fees and Charges, there are many fees that do not attract GST. These fees have either been specifically exempted by the GST legislation or have been included within the Division 81 determination as the Australian government has deemed that the customer does not actually receive a taxable supply in consideration for the fee. The latter excludes many fees for regulatory services that are not provided within a competitive environment, and other forms of information that are provided on a non-commercial basis.

In accordance with the Office of Local Government's guidelines on competitive neutrality, Council has identified its Category 1 business (those with a turnover exceeding \$2 million) as Parking Stations. This business sets prices in line with market conditions and its results are disclosed, including tax equivalent payments and return on capital, in Council's Annual Report.

Waiving, discounting or reducing fees

Section 610E of the *Local Government Act* 1993 allows Council to waive payment of or reduce a fee in a particular case, if it is satisfied that the case falls within a category of hardship or any other category that Council has determined it may consider in waiving payment, or reducing a fee.

Council has determined the following categories:

Hardship – where there is evidence that the payment of the fee or charge will impose unreasonable financial hardship on the applicant(s), given their particular circumstances.

Charity – where the applicant is a registered charity and the fee is for a service that will enable the provision of charitable services to the City of Sydney community.

Not for profit – where the following conditions all apply:

- the applicant is an organisation that holds "not for profit" status; and
- the fee is for a service that will enable the achievement of the applicant's objectives and betterment for the City of Sydney community; and
- the payment of standard fees or charges would cause financial hardship for the applicant.

Commercial – where Council, or its contractor, operates a service and reduction of the fee is required to compete in the market.

Non-provision of service – where Council is unable to provide a service or venue that has been previously agreed upon and an appropriate discount, fee waiver, refund or substitution is required as compensation.

Filming related activities – when a production is completed within the City of Sydney local government area, if undertaken by an educational institution for a non-commercial purpose, or by a registered charity or not-forprofit organisation and where the primary purpose is for improvement/benefit to the City of Sydney community, or where the production's primary purpose is to highlight the City of Sydney as a tourist destination.

Aquatic, leisure and recreation centre

special events – where Council, or its contractor, operates an aquatic, leisure or recreation centre and a reduction of fees is offered for community events, open days or other special or promotional events.

Grants and sponsorships – where fee waiver or reduction form part of the financial assistance under an approved grant or sponsorship made under the Grants and Sponsorship Policy, and in accordance with the terms of any agreement executed in accordance with that policy.

The following principles will be considered when applying any reduction or waiver of a fee or charge:

- compliance with statutory requirements;
- fairness and consistency;
- integrity;
- equity and transparency; and
- commercial imperatives.

Some fees or services are prescribed by legislation or are regulatory in nature, and a fee waiver or reduction is not available in connection with those fees.

Council will directly, or through delegated authority, assess and make determinations on requests for reduction or waiver of fees in accordance with these principles.

In addition to the specific categories determined by Council, as defined above, Council has temporarily waived fees and charges related to Outdoor Dining approvals in recent years.

Since the start of the Covid-19 pandemic, the City has played an important role in supporting the community and the economy through actions such as grants, programs and fee waivers.

As part of its support of economic recovery following the Covid-19 pandemic, the City extended the initial waiving of fees and charges related to Outdoor Dining approvals:

 on 21 November 2022, Council resolved to waive rental and other fees for the use of footway and roadway areas for outdoor dining until 30 June 2025. on 13 March 2023, Council resolved to waive fees and other charges for the temporary use of road space for existing onstreet Outdoor Dining approvals until 31 December 2024. As part of the 2024/25 Operational Plan, Council has extended this waiver until 30 June 2025.

For the 2024/25 financial year, these fees are shown as a zero fee in the Schedule of Fees and Charges attached to the Statement of Revenue Policy. Council anticipates reintroducing fees and charges related to Outdoor Dining approvals in future years. Had these fees not been waived, the fees that would have applied are summarised in the tables following.

Rental and other fees for use of footway and roadway areas (outdoor dining)

Description	Pricing code	Unit of measure	\$ Fee	GST
Zone 1 – Circular Quay, City Centre	Market	per m2/annum	750.00	0%
Zone 1A – Darlinghurst; Woolloomooloo; South Sydney (East)	Market	per m2/annum	365.00	0%
Zone 2 – Pyrmont; Ultimo; Chippendale; King Street, Newtown; and Glebe Point Road	Market	per m2/annum	270.00	0%
Zone 3 – South Sydney (South)	Market	per m2/annum	215.00	0%
Zone 4 – Glebe; Forest Lodge	Market	per m2/annum	160.00	0%
Zone 5 – Regent Street and Redfern Street, Redfern	Market	per m2/annum	190.00	0%
Zone 6 – Darlinghurst Road and William Street	Market	per m2/annum	280.00	0%
Zone 6A – Oxford Street	Market	per m2/annum	275.00	0%
Zone 7 – Various CBD Laneways	Market	per m2/annum	160.00	0%
Administration fee	Partial Cost	per application	360.00	0%
Security deposit – \$500.00 or 3 months licence fee, whichever is the greater	Security Deposit	per licence	Fee	0%
Extension of an existing approved Footway and Roadway Usage Area, for a trial period.	Zero	per application	0.00	0%
The extension must be granted by a Resolution of Council, and may be for a trial period of up to 12 months.				
Fee includes assessment, notification, and administration fees, and footway and roadway usage rental (for extended area only).				

Operational Plan 2024/25

Hire of infrastructure - for outdoor dining roadway usage (outdoor dining)

Description	Pricing code	Unit of measure	\$ fee	GST
Outdoor Dining Roadway Usage - Concrete Barrier Hire and Maintenance	Partial Cost	as specified in approval	Fee + GST	10%

Planning Assessments – application and other fees for footway and roadway usage (outdoor dining)

Description	Pricing code	Unit of measure	\$ fee	GST
Assessment for Footway and Roadway Usage – Fee	Partial Cost	per application	310.00	0%
Notification for Footway and Roadway Usage – Fee	Partial Cost	per application	155.00	0%
Extension of an existing approved Footway and Roadway Usage Area, for a trial period.	Zero	per application	0.00	0%
The extension must be granted by a Resolution of Council, and may be for a trial period of up to 12 months.				
Fee includes assessment, notification, and administration fees, and footway and roadway usage rental (for extended area only).				

Description	Page
ADDITIONAL CHARGES AT COMMUNITY FACILITIES	l'ugo
ADDITIONAL CHARGES	73
AFTER SCHOOL CARE / VACATION CARE	
AFTER SCHOOL / VACATION CARE LATE FEES	109
KING GEORGE V (The Rocks) OUTSIDE SCHOOL HOURS CARE	109
OUTSIDE SCHOOL HOURS CARE - MISCELLANEOUS SERVICES	109
PYRMONT OUTSIDE SCHOOL HOURS CARE	109
ULTIMO OUTSIDE SCHOOL HOURS CARE	109
WOOLLOOMOOLOO OUTSIDE SCHOOL HOURS CARE	109
BANNER POLES	
BANNER POLE ADVERTISING	113
BUILDING	
ACTIVITIES REQUIRING APPROVAL OF COUNCIL - S68 LGA 1993	18
ACTIVITIES REQUIRING APPROVAL OF COUNCIL - under section 68 of the LGA Act 1993	17
ADVERTISING/NOTIFICATION FEES FOR COMPLYING DEVELOPMENT APPLICATIONS	16
AMENDMENT TO CONSTRUCTION CERTIFICATE OR COMPLYING DEVELOPMENT CERTIFICATE -	15
under the EP&A Act 1979	
AMENDMENTS TO APPROVALS ISSUED UNDER S68 LGA 1993	18
BUILDING INFORMATION CERTIFICATES - EP&A ACT 1979	13
COMPLIANCE COSTS - MONITORING OF ORDER AND COMPLIANCE	19
CONSTRUCTION CERTIFICATE OR COMPLYING DEVELOPMENT CERTIFICATE - under the EP&A Act 1979	14
FEES FOR COUNCIL ACTING AS PRINCIPAL CERTIFIER - EP&A ACT 1979	16
OTHER CERTIFICATES	19
RECORD SEARCH AND INFORMATION REQUESTS	19
REGISTRATION OF PRIVATELY CERTIFIED CONSTRUCTION / COMPLYING DEVELOPMENT /	17
OCCUPATION / SUBDIVISION CERTIFICATES	

CAR SHARING PROGRAM	
CAR SHARE PARKING	49

Description	Page
CITY LEISURE FACILITIES	
ALEXANDRIA PARK TENNIS COURTS	81
BEACONSFIELD PARK TENNIS COURTS	81
CYCLING	82
INDOOR AQUATIC FACILITIES	
Cook & Phillip Park Pool	74
Ian Thorpe Aquatic Centre	74
Gunyama Park Aquatic & Recreation Centre	74
OUTDOOR AQUATIC FACILITIES	
Andrew (Boy) Charlton Pool	78
Prince Alfred Park Pool	78
Victoria Park Pool	78
PERRY PARK RECREATION CENTRE	83
PRINCE ALFRED PARK TENNIS COURTS	81
RUSHCUTTERS BAY PARK TENNIS COURTS & KIOSK	80
ST JAMES PARK TENNIS COURTS	82
TURRUWUL PARK TENNIS COURTS	82
CIVIC SPACES / SPORTS FIELDS / PARKS	
ADDITIONAL CHARGES - ALL LOCATIONS, EVENTS, USER CATEGORIES	95
CITY GREENING - includes City Farm, Urban Ecology, and Community Gardens	99
CIVIC SPACES (INCLUDES FOOTPATH / PEDESTRIANISED STREET SECTIONS) - HIRE CHARGES	84
ICONIC PARKS - HIRE CHARGES	86
LEVEL A SPORTING FIELDS	90
LEVEL B SPORTING FIELDS	90
NEIGHBOURHOOD PARKS - HIRE CHARGES	88
PARKS AND OPEN SPACES - CORRECTIVE WORKS	98
PARKS AND OPEN SPACES - RECTIFICATION CHARGES	97
POCKET PARKS - HIRE CHARGES	89
SPORTING FIELDS - ADDITIONAL CHARGES (All user categories and event types)	95
SYNTHETIC SPORTING FIELDS	91
CLEANSING & WASTE	
CLEANSING & WASTE - PLANT AND LABOUR	56
DOMESTIC WASTE CHARGES	57
RESOURCE RECOVERY - DOMESTIC WASTE SERVICE	59

RESOURCE RECOVERY - DOMESTIC WASTE SERVICE STORMWATER MANAGEMENT SERVICE CHARGE

COMMUNITY HALL HIRE	
ADDITIONAL CHARGES	67
DISCOUNTED HIRE RATES	64
STANDARD HIRE RATES	65

58

COMMUNITY PROGRAMS & SERVICES	
CITY SPACES PROGRAMS AND ACTIVITIES	112
COMMUNITY BUS SCHEME	111

COMMUNITY SERVICES	
ACTIVITY / COMMUNITY CENTRE MEALS	110
MEALS ON WHEELS SERVICE	110

Description	Page
CONSTRUCTION CHARGES FOR DRIVEWAYS, ROADWAYS, FOOTWAYS, KERB & GUTTERS	
WHERE WORKS ARE PERFORMED BY COUNCIL	
CONSTRUCTION CHARGES	42
DRIVEWAY	42
FOOTWAY	42
KERB AND GUTTER	42
ROADWAY	42

CONSTRUCTION REGULATION	
BARRICADES	28
CRANE OPERATIONS	29
HOARDINGS AND HOISTING	27
HOISTING	27
OTHER PERFORMANCE BONDS	30
TEMPORARY FOOTPATH CROSSINGS	29
TEMPORARY WORKS	29
WASTE CONTAINERS ON THE PUBLIC WAY - section 68 of the LGA Act 1993	30
WORKS ZONES	30

CREATIVE PROGRAMS	
IDEAS LAB, DARLING SQUARE LIBRARY	104
PINE STREET CREATIVE ARTS CENTRE	102

DONATIONS OF TREE AND PARKS ASSETS	
DONATION OF TREES AND PARKS ASSETS	101

DRIVEWAY, ROADWAY, FOOTWAY AND KERB AND GUTTER CHARGES WHERE WORKS ARE PERFORMED BY THE APPLICANT OR THEIR CONTRACTOR	
DRIVEWAY CHARGES	41
ROADWAY, FOOTWAY, KERB & GUTTER CHARGES	41

108
108
108
108
108
108

ELECTRIC VEHICLE CHARGING ON-STREET PARKING SPACES	
ELECTRIC VEHICLE CHARGING ON-STREET PARKING SPACES	49
EVENTS	

EVENT PARTICIPATION	115
EVENT TICKETING	115
HIRE OF EVENT ASSETS	115
SALE OF EVENT ITEMS (INCLUDING BANNERS)	115

Description	Page
FILMING FILMING AND STILL PHOTOGRAPHY ON COUNCIL STREETS, PARKS AND OPEN SPACES	60
FILMING AND EVENTS AT COMMUNITY FACILITIES	70
COMMERCIAL FILMING/PHOTOSHOOTS	73
FINANCE	
FINANCE CHARGES INTEREST ON OVERDUE DEBTS	<u>117</u> 117
RATES & VALUATION CERTIFICATES	117
SECURITIES	117
HIRE OF LANDMARK VENUES, OUTDOOR VENUES AND MARKETS	
LANDMARK VENUES	63
MARKETS	63
OUTDOOR VENUES PUBLIC LIABILITY INSURANCE (LANDMARK VENUES, OUTDOOR VENUES AND MARKETS)	63 63
	05
HISTORY PUBLICATIONS	107
SALE OF PUBLICATIONS	107
INFORMATION MANAGEMENT	
CITY RECORDS - FORMAL GIPAA APPLICATIONS	116
CITY RECORDS - INFORMAL GIPAA REQUESTS SUBPOENA PROCESSING	116
LEGAL DOCUMENT PREPARATION	116
HIRE OF LIBRARY AS A VENUE HIRE OF LIBRARY ROOMS	68 68
LIBRARY SERVICES LIBRARY MEMBERSHIP	105
LIBRARY PROGRAMS	103
LIBRARY SERVICES	106
MISCELLANEOUS SERVICES	107
MISCELLANEOUS INFRASTRUCTURE CHARGES	
MISCELLANEOUS INFRASTRUCTURE CHARGES	48
PARKING STATIONS	
GOULBURN ST PARKING STATION	53
KINGS CROSS PARKING STATION	54

SCHEDULE OF FEES & CHARGES 2024/2025

Alphabetical Index

	_
Description	Page
PLANNING AGREEMENTS	
VOLUNTARY PLANNING AGREEMENTS	10
PLANNING ASSESSMENTS	
ACCESS TO CITY MODEL	8
ADVERTISING/NOTIFICATION FEES FOR DEVELOPMENT APPLICATIONS &	6
RE-NOTIFICATION OF AMENDED DEVELOPMENT APPLICATIONS	
AMENDED PLANS - MODIFICATION TO APPLICATION PRIOR TO DETERMINATION	7
APPLICATION FOR FOOTWAY AND ROADWAY USAGE (OUTDOOR DINING)	8
ASSESSMENT FEES FOR APPLICATIONS FOR WORKS	9
UNDER SECTION 60 OF THE NSW HERITAGE ACT 1977	
CERTIFICATES UNDER SECTION 88G of the CONVEYANCING ACT 1919	8
DEVELOPMENT APPLICATION 3D CAD MODELLING FEES	8
DEVELOPMENT APPLICATION EXEMPTION	7
DEVELOPMENT APPLICATION REGISTER - under EP&A Act, 1979 (section 4.58)	8
DEVELOPMENT APPLICATIONS	1
DEVELOPMENT APPLICATIONS - EXCEPTIONS	2
DEVELOPMENT LEVIES	8
DEVELOPMENT PLANS & STAGED DEVELOPMENT APPLICATIONS	6
DEVELOPMENT-RELATED CONSULTATION	8
EXTENSION OF EXPIRING CONSENTS - under the EP&A Act 1979 - (section 4.54)	6
INTEGRATED DEVELOPMENT OR DEVELOPMENT REQUIRING CONCURRENCE UNDER THE EP&A ACT 1979	6
LAND SUBDIVISION CERTIFICATE - EP&A Act 1979	7
MODIFICATION OF DA - EP&A Act 1979 - sections 4.55(2) & 4.56(1)	4
MODIFICATION OF DA - EP&A Act 1979 - section 4.55(1), section 4.55(1A), section 4.56(1)	4
REQUEST FOR REVIEW OF DETERMINATION - under Division 8.2 of the EP&A Act 1979	3
STRATA TITLE SUBDIVISION (Strata Schemes Acts)	7

PLANNING SUPPORT

CERTIFICATE FEES

DEVELOPMENT APPLICATIONS & CONSTRUCTION CERTIFICATES REGISTERS

PROPERTIES, ROADS AND FOOTWAYS

	/
ACCESS to CITY OWNED CONDUITS, METER CABINETS OR STRUCTURES UNDER A FACILITIES ACCESS	31
AGREEMENT	
COMMERCIAL FILMING IN OR ON COUNCIL BUILDINGS	33
DISTRIBUTION OR DISPLAY OF ADVERTISING MATTER, OTHER MATERIALS AND ASSOCIATED	33
STRUCTURES IN A PUBLIC PLACE	
FILLER BOX / FILLER LINES	33
FOOTWAY AND ROADWAY USAGE APPROVALS (including outdoor eateries)	31
FOOTWAY AND ROADWAY USAGE FOR OUTDOOR DINING - OTHER FEES	31
LICENCE FEE FOR INSTALLATION of SERVICE PIPELINES, CONDUITS AND CABLES UNDER STRATA	33
LICENCE OR EASEMENT	
LICENCE FOR AIRSPACE ABOVE FOOTPATHS - (Verandahs and Balconies)	32
OWNERS CONSENT FOR DEVELOPMENT APPLICATION (DA) - ON COUNCIL OWNED LAND	33
ROAD CLOSURE AND SALE	32
ROAD LEASING AND STRATUM LEASING FEES - under sections 153,149 and 138 of the Roads Act 1993	32
STREET VENDING CONSENT - under section 139 of the Roads Act 1993	32

10

10

SCHEDULE OF FEES & CHARGES 2024/2025

Alphabetical Index

Description	Page
PUBLIC DOMAIN CHARGES	i ugo
DETERMINATION OF PUBLIC DOMAIN LEVELS AND GRADIENTS	39
DETERMINATION OF PUBLIC DOMAIN PLANS	39
DEVELOPMENT SITES / S138 ROADS ACT APPROVALS	37
SECTION 138/139 ROADS ACT - INSTALLATION OF TEMPORARY GROUND ANCHORS	40
IN THE ROAD RESERVE	
STORMWATER DRAINAGE CONNECTIONS	39
PUBLIC LIABILITY INSURANCE (COMMUNITY AND LIBRARY VENUES)	
PUBLIC LIABILITY INSURANCE (COMMUNITY AND LIBRARY VENUES)	64
RECREATION / COMMUNITY CENTRES	
JUANITA NIELSEN CENTRE (WOOLLOOMOOLOO)	71
KING GEORGE V RECREATION CENTRE	72
PYRMONT COMMUNITY CENTRE	70
REDFERN COMMUNITY CENTRE	70
ULTIMO COMMUNITY CENTRE	69
REGULATORY	
BUSKING APPROVALS	23
CAT TRAP HIRE	26
COMPANION ANIMALS	25
ESSENTIAL SERVICES	23
HEALTH APPROVALS	22
HEALTH ENFORCEMENT	23
IMPOUNDED ANIMALS	24
INSPECTION FEES	20
PREMISES NUMBERS	24
PUBLIC HEALTH ACT NOTIFICATIONS	22
REPLACEMENT PERMITS	23
STREET TREE PLANTING FOR DEVELOPMENT	24
SUPPLY OF INFORMATION	23
TREE INSPECTIONS	24
UNATTENDED PROPERTY IN PUBLIC SPACES	24
RESIDENT PARKING	
RESIDENT PARKING PERMITS	50
RESTORATION CHARGES FOR DRIVEWAYS, ROADWAYS, FOOTWAYS, KERB & GUTTERS WHERE WORKS ARE PERFORMED BY COUNCIL	
DECORATIVE PAVING	47
DRIVEWAY	47

DRIVEWAY43FOOTWAY44KERB AND GUTTER45RESTORATION CHARGES43ROADWAY46

Description	Paga
ROADS MANAGEMENT	Page
ACTIVITIES REQUIRING APPROVAL OF COUNCIL - under section 116(2) of the Roads Act 1993	36
MISCELLANEOUS	36
OVERSIZE AND OVER MASS VEHICLE ACCESS	36
ROAD CLOSURE VENUE HIRE FEES	35
TEMPORARY ROAD CLOSURE FOR OTHER EVENTS	36
TEMPORARY ROAD CLOSURE FOR STREET EVENTS	35
TEMPORARY ROAD CLOSURES FOR CONSTRUCTION WORKS AND MOBILE CRANES	34
USER PAYS SIGNPOSTING (excluding Works Zones)	34
STRATEGIC PLANNING	
HERITAGE FLOOR SPACE	11
PLANNING CONTROLS	11
POLICY DOCUMENTS	11
PUBLICATIONS AND INFORMATION	11
REQUEST TO PREPARE A PLANNING PROPOSAL	11
SUSTAINABILITY	
BUILDING UPGRADE FINANCE	118
GREEN VILLAGES	118
TICKET PARKING	
TICKET PARKING CHARGES	55
URBAN ANALYTICS	
ECONOMIC DEVELOPMENT	12

SCHEDULE OF FEES & CHARGES 2024/2025				
Description	Pricing Code	Unit of Measure	\$ Fee	GST
PLANNING ASSESSMENTS				
Note: If two or more fees are payable, the fee is a total of the Environmental Planning and Assessment Regulation 2021	nose fees. Item nur	mbers refer to Sched	ule 4 of the	
DEVELOPMENT APPLICATIONS				
Scale Fee - based on Estimated Cost of Work (Item 2.1)			
Up to \$5,000				
Fee	Legislative	per application	144.00	0%
\$5,001 - \$50,000				
Fee	Legislative	per application	220.00	0%
Additional Charge	Legislative	per \$1k	3.00	0%
\$50,001 - \$250,000				
Fee	Legislative	per application	427.00	0%
PlanFirst Fee	Legislative	per application	32.00	0%
Additional charge over \$50,000	Legislative	per \$1k	3.00	0%
Additional Charge over \$50,000 - PlanFirst	Legislative	per \$1k	0.64	0%
\$250,001 - \$500,000				
Fee	Legislative	per application	1,349.00	0%
PlanFirst Fee	Legislative	per application	160.00	0%
Additional Charge over \$250,000	Legislative	per \$1k	1.70	0%
Additional Charge over \$250,000 - PlanFirst	Legislative	per \$1k	0.64	0%
\$500,001 - \$1,000,000				
Fee	Legislative	per application	1,952.00	0%
PlanFirst Fee	Legislative	per application	320.00	0%
Additional Charge over \$500,000	Legislative	per \$1k	1.00	0%
Additional Charge over \$500,000 - PlanFirst	Legislative	per \$1k	0.64	0%
\$1,000,001 - \$10,000,000				
Fee	Legislative	per application	2,764.00	0%
PlanFirst Fee	Legislative	per application	640.00	0%
Additional Charge over \$1M	Legislative	per \$1k	0.80	0%
Additional Charge over \$1M - PlanFirst	Legislative	per \$1k	0.64	0%
More than \$10,000,000				
Fee	Legislative	per application	14,267.00	0%
PlanFirst Fee	Legislative	per application	6,400.00	0%
Additional Charge over \$10M	Legislative	per \$1k	0.55	0%
Additional Charge over \$10M - PlanFirst	Legislative	per \$1k	0.64	0%

SCHEDULE OF FEES & CHARGES 2024/2025				
Description	Pricing Code	Unit of Measure	\$ Fee	GST
PLANNING ASSESSMENTS				
Note: If two or more fees are payable, the fee is a total of those Environmental Planning and Assessment Regulation 2021	fees. Item nun	nbers refer to Schedul	e 4 of the	
DEVELOPMENT APPLICATIONS - EXCEPTIONS				
(a) Application that involves works to a dwelling-house with				
an estimated cost of construction of \$100,000 or less (Item Note: Fee must not exceed DA Scale Fee	2.3)			
Fee				
Fee	Legislative	per application	592.00	0%
PlanFirst Fee	U			
Applications under \$50,000	Legislative	per \$1k	-	0%
Applications over \$50,000	Legislative	per \$1k	0.64	0%
(b) Application exclusively for sustainable installations less than \$2M (e.g. rainwater tanks, solar panels, greywater treatment systems)				
Fee - currently waived by the City	Zero	per application	-	0%
PlanFirst Fee - based on cost of works, as per regular scale of DA fees above	Partial Cost	Fee	Fee	0%
(c) Development for the purpose of one or more advertisements (Item 2.2) Use the greater of the DA Scale Fee or the fee below: Fee Additional fee in excess of one advertisement	Legislative Legislative	per application per advertisement	371.00 93.00	0% 0%
	9	F		
(d) Change of Use - no building work (Item 2.7) Fee	Legislative	per application	371.00	0%
(e) Application for Signage Strategy				
Fee	Legislative	per application	500.00	0%
(f) Designated Development Item 3.3) (<i>Same as DA scale fee above, plus additional fee)</i> Additional Fee	Legislative	per application	1,198.00	0%
(g) Subdivision of Land (Items 2.5 and 2.6) Note: if two or more fees are payable, the fee is a total of those fees Land Subdivision				
Base Fee	Legislative	per application	430.00	0%
Additional Charge	Legislative	per new lot	53.00	0%
Strata Subdivision	209.0.0.00	P		• • • •
Base Fee	Legislative	per application	430.00	0%
Additional Charge	Legislative	per new lot	65.00	0%
(h) State Significant Development (SSD) Applicable to the assessment of State Significant Development applications delegated from the Department of Planning, Industry and Environment.				
Fee	Legislative	per application	Fee	0%
Fees are calculated in accordance with Part 15, Division 1AA of the Environmental Planning & Assessment Regulation 2000 - Fees for State significant development and State significant infrastructure		F		0.0

State significant infrastructure.

SCHEDULE OF FEES & CHARGES 2024/2025				
Description	Pricing Code	Unit of Measure	\$ Fee	GST
PLANNING ASSESSMENTS Note: If two or more fees are payable, the fee is a total of those Environmental Planning and Assessment Regulation 2021	fees. Item nur	nbers refer to Sched	ule 4 of the	
REQUEST FOR REVIEW OF DETERMINATION - under Division 8.2 of the EP&A Act 1979 (a) Application - Change of use (not involving the erection of a building, the carrying out of work				
or the demolition of a work or building) (Item 7.1) 50% of the fee that was payable in respect of the application that is the subject of review	Legislative	per application	Fee	0%
(b) Application that involves works to a dwelling-house with an estimated cost of construction of \$100,000 or less (Item 7.2)				
Fee	Legislative	per application	247.00	0%
(c) Any other application (item 7.3) <i>Estimated Cost:</i> Up to \$5,000				
Fee \$5,001 to \$250,000	Legislative	per application	71.00	0%
Fee	Legislative	per application	111.00	0%
Additional Fee by which the estimated cost exceeds \$5,000 \$250,001 to \$500,000	Legislative	per \$1k or part	1.50	0%
Fee	Legislative	per application	651.00	0%
Additional Fee by which the estimated cost exceeds \$250,000 \$500,001 to \$1,000,000	Legislative	per \$1k or part	0.85	0%
	Legislative	per application	927.00	0%
Additional Fee by which the estimated cost exceeds \$500,000 \$1,000,001 to \$10,000,000	Legislative	per \$1k or part	0.50	0%
Fee Additional Fee by which the estimated cost exceeds \$1M	Legislative Legislative	per application per \$1k or part	1,285.00 0.40	0% 0%
More than \$10,000,000 Fee	Legislative	per application	6,167.00	0%
Additional Fee by which the estimated cost exceeds \$10M	Legislative	per \$1k or part	0.27	0%
Request for review of decision to reject a development application under Division 8.2 of the EP&A Act 1979 (Section 8.2(1)(c) applications) (Item 7.4)				
(a) If the estimated cost of the development is less than \$100,000	Legislative	per application	71.00	0%
(b) If the estimated cost of the development is between \$100,000 and \$1M	Legislative	per application	195.00	0%
(c) If the estimated cost of the development is more than \$1M	Legislative	per application	325.00	0%
Request for review of modification application under Division 8.2 of the EP&A Act 1979				
(Section 8.2(1(b) applications) (Item 4.2) 50% of the fee that was payable in respect of the application that is the subject of review	Legislative	per application	Fee	0%
Additional fee where the application is required to be notified or advertised under an environmental planning instrument or a development control plan for all application made under Division 8.2 of the EP&A Act 1979 (Item 7.7)	s			
(a) all applications required to be notified by letter	Legislative	per application	650.00	0%

SCHEDULE OF FEES & CHARGES 2024/2025				
Description	Pricing Code	Unit of Measure	\$ Fee	GST
PLANNING ASSESSMENTS				
Note: If two or more fees are payable, the fee is a total of those f Environmental Planning and Assessment Regulation 2021	ees. Item nur	mbers refer to Sched	ule 4 of the	
MODIFICATION OF DA - EP&A Act 1979 -				
section 4.55(1), section 4.55(1A), section 4.56(1)				
S4.55(1) - (Minor error, Misdescription or Miscalculation) (Item 4.1)				
Fee (no fee charged if agreed Council error)	Legislative	per application	92.00	0%
S4.55(1A) & S4.56(1) - (Minor Environmental Impact) (Item 4.2)				
Fee = 50% of original DA application fee,	Legislative	per application	Fee	0%
up to maximum fee of \$839.00				
S4.55 (1A) - (Change to Plan of Management) (Item 4.2) Note: Applies to small retail premises, or licensed premises with a capacity of 120 persons or less				
Fee = 50% of original application fee, up to a maximum fee of \$360.00	Legislative	per application	Fee	0%
<u>MODIFICATION OF DA - EP&A Act 1979 -</u> <u>sections 4.55(2) & 4.56(1)</u> Note: Fees for section 4.55 modifications are based on the original application for which consent was given				
(a) Application - original scale fee less than \$100 (Item 4.2)				
Fee = 50% of Original Application Fee	Legislative	per application	Fee	0%
(b) Application - change of use (no building works) (Item 4.2) Fee = 50% of Original Application Fee	Legislative	per application	Fee	0%
(c) Application involves works to a dwelling-house with an estimated cost of construction of \$100,000 or less (Item 4.4) Fee	Legislative	per application	247.00	0%
1 66	Legislative		247.00	070
(d) Application - extension of hours only (Item 4.2) Note: Applies to small retail premises, or licensed premises with a capacity of 120 persons or less Fee = 50% of original application fee, up to a maximum fee of \$360.00	Legislative	per application	Fee	0%
 (e) Application – modify entertainment sound management conditions only (Item 4.2) Note: applies to licensed premises with a capacity of 120 persons or less, and dedicated live music venues with a capacity of 250 persons or less (subject to the relevant sound management provisions of the DCP) Fee = 50% of original application fee, 	Legislative	per application	Fee	0%
up to a maximum fee of \$360.00		For approvident		0,0

SCHEDULE OF FEES & CHARGES 2024/2025				
Description	Pricing Code	Unit of Measure	\$ Fee	GST
PLANNING ASSESSMENTS				
Note: If two or more fees are payable, the fee is a total of those	fees. Item nur	nbers refer to Sched	ule 4 of the	
Environmental Planning and Assessment Regulation 2021 MODIFICATION OF DA - EP&A Act 1979 - sections 4.55(2) and	d			
4.56(1)	<u>u_</u>			
Note: Fees for section 4.55 modifications are based on				
the original application for which consent was given				
(f) All other cases (Item 4.5)				
Estimated Cost:				
Up to \$5,000	1		74.00	00/
Fee	Legislative	per application	71.00	0%
\$5,001 to \$250,000				
Fee	Legislative	per application	110.00	0%
Additional Fee where the estimated cost exceeds \$5,000	Legislative	per \$1k or part	1.50	0%
\$250,001 to \$500,000				
Fee	Legislative	per application	651.00	0%
Additional Fee where the estimated cost exceeds \$250,000	Legislative	per \$1k or part	0.85	0%
\$500,001 to \$1,000,000 Fee	Le sieletive	n en envlie atien	007.00	0%
Additional Fee where the estimated cost exceeds \$500,000	Legislative Legislative	per application per \$1k or part	927.00 0.50	0% 0%
	Legislative	per ark or part	0.50	0 /0
\$1,000,001 to \$10,000,000				
Fee	Legislative	per application	1,285.00	0%
Additional Fee where the estimated cost exceeds \$1M	Legislative	per \$1k or part	0.40	0%
More than \$10,000,000				
Fee	Legislative	per application	6,167.00	0%
Additional Fee where the estimated cost exceeds \$10M	Legislative	per \$1k or part	0.27	0%
Additional fee where the application is required to be notified or advertised under an environmental planning instrument or a development control plan for applications made under s4.55(2) or 4.56(1)				
(a) all applications required to be notified by letter only	Legislative	per application	650.00	0%

SCHEDULE OF FEES & CHARGES 2024/2025				
Description	Pricing Code	Unit of Measure	\$ Fee	GST
<u>PLANNING ASSESSMENTS</u> Note: If two or more fees are payable, the fee is a total of those t Environmental Planning and Assessment Regulation 2021	fees. Item nun	nbers refer to Scheo	lule 4 of the	
EXTENSION OF EXPIRING CONSENTS - under the EP&A Act 1979 - (section 4.54)				
Fee	Full Cost	per application	258.00	0%
DEVELOPMENT PLANS & STAGED DEVELOPMENT APPLICATIONS Development Plan/Stage 1 Development Application - 60% of DA Fee (Item 2.1)				
Fee	Legislative	per application	Fee	0%
Applications resulting from approved Stage 1 DA or Development Plan (Item 2.1) Fee = 40% of DA fee	Legislative	per application	Fee	0%
The total combined fees payable for staged development applications must equal the fee payable as if a single application was required.				
INTEGRATED DEVELOPMENT OR DEVELOPMENT REQUIRING CONCURRENCE UNDER THE EP&A ACT 1979 Note: a Development can be Integrated as well as Required Concurrence Fee to Concurrence Authority				
(paid via NSW Planning Portal) (Item 3.2) Fee	Legislative	per authority	416.00	0%
Additional fee to Council (Item 3.1) Fee	Legislative	per application	183.00	0%
Additional fee for each Approved Body (paid via NSW Planning Portal) (Item 3.1) Fee	Legislative	per application	416.00	0%
ADVERTISING/NOTIFICATION FEES FOR DEVELOPMENT APPLICATIONS & RE-NOTIFICATION OF AMENDED DEVELOPMENT APPLICATIONS Notification Fee (Item 3.8 and 4.6)				
(a) Applications notified by letter only	Partial Cost	per application	650.00	0%
(b) Application for Outdoor Dining	Partial Cost	per application	155.00	0%
Designated Development (Item 3.5) Fee	Legislative	per application	2,890.00	0%
Advertising of Integrated Development (Item 3.6 and 4.6) Fee	Legislative	per application	650.00	0%
Advertising of Development Plan/Stage 1 DA (Item 4.6) Fee	Legislative	per application	650.00	0%
Notification or Advertising of Development Applications over \$10 million (Item 3.8) Fee	Legislative	per application	1,239.00	0%

SCHEDULE OF FEES & CHARGES 2024/2025				
Description	Pricing Code	Unit of Measure	\$ Fee	GST
PLANNING ASSESSMENTS				
Note: If two or more fees are payable, the fee is a total of those Environmental Planning and Assessment Regulation 2021	fees. Item nun	nbers refer to Sched	ule 4 of the	
AMENDED PLANS - MODIFICATION TO APPLICATION				
PRIOR TO DETERMINATION			_	
Amendment - 50% of the original DA fee	Partial Cost	per application	Fee	0%
DEVELOPMENT APPLICATION EXEMPTION				
Heritage Works				
Works to Single Dwelling		per application	150.00	0%
Other	Partial Cost	per application	320.00	0%
STRATA TITLE SUBDIVISION (Strata Schemes Acts)				
Application fee				
plus additional fee				
Fee	Market	per application	700.00	10%
Additional fee per proposed lot				
1-10 lots	Market	per lot	700.00	10%
11-50 lots (fee per lot, plus total fee for 10 lots)	Market	per lot	550.00	10%
More than 50 lots (fee per lot, plus total fee for 50 lots)	Market	per lot	275.00	10%
Certificate of Conversion Fee	Market	nor application	600.00	10%
ree	Market	per application	000.00	1070
Termination of Strata Scheme				
Fee	Market	per application	900.00	10%
Re-execution of Strata Plan				
Fee - minimum fee (five sheets): \$625.00	Market	per sheet	125.00	0%
Execution of Section 88B Instruments and Dealing forms	Marilaat		450.00	00/
Section 88B Instrument approval	Market	per application	450.00	0%
LAND SUBDIVISION CERTIFICATE - EP&A Act 1979				
Land Subdivision - Conventional Torrens Title Subdivision				
Application Fee, plus additional fee	Market	per application	750.00	0%
Additional fee - based on number of proposed lots	Market	per lot	750.00	0%
Land Subdivision - Land Dedication to Council Only				
Fee	Market	per application	500.00	0%
		Let albuquou	000.00	0,0
Re-execution of Subdivision Plan				
Fee - Minimum Fee (five sheets): \$625.00	Market	per sheet	125.00	0%
Stratum Land Subdivision				
Application fee	Market	per application	750.00	0%
Re-issue of Plan	Market	per sheet	1,000.00	0%

SCHEDULE OF FEES & CHARGES 2024/2025			
Description Pricin Code	ng Unit of	\$ Fee	GST
PLANNING ASSESSMENTS			
Note: If two or more fees are payable, the fee is a total of those fees. Ite Environmental Planning and Assessment Regulation 2021	m numbers refer to Sch	edule 4 of the	
DEVELOPMENT LEVIES			
As per contributions plans adopted by Council			
Contributions plans set out how contributions required under Sections 7.11 and 7.12 of the Environmental			
Planning and Assessment Act 1979 and			
Section 61 of the City of Sydney Act 1988 are levied.			
Fee Full Co	ost Per Plan	Fee	0%
CERTIFICATES UNDER SECTION 88G			
of the CONVEYANCING ACT 1919			
S88G Certificate		10.00	.
Fee Legisla	ative per certificate	10.00	0%
S88G Certificate (requiring inspection)			
Fee Legisla	ative per certificate	35.00	0%
Ĵ			
DEVELOPMENT APPLICATION REGISTER -			
under EP&A Act, 1979 (section 4.58)			
Viewing			00/
Fee Zero	per viewing	-	0%
DEVELOPMENT APPLICATION 3D CAD MODELLING FEES			
Development applications requiring 3D models			
· · · · ·	Cost per application	1,345.00	0%
ACCESS TO CITY MODEL			
Access to City Model for commercial photography			
Fee Full Co	ost per hr or part	120.00	0%
APPLICATION FOR FOOTWAY AND ROADWAY USAGE			
(OUTDOOR DINING)			
Assessment for Footway and Roadway Usage			
Fee Zero	per application	-	0%
Notification for Footway and Roadway Usage			
Fee Zero	per application	_	0%
2010	per appreader		0,0
Extension of an existing approved Footway and Roadway			
Usage Area, for a trial period.			
The extension must be granted by a Resolution of Council, and may be for a trial period of up to 12 months.			
Fee includes assessment, notification, administration fees, Zero	per application		0%
and footway and roadway usage rental		-	070
(for extended area only).			
DEVELOPMENT-RELATED CONSULTATION			
DA Related Professional Advice, Research & Analysis			
Consultation - per Council Officer Full Co	ost per hr or part	243.00	10%
Design Advisory Panel			
	t nor application	1,115.00	100/
Pre-Lodgement Consultation with Design Advisory Panel Marke	t per application	1,115.00	10%

SCHEDULE OF FEES & CHARGES 2024/2025				
Description	Pricing Code	Unit of Measure	\$ Fee	GST
PLANNING ASSESSMENTS				
Note: If two or more fees are payable, the fee is a total of thos Environmental Planning and Assessment Regulation 2021	se fees. Item nur	nbers refer to Schedu	ule 4 of the	
ASSESSMENT FEES FOR APPLICATIONS FOR WORKS				
UNDER SECTION 60 OF THE NSW HERITAGE ACT 1977				
The estimated cost of carrying out an activity is the reasonable cost (estimated on the basis of prices current when the application is made) of carrying out the activity as referred to in the application				
Scale Fee - based on estimated cost of activity				
Up to \$100,000				
Owner-occupied private dwelling	Legislative	per application	150.00	0%
Property other than owner-occupied private dwelling	Legislative	per application	300.00	0%
\$100,000 to \$500,000				
Fee	Legislative	per application	400.00	0%
Additional Charge over \$100,000	Legislative	per \$100k or part thereof	25.00	0%
\$500,000 to \$1,000,000				
Fee	Legislative	per application	500.00	0%
Additional Charge over \$500,000	Legislative	per \$100k or part thereof	100.00	0%
\$1,000,000 to \$2,000,000				
Fee	Legislative	per application	1,000.00	0%
Additional Charge over \$1M	Legislative	per \$100k or part thereof	50.00	0%
\$2,000,000 to \$5,000,000				
Fee	Legislative	per application	1,500.00	0%
Additional Charge over \$2M	Legislative	per \$100k or part thereof	33.33	0%
\$5,000,000 to \$10,000,000				
Fee	Legislative	per application	2,500.00	0%
Additional Charge over \$5M	Legislative	per \$100k or part thereof	10.00	0%
More than \$10,000,000				
Fee	Legislative	per application	3,000.00	0%
Additional Charge over \$10M	Legislative	per \$100k or part thereof	10.00	0%

SCHEDULE OF FEES &	CHARGES	S 2024/2025		
Description	Pricing Code	Unit of Measure	\$ Fee	GST
PLANNING SUPPORT				
CERTIFICATE FEES				
Section 10.7(2) - EP&A Act 1979				
Fee	Legislative	per certificate	67.00	0%
Section 10.7(2) and (5) - EP&A Act 1979				
Fee	Legislative	per certificate	168.00	0%
Additional fee for 24 hr production				
available through Town Hall House only				
Fee	Full Cost	per certificate	156.00	0%
Copy of S10.7 Certificate				
Fee	Legislative	per certificate	22.00	0%
Certificate as to orders (former s121ZP EP&A Act 1979, s735A LGA Act 1993)				
Fee	Partial Cost	per certificate	170.00	0%
DEVELOPMENT APPLICATIONS & CONSTRUCTION CERTIFICATES REGISTERS Hardcopy/Printout				
Current Year - monthly issue	Full Cost	per issue	64.00	0%
Current Year - 26 fortnightly issues (annual subscription)	Full Cost	annual	458.00	0%
PLANNING AGREEMENTS				
VOLUNTARY PLANNING AGREEMENTS				
Administration Costs Reimbursement				
Reimbursement of costs associated with the preparation and execution of a Planning Agreement	Partial Cost	per agreement	910.00	0%
Reimbursement of costs associated with the preparation and execution of a Deed of Variation of a Planning Agreement	Partial Cost	per agreement	455.00	0%

SCHEDULE OF FEES &	& CHARGES 2024/2025			
Description	Pricing Code	Unit of Measure	\$ Fee	GST
STRATEGIC PLANNING				
HERITAGE FLOOR SPACE				
Registration of Heritage Floor Space				
(including final inspection) Fee	Partial Cost	per transaction	845.00	0%
l ee			043.00	070
Transaction (change of owner/sale)				
Fee	Full Cost	per transaction	515.00	0%
Heritage Floor Space Application				
Fee to be charged for the assessment of an application				
for the awarding of heritage floor space				
that is not accompanied by a development application.				
This fee is applicable to applications for				
the awarding of heritage floor space of greater than 500 square metres only				
	Dertial Cent	n an annlia stian	40 700 00	00/
Application Fee	Partial Cost	per application	12,700.00	0%
REQUEST TO PREPARE A PLANNING PROPOSAL				
Major Application				
Fee	Partial Cost	each	168,000.00	0%
Minor Application				
Minor Application Fee	Partial Cost	each	21,000.00	0%
		Cach	21,000.00	070
PLANNING CONTROLS				
Reports, Studies and Reviews				
Miscellaneous Reports, Studies and Reviews	Partial Cost	each	40.00	0%
Sydney LEP & DCP				
Sydney LEP and Sydney DCP 2012 documents are				
available for sale to ratepayers at a 50% discount				
Sydney LEP 2012	Partial Cost	each	245.00	0%
Sydney DCP 2012	Partial Cost		455.00	0%
Both Sydney LEP 2012 and Sydney DCP 2012	Partial Cost		650.00	0%
Sydney LEP 2012 (without maps)	Partial Cost		51.00	0%
Sydney DCP 2012 (without maps)	Partial Cost		260.00	0%
Sydney LEP 2012 or Sydney DCP 2012 - A3 Maps	Partial Cost	per map	195.00	0%
All Other LEPs (text), Draft LEPs, DCPs,				
Miscellaneous Planning Codes, Policies etc.				
Fee	Market	each	39.00	0%
PUBLICATIONS AND INFORMATION				
Certified Copy of Document Map or Plan (s10.8(2), EP&A Act 1979)	Legislative	each	66.50	0%
(a) = (a)	Legislative	Cuon	00.00	070
Individual Colour Zoning or Other Maps				
A3 size (on application)	Market	per map	26.00	0%
A1 size (on application)	Market	per map	51.50	0%
POLICY DOCUMENTS				
City of Sydney Development Contributions Plan 2015,				
Central Sydney Development Contributions Plan 2020, or				
Central Sydney Development Contributions Plan 2013.				
Fee	Partial Cost	each	36.00	0%
Other Contributions Plans				
Other Contributions Plans Fee	Partial Cost	each	36.00	0%
100		Caon	50.00	070

SCHEDULE OF FEES & CHARGES 2024/2025				
Description	Pricing Code	Unit of Measure	\$ Fee	GST
URBAN ANALYTICS	0000	measure		
ECONOMIC DEVELOPMENT				
Data Requests (Information from existing databases)				
Viewing	Zero	per page	-	0%
Photocopying - A4 copies	Market	per page	2.00	0%
City of Sydney Floor Space and Employment Census				
Summary (printout)	Partial Cost		71.00	0%
Summary (Discount rate for residents, pensioners and students)	Partial Cost	each	37.00	0%
Standard Reports	Partial Cost	each	31.00	0%
Standard Reports (Discount rate for residents, pensioners and students)	Partial Cost	each	15.50	0%
Customised Reports For each customised report over 1,000 records, a data preparation time charge, and a charge based on the number of records will apply. The charge based on the number of records is cumulative per organisation, per financial year.				
Preparation Time				
Customised Reports (per hour of preparation time)	Market	per hour	208.50	0%
Customised Reports (Discount rate for residents, pensioners and students)	Market	per hour	69.00	0%
Between 1,000 records and 1,999 records (5 Fields)				
Fee	Market	per record	6.50	0%
Between 2,001 records and 11,999 records (5 Fields)				
Fee plus	Market	per application	13,400.00	0%
Per record - over 2,000 records, up to 12,000 records More than 12,000 records (5 Fields)	Market	per record	2.65	0%
Fee plus	Market	per application	40,250.00	0%
Per record - over 12,000 records	Market	per record	0.50	0%
Data Mapping				
Data Mapping	Market	each	61.50	0%
City Business Workshops In the event of the City of Sydney organising a City Business workshop, the direct costs associated with this workshop may be charged to the organisation or workshop attendee				
Ticket Fee	Market	per person	0.00 - 100.00	10%

SCHEDULE OF FEES &	CHARGES	6 2024/ <u>2025</u>		
Description	Pricing Code	Unit of Measure	\$ Fee	GST
BUILDING				
BUILDING INFORMATION CERTIFICATES - EP&A ACT 1979				
Note: includes initial inspection				
s6.26 - Class I and X Buildings				
Fee		per dwelling	250.00	0%
Additional Inspection Fee (capped at 1 inspection fee)	Partial Cost	per application	90.00	0%
s6.26 - Other Classes				
Less than 200 m2 floor area		per application	250.00	0%
Additional Inspection Fee (capped at 1 inspection fee)	Partial Cost	per application	90.00	0%
Greater than 200 m2, and up to 2,000 m2 floor area				
Fee		per application	250.00	0%
Additional charge over 200 m2	Partial Cost	•	0.50	0%
Additional Inspection Fee (capped at 1 inspection fee) Greater than 2,000 m2 floor area	Partial Cost	per application	90.00	0%
Fee	Partial Cost	per application	1,165.00	0%
Additional charge over 2,000 m2	Partial Cost		0.07	0%
Additional Inspection Fee (capped at 1 inspection fee)	Market	per application	90.00	0%
Part of Building Only				
With external wall only involving more than 1 building inspection	Partial Cost	per application	250.00	0%
Additional Inspection Fee (capped at 1 inspection fee)	Partial Cost	per application	90.00	0%
Where a Building Information Certificate application involves Unauthorised Works				
(not exceeding application fee for a DA and CC) Note: The applicable Development Application fees and/or Construction Certificate fees are payable for unauthorised works (refer to the relevant fee within the Schedule of Fees and Charges).				
Construction Certificate Fee (refer to the Schedule of Fees and Charges, for Construction Certificate Applications)	Market	per application	Fee + GST	10%
Development Application Fee (refer to the Schedule of Fees and Charges, for Development Applications)	Legislative	per application	Fee	0%

SCHEDULE OF FEES &	& CHARGES 2024/2025			
Description	Pricing Code	Unit of Measure	\$ Fee	GST
BUILDING				
CONSTRUCTION CERTIFICATE OR COMPLYING				
DEVELOPMENT CERTIFICATE - under the EP&A Act 1979				
Class 1a & 1b Residential Buildings Cost of Work				
Up to \$5,000	Market	per application	676.00	10%
\$5,000 to \$10,000	Market	per application	800.00	10%
\$10,000 to \$100,000	Market	per application	1,074.00	10%
\$100,000 to \$250,000	Market	per application	1,896.00	10%
Exceeding \$250,000	marter	por approador	1,000.00	1070
Base Fee plus	Market	per application	1,896.00	10%
Additional fee for amounts greater than \$250,000	Market	per \$1k	3.86	10%
Class 2-9 Buildings and other Infrastructure Works, Signs and Subdivision Works (all class 10's) not related to Residential Dwellings Cost of Work				
Up to \$10,000	Market	per application	1,074.00	10%
\$10,001 - \$100,000				
Fee	Market	per application	1,074.00	10%
Additional charge over \$10,000	Market	per \$1k	9.13	10%
\$100,001 to \$500,000		р. <i>р</i> .	4 05 4 00	100/
	Market	per application	1,954.00	10%
Additional charge over \$100,000	Market	per \$1k	5.17	10%
\$500,001 to \$1,000,000				
Fee	Market	per application	4,097.00	10%
Additional charge over \$500,000	Market	per \$1k	3.84	10%
Exceeding \$1,000,000				
Fee	Market	per application	6,067.00	10%
Additional charge over \$1M	Market	per \$1k	2.69	10%
Class 2, 3 & 9c Buildings in which the Design & Building Practitioner Act applies for the assessment of building elements A building element includes: fire safety systems (including passive fire), waterproofing, building structure, building enclosure, and other building services, as required by the BCA.				
Assessment Fee - Building Element	Market	per element	508.00	10%
Construction Certificates with Performance Solution Assessment in excess of 3 Hours <i>Applications which require referral to Fire and Rescue NSW</i> <i>(FRNSW) will incur an administration fee and a FRNSW fee.</i>	N 1 4		05100	1001
Fee Administration Fee - Referral to FRNSW	Market Market	per hour per application	254.00 173.00	10% 10%
Administration Fee - Relefial to FRNSW Assessment of Unauthorised Works outside scope of development application and construction certificate Fee	Market	per hour	254.00	0%
	manior	F	201.00	0,0

SCHEDULE OF FEES & CHARGES 2024/2025				
Description	Pricing Code	Unit of Measure	\$ Fee	GST
BUILDING	0000	measure		
CONSTRUCTION CERTIFICATE OR COMPLYING DEVELOPMENT CERTIFICATE - under the EP&A Act 1979				
Class 10a & 10b Buildings (associated with				
Class 1 dwellings only)				
Cost of Work			007.00	100/
Up to \$10,000	Market	per application	687.00	10%
\$10,001 to \$100,000 Exceeding \$100,000	Market Market	per application per application	805.00 1,074.00	10% 10%
Exceeding \$100,000	Market	per application	1,074.00	1070
Construction Certificate or Complying Development Certificate - Sustainable Installations Applications exclusively for sustainable installations less than \$2 million (e.g. rainwater tanks, solar panels, greywater treatment systems)				
Fee (Council Fees Waived)	Zero	per application	-	0%
Consultancy Services BCA Reports Consultancy Fee -	Market	per hour	254.00	10%
review prior to DA Submission / Building Code of Australia (BCA) upgrade reports or where applications are required to be reviewed before determining an application for an occupation certificate				
Other Building Related Consultancies - includes where older applications are required to be reviewed or there are unforeseen additional consultancy contingency fees and charges outside Principal Certifier functions	Market	per inspection	392.00	10%
Partial Assessment Consultancy Fee	Partial Cost	per hour	254.00	10%
AMENDMENT TO CONSTRUCTION CERTIFICATE OR COMPLYING DEVELOPMENT CERTIFICATE - under the EP&A Act 1979 Where additional cost of amended works				
Up to \$10,000				
Fee	Market	per application	616.00	10%
\$10,001 to \$100,000				
Fee	Market	per application	616.00	10%
Additional charge over \$10,000	Market	per \$1k	9.12	10%
\$100,001 to \$500,000	Markat	non onalisation	4 450 00	400/
Fee	Market Market	per application	1,456.00	10%
Additional charge over \$100,000 \$500,001 to \$1,000,000	Market	per \$1k	5.18	10%
Fee	Market	per application	3,624.00	10%
Additional charge over \$500,000	Market	per \$1k	3.84	10%
Exceeding \$1,000,000	marrier		0.01	1070
Fee	Market	per application	5,600.00	10%
Additional charge over \$1,000,000	Market	per \$1k	2.69	10%
Where additional cost of amended works cannot be established				
Fee	Market	per application	616.00	10%
Additional fee where assessment is in excess of 2 hours	Market	per hour	254.00	10%

SCHEDULE OF FEES & CHARGES 2024/2025					
Description	Pricing Code	Unit of Measure	\$ Fee	GST	
BUILDING					
ADVERTISING/NOTIFICATION FEES FOR					
COMPLYING DEVELOPMENT APPLICATIONS					
Notification Fee (Clause 130AB - Complying Development & Fire Safety Regulation)					
Application that involves a new dwelling or an addition to an existing dwelling on land in a residential zone	Market	per application	318.00	10%	
FEES FOR COUNCIL ACTING AS PRINCIPAL CERTIFIER - EP&A ACT 1979					
Where Construction Certificate/					
Complying Development Certificate					
issued by Council					
Inspection fees					
, Residential Dwellings (Class 1a & 1b)	Market	per inspection	268.00	10%	
Mandatory Inspection prior to issuing of CC or CDC (Existing Buildings Class 1a & 1b)	Market	per inspection	268.00	10%	
Class 10 & 10b Buildings & Signs	Market	per inspection	268.00	10%	
Class 2-9 Buildings	Market	per inspection	397.00	10%	
Class 5 & 6 Inspections - Food Shops	Market	per inspection	397.00	10%	
Mandatory Inspection prior to issuing of CC or CDC (Existing Buildings Class 2-9)	Market	per inspection	397.00	10%	
Application for Occupation Certificate Based on cost of works Occupation Certificate					
Up to \$100,000	Market	per application	274.00	10%	
Between \$100,000 and \$500,000	Market	per application	784.00	10%	
Greater than \$500,000	Market	per application	1,557.00	10%	
Final Inspection Development Consent where no Construction Certificate or Complying Development Certificate has been issued, including change of use					
Assessment Fee - Review DA File	Market	per hour	254.00	0%	
Residential Dwellings (Class 1a & 1b)	Market	per inspection	268.00	10%	
Class 2-9 Buildings	Market	per inspection	397.00	10%	
Premium Inspection Fee					
Over and above the mandatory requirements	Market	per inspection	397.00	10%	
Inspection of Unauthorised Works outside scope of DA & CC (Classes 1 & 10)	Market	per inspection	268.00	10%	
Inspection of Unauthorised Works outside scope of DA & CC (Class 2-9)	Market	per inspection	397.00	10%	
Re-inspection due to work incomplete					
Fee	Market	per inspection	397.00	10%	
Multiple Unit Inspection Fee					
(in addition to critical stage inspections)			<u> </u>	400/	
6 items or more	Partial Cost		69.26	10%	
Less than 6 items	Partial Cost	per hr or part	397.00	10%	

SCHEDULE OF FEES &	CHARGE	S 2024/ <u>2025</u>		
Description	Pricing Code	Unit of Measure	\$ Fee	GST
BUILDING				
FEES FOR COUNCIL ACTING AS PRINCIPAL CERTIFIER -				
EP&A ACT 1979				
Appointment of Principal Certifier where Construction				
Certificate / Complying Development Certificate				
issued by Private Certifier				
Review of Construction Certificate Fee	Market	norhour	254.00	0%
Fee	Market	per hour	254.00	0%
Inspection Fees				
Residential Dwellings - Class 1a & 1b	Market	per inspection	365.00	10%
Residential Dwellings - Class 10 & 10b Buildings & Signs	Market	per inspection	365.00	10%
Class 2-9 Buildings	Market	per inspection	435.00	10%
REGISTRATION OF PRIVATELY CERTIFIED				
CONSTRUCTION / COMPLYING DEVELOPMENT /				
OCCUPATION / SUBDIVISION CERTIFICATES				
Registration Fee				
Fee	Legislative	per certificate	39.00	0%
ACTIVITIES REQUIRING APPROVAL OF COUNCIL -				
under section 68 of the LGA Act 1993				
S68D (1-6) Community Land or Temporary Structures				
erected on land under the control of Council				
Assessment Fee	Market	per approval	409.00	0%
Additional fee where assessment is in excess of 2 hours	Market	per hour	254.00	0%
Inspection Fee (minimal structures 1-3)	Market	per inspection	386.00	0%
Inspection Fee (moderate structures 4-6)	Market	per inspection	768.00	0%
Inspection Fee (multiple structures greater than 6)	Market	per inspection	1,149.00	0%
S68E (1-2) Public Roads - items placed on, in				
or above a public road				
Assessment Fee	Market	per application	408.00	0%
Additional fee where assessment is in excess of 2 hours	Market	per hour	254.00	0%
Inspection Fee	Market	per inspection	386.00	0%
S68F(5) - Install or Operate Amusement Devices				
Commercial Organisations				
Application Fee, up to maximum fee	Market	per amusement device	358.00	0%
Maximum fee	Market	per application	1,218.00	0%
Inspection Fee	Market	per inspection	386.00	0%
Non-Profit Organisations				
Application Fee, up to maximum fee	Market	per amusement device	187.00	0%
Maximum fee	Market	per application	425.00	0%
Inspection Fee	Market	per inspection	205.00	0%

SCHEDULE OF FEES & CHARGES 2024/2025				
Description	Pricing Code	Unit of Measure	\$ Fee	GST
BUILDING	Coue	wiedsure		
ACTIVITIES REQUIRING APPROVAL OF COUNCIL -				
S68 LGA 1993				
S68C(6) - Approval for Installation of				
On Site Sewer Management Systems				
Infrastructure Cost				
Not exceeding \$10,000	Market	per application	348.00	0%
\$10,000 to \$100,000	Market	per application	480.00	0%
\$100,000 to \$500,000	Market	per application	900.00	0%
\$500,000 to \$1,000,000	Market	per application	2,150.00	0%
Exceeding \$1,000,000	Market	per application	3,400.00	0%
S68C(6) - Approval to Operate				
On Site Sewer Management Systems				
Additional Cost of Work	•• • •			
Not Exceeding \$10,000	Market	per application	278.00	0%
\$10,000 to \$100,000	Market	per application	345.00	0%
\$100,000 to \$500,000	Market	per application	760.00	0%
\$500,000 to \$1,000,000	Market	per application	1,925.00	0%
Exceeding \$1,000,000	Market	per application	3,240.00	0%
S68C(6) - On Site Sewer Management Systems - Amended Applications				
Infrastructure Cost less than \$100,000 (Minor Amendment)	Market	per application	137.00	0%
Infrastructure Cost less than \$100,000 (Major Amendment)	Market	per application	345.00	0%
Infrastructure Cost between \$100,000 and \$500,000 (Minor Amendment)	Market	per application	204.00	0%
Infrastructure Cost between \$100,000 and \$500,000 (Major Amendment)	Market	per application	415.00	0%
Infrastructure Cost between \$500,000 and \$1,000,000 (Minor Amendment)	Market	per application	345.00	0%
Infrastructure Cost between \$500,000 and \$1,000,000 (Major Amendment)	Market	per application	480.00	0%
Infrastructure Cost greater than \$1,000,000	Market	per application	480.00	0%
(Minor Amendment)	Maulcat	nor continution	620.00	00/
Infrastructure Cost greater than \$1,000,000 (Major Amendment)	Market	per application	630.00	0%
Inspection Fee (fee for service)	Market	per hour	120.00	0%
AMENDMENTS TO APPROVALS				
ISSUED UNDER S68 LGA 1993				
Assessment Fee	Market	per assessment	408.00	0%
Additional fee where assessment is in excess of 2 hours	Market	per hour	254.00	0%

SCHEDULE OF FEES & CHARGES 2024/2025				
Description	Pricing	Unit of	\$ Fee	GST
BUILDING	Code	Measure		
COMPLIANCE COSTS - MONITORING OF ORDER				
AND COMPLIANCE				
Compliance Costs associated with the monitoring				
and/or compliance of an POEO Act Order				
Compliance Cost Notices - S104 Protection of the Environment Operations Act 1997	Legislative	per officer	Fee	0%
Monitoring of clean up notice and/or prevention/prohibition notice	Legislative	per officer	Fee	0%
Additional Fees Incurred (cost to the City)	Market	per investigation	Fee	0%
Compliance Costs associated with the monitoring and/or compliance of an EP&A Act Order				
Compliance Cost Notices - Sch 5 item EP&A Act 1979	Legislative	per notice	Fee	10%
Cost Compliance Inspection Fee		per inspection	64.00	10%
Cost Compliance Referral fee	Partial Cost	per referral	190.00	10%
Cost Compliance (Notice of Intention) fee	Partial Cost	per notice	127.00	10%
Cost Compliance (Order) fee	Partial Cost	per order	64.00	10%
OTHER CERTIFICATES Swimming Pool Barrier Certificates				
Application for Exemption from barrier (s22 Swimming Pools Act)	Legislative	per certificate	250.00	0%
Swimming Pool Barrier (Initial Inspection)	Legislative	per inspection	150.00	10%
Swimming Pool Barrier (Follow up Inspection)	Legislative	per inspection	100.00	10%
RECORD SEARCH AND INFORMATION REQUESTS Building Information Certificate	Destin Orac		44.00	00/
Copy of existing certificate	Partial Cost	per document	14.00	0%
Flood Planning Provision of Flood Study Numerical Model	Market	per application	236.00	10%

SCHEDULE OF FEES &	CHARGES	S 2024/20 <u>25</u>		
Description	Pricing Code	Unit of Measure	\$ Fee	GST
REGULATORY				
INSPECTION FEES				
Note: Minimum inspection time of half an hour. Additional time is charged on a pro-rata basis				
Hairdressing Shops/Beauty Salons/Skin Penetration Inspection Fee (applies to routine beauty/skin penetration premises, justified beauty/skin penetration complaints). Also includes re-inspection of initial inspection where the result is non-compliant or takes > 10 minutes, and subsequent Improvement notice re-inspections	Partial Cost	per inspection	200.00	0%
after initial re-inspection				
Sex Industry Premises				
Fee	Partial Cost	per inspection	200.00	0%
Places of Shared Accommodation				
Fee	Partial Cost	per inspection	200.00	0%
Places of Shared Accommodation - operated by registered charities Fee	Zero	per inspection	-	0%
		F - · · · · F - · · · · ·		
Boarding House Act Inspection				
Fee	Partial Cost	per inspection	350.00	0%
Food Premises				
Inspection Fee (applies to routine food premises inspections, justified food premises complaints, high risk temporary and mobile food vending vehicles, with high or moderate inspection result)	Partial Cost	per inspection	240.00	0%
Reinspection Fee (fixed, mobile and temporary premises) - where inspection takes <10 minutes and is compliant. Includes reinspection of initial inspection, subsequent Improvement Notice reinspections after initial reinspection, prohibition order	Zero	per inspection	-	0%
Reinspection Fee (fixed, mobile and temporary premises) - which result in non-compliance, or inspection takes > 10 minutes. Includes reinspection of initial inspection, subsequent Improvement Notice reinspections	Partial Cost	per inspection	200.00	0%

after initial reinspection, prohibition order

SCHEDULE OF FEES &	CHARGES	S 2024/ <u>2025</u>		
Description	Pricing Code	Unit of Measure	\$ Fee	GST
REGULATORY				
INSPECTION FEES				
Temporary Food Administration Fee				
(fee based on one initial inspection of each registered				
temporary food premises within any financial year)				
Standard Administration Fee				
Note: this fee is based on one initial inspection of each registered temporary food premises within any financial year.				
Temporary Food Premise - High Risk	Partial Cost	ner stall	243.00	0%
Temporary Food Premise - Low Risk	Partial Cost		175.00	0%
Charitable/Not for Profit	Zero	per stall	-	0%
Administration Fee -				
Late Submission of Temporary Food Application				
Note: temporary food applications are required				
10 working days before the event.				
If the application is not received in time, this fee will apply. Fee - up to 3 temporary food event stalls	Partial Cost	per application	265.00	0%
Fee - more than 3 but not more than 7 temporary		per application	707.00	0%
food event stalls				
Fee - more than 7 but not more than 20 temporary food event stalls	Partial Cost	per application	1,769.00	0%
Fee - more than 20 temporary food event stalls	Partial Cost	per application	2,000.00	0%
Sampling of Food Premises for Bacteriological Analysis				
Fee	Partial Cost	per sample	120.00	0%
Swimming/Spa Pools inspection				
(inspection includes chemical test of water)	Dartial Cast	nor holf hour	140.00	0%
Fee	Partial Cost	per half hour	140.00	0%
Sampling of Pool Water for Bacteriological Analysis				
Fee	Partial Cost	per sample	120.00	0%
Food Administration Fee				
Fee includes one inspection				
Up to and including 5 food handlers	Legislative	per premises	390.00	0%
Up to and including 5 food handlers	Legislative	per premises	263.00	0%
(5 star Scores on Doors business) Up to and including 5 food handlers (low risk handlers)	Logialativa	nor promisoo	92.00	0%
Op to and including 5 lood handlers (low fisk handlers)	Legislative	per premises	92.00	070
More than 5 but not more than 50 food handlers	Legislative	per premises	800.00	0%
More than 5 but not more than 50 food handlers (5 star Scores on Doors business)	Legislative	per premises	498.00	0%
More than 50 food handlers	Legislative	per premises	2,188.00	0%
More than 50 food handlers (5 star Scores on Doors business)	Legislative	per premises	1,497.00	0%
Charitable/Not for Profit	Zero	per premises	-	0%

SCHEDULE OF FEES	& CHARGES	6 2024/20 <u>25</u>		
Description	Pricing Code	Unit of Measure	\$ Fee	GST
REGULATORY				
INSPECTION FEES				
Environmental Auditing/Inspection Fee (includes audit inspections of underground petroleum				
storage tanks)				
Fee	Full Cost	per inspection	243.00	0%
Water Cooling, Evaporative Cooling and Warm Water Systems				
Cooling Water System Sampling Fee	Partial Cost	per sample	120.00	0%
Inspection fee - cooling water system	Partial Cost	per inspection, per cooling water system	300.00	0%
Audit Certificate Submission fee	Full Cost	per certificate	112.00	0%
Risk Management Plan Certificates Submission Fee	Full Cost	per certificate	112.00	0%
HEALTH APPROVALS Mobile Food Vending Approval Fees				
Food Truck Application Fee	Full Cost	per application,	600.00	0%
		per annum	100.00	
Food Van Application Fee	Full Cost	per application, per annum	400.00	0%
Temporary Health Inspection (includes hair/beauty, skin penetration premises) Short Term Event	E. II. Octob	u en ete ll	400 50	00/
Commercial Community	Full Cost Zero	per stall per stall	103.50	0% 0%
Charitable/Not for Profit	Zero	per stall	-	0%
Administration Fee - Late Submission of Skin Penetration Applications Note: applications are required 10 working days before the event. If the application is not received in time, an administration fee will apply, based on the number of stalls per event application				
Administration Fee	Partial Cost	per stall, per event application	90.00	0%
PUBLIC HEALTH ACT NOTIFICATIONS Skin Penetration Premises Fixed premises, Mobile premises and Temporary skin penetration stalls are required to submit a notification, and this fee is applicable. However, this fee is not applicable to notifications received for mobile skin premises, if the occupier of the premises does not reside in the City of Sydney local government area.				
Fee	Legislative	per notification	105.00	0%
Water Cooling, Evaporative Cooling and Warm Water Systems Fee	Legislative	per notification	120.00	0%
Public Swimming Pools and Spa Pools				
Fee	Legislative	per notification	105.00	0%

SCHEDULE OF FEES & CHARGES 2024/2025				
Description	Pricing Code	Unit of Measure	\$ Fee	GST
REGULATORY				
HEALTH ENFORCEMENT Notices or Orders				
Administrative Fee - Part 4 Protection of the Environment	Legislative	per notice	803.00	0%
Operations Act 1997	Logiolativo	permease	000.00	0,0
Issue Improvement Notices (Food Act) - includes initial re-inspection	Legislative	per notice	330.00	0%
Issue Improvement Notices and Prohibition Orders - Regulated Systems	Legislative	per notice	635.00	0%
Issue Improvement Notices and Prohibition Orders - Swimming Pools, Spa's and Skin Penetration	Legislative	per notice	295.00	0%
Re-Inspection Fee subject to Prohibition Order (minimum charge: half hour; maximum charge: 2 hours)	Legislative	per hour	255.00	0%
SUPPLY OF INFORMATION Notices or Orders				
Viewing	Zero	per page	-	0%
Photocopying - A4 size	Full Cost	per page	2.00	0%
Inspection History Data - Current Proprietors Only In relation to Food Premises, Hairdressing Shops, Beauty Salons, Places of Shared Accommodation, and Premises used for Skin Penetration procedures Viewing	Zero	per page	<u>-</u>	0%
Photocopying - A4 size	Full Cost	per page	2.00	0%
Food Hygiene Education Course <i>No charge for this course - not accredited trainers</i> Fee	Zero	per person	-	10%
Fire Safety and Egress Notices				
Viewing	Zero	per page	-	0%
Photocopying - A4 copies	Full Cost	per page	2.00	0%
Enquiry re Fire Safety of Property Requiring Inspection Fee	Partial Cost	per application	548.00	10%
ESSENTIAL SERVICES				
Annual Fire Safety Statement Annual Fire Safety Statement review and inspection	Partial Cost	per statement	480.00	10%
Annual Fire Safety Statement administration fee		per statement	88.00	0%
Reissue of a Fire Safety Schedule -		per application	427.00	0%
correction of errors or omissions				
Replacement of a Fire Safety Schedule	Partial Cost	per application	52.00	0%
BUSKING APPROVALS Permit Fees				
Annual permit (expiry: 12 months from date applied for)	Market	per permit	49.00	0%
Quarterly permit (3 monthly)	Market	per permit	14.00	0%
Special busking permit safety review	Market	per permit	108.00	0%
Cost of Release			-	00/
As per contract	Full Cost	per animal	Fee	0%
REPLACEMENT PERMITS				
Replacement permit - 12 month permit	Market Market	per permit	7.00	0%
Replacement permit - 3 month permit	Market	per permit	7.00	0%

SCHEDULE OF FEES &	CHARGE	S 2024/202 <u>5</u>		
Description	Pricing Code	Unit of Measure	\$ Fee	GST
REGULATORY				
TREE INSPECTIONS				
Application for tree removal, inspection/approval				
Fee	Partial Cost	per approval	95.00	0%
PREMISES NUMBERS				
Application fee for premises numbers				
other than those assigned				
CBD	Full Cost	per permit	248.00	0%
Non-CBD	Full Cost	per permit	176.00	0%
STREET TREE PLANTING FOR DEVELOPMENT				
400 litre trees (supply, plant and				
establishment maintenance)	Maulcat	h	2 500 00	00/
Fee	Market	each	3,500.00	0%
200 litre trees (supply, plant and establishment maintenance)				
Fee	Market	each	2,200.00	0%
100 litre trees (supply, plant and	marrier	odon	2,200.00	0,0
establishment maintenance)				
Fee	Market	each	1,800.00	0%
UNATTENDED PROPERTY IN PUBLIC SPACES				
Class 1 unattended items				
Personal items				
Transportation, Storage and Serving of Notice	Partial Cost	per item	115.00	0%
Class 2 unattended items				
Shared device				
Transportation, Storage and Serving of Notice	Partial Cost	per item	230.00	0%
Class 3 unattended items				
Motor Vehicles				
Transportation and Serving of Notice	Partial Cost	•	390.00	0%
Storage fee	Partial Cost	per day	22.00	0%
IMPOUNDED ANIMALS				
Cost of Release				
As per contract	Full Cost	per animal	Fee	0%

SCHEDULE OF FEES &	& CHARGES 2024/2025			
Description	Pricing Code	Unit of Measure	\$ Fee	GST
REGULATORY				
COMPANION ANIMALS				
Animal Registrations (Companion Animals Act 1998)				
Applies to all dogs and cats born, bought or sold from 1 July 1999				
Initial Registration				
Registration fees are due at 12 weeks of age. A late fee is applicable if the registration fee is not paid within 28 days of the registration requirement.				
Registration Fee - Dog	Legislative	per animal	78.00	0%
Registration Fee - Cat	Legislative	per animal	68.00	0%
Entire Animal (not desexed)				
An additional fee (for dogs) or permit payment (for cats) is due if the animal is not desexed by the applicable age.				
Additional Registration Fee - Dog - not desexed - additional fee applicable at six months of age	Legislative	per animal	184.00	0%
For cats not desexed, and over 4 months of age, an annual permit fee applies in addition to the initial registration fee - please refer to Annual Animal Permit fees outlined below.				
Entire Animal - not desexed on veterinary recommendation A letter recommending exemption from desexing				
prior to registration is required from a veterinarian.				
Registration Fee - Dog - not desexed (per recommendation)	Legislative	per animal	78.00	0%
Registration Fee - Cat - not desexed (per recommendation)	Legislative	per animal	68.00	0%
Desexed Animal				
Registration Fee - Desexed Dog	Legislative	per animal	78.00	0%
Registration Fee - Desexed Cat	Legislative	per animal	68.00	0%
Reduced Fees for desexed animals purchased from an eligible pound or shelter:				
Registration Fee - Dog	Legislative	per animal	0.00	0%
Registration Fee - Cat	Legislative	per animal	0.00	0%
Reduced Fees for Recognised Breeders:				
Registration Fee - Dog	Legislative	per animal	78.00	0%
Registration Fee - Cat	Legislative	per animal	68.00	0%
Reduced Fees for Working Dogs:				
Registration Fee - Working Dog	Legislative	per animal	0.00	0%
Reduced Fees for Service Dogs				
Registration Fee - Dog in the Service of the State	Legislative	per animal	0.00	0%
Reduced Fees for Assistance Animals				
Registration Fee - Assistance Animal	Legislative	per animal	0.00	0%
Reduced Fees for Eligible Pensioners:				
Reduced fees are available for eligible pensioners where an animal is either desexed, or a letter recommending exemption from desexing prior to registration is provided by a veterinarian				
Resident Pensioners				
Desexed Animal - First Animal	Zero	per animal	0.00	0%
Desexed Animal - Additional		per animal	10.00	0%
Non-Resident Pensioners				
Desexed Animal - Legislated Registration Fee applies	Legislative	per animal	34.00	0%

SCHEDULE OF FEES & CHARGES 2024/2025				
Description	Pricing Code	Unit of Measure	\$ Fee	GST
REGULATORY				
COMPANION ANIMALS				
Animal Registrations (Companion Animals Act 1998)				
Late Fees				
Where registration or additional fee is not paid within 28 days of the registration requirement	Legislative	per animal	22.00	0%
Annual Animal Permits				
Cats				
Exemptions apply for all cats registered by 21 July 2020. From 22 July 2020, exemptions only apply for cats kept for breeding purposes by members of recognised breeding bodies,				
and cats which cannot be desexed for medical reasons.				
Annual Permit Fee - Cat not desexed by 4 months of age	Legislative	per animal	96.00	0%
Dogs				
Annual Permit Fee - Dog of restricted breed	Legislative	per animal	230.00	0%
Annual Permit Fee - Dog declared dangerous	Legislative	per animal	230.00	0%
Late Fees				
Where permit fee is not paid within legislated 28 days	Legislative	per animal	22.00	0%
Desexing Fees				
Available to Eligible Pensioners,				
and Health Care Card Holders Subsidised Cat Desexing (male/female)	Partial Cost	ner cat	57.00	10%
Subsidised Dog Desexing (male)	Partial Cost	-	147.00	10%
Subsidised Dog Desexing (hidle)	Partial Cost		202.00	10%
Certificates of Compliance				
Certificate of Compliance - Enclosures	Legislative	per certificate	150.00	0%
		F		• • •
Reviews Review of Menacing/Dangerous Dog Declaration	Partial Cost	per declaration	350.00	0%
Neview of Merideling/Dangerous Dog Declaration			330.00	070
CAT TRAP HIRE				
Security Deposit				
Fee	Security Deposit	per hire	100.00	0%
Trap Hire Fees				
Pensioner	Zero	per hire	0.00	10%
Resident			45.00	400/
1 to 7 days	Market Market	per hire	15.00	10%
8 or more days	Market	per day	8.00	10%

SCHEDULE OF FEES & CHARGES 2024/2025				
Description	Pricing Code	Unit of Measure	\$ Fee	GST
CONSTRUCTION REGULATION				
HOISTING Application, Amendment and Approval to extend an approval for hoisting over roads using site-based devices Application Fee	Full Cost	per application	408.00	0%
			400.00	070
HOARDINGS AND HOISTING				
Application, Amendment and Approval to extend an approval for the erection of a hoarding on the public way				
Type A Hoarding Application	Full Cost	per application	408.00	0%
Type B Hoarding Application	Full Cost	per application	801.00	0%
Amendment and extension of an approval	Full Cost	per application	408.00	0%
Refunding of a fee prior to the expiry of an approval	Full Cost	per application	408.00	0%
Inspection Fee (including pre-approval or site establishment inspection fee, inspection of graphics)	Market	per inspection	386.00	0%
Neighbour notification for hoardings over laneways or referral to another authority (TransDev, Light Rail)	Full Cost	per application	268.00	0%
"A" Type Hoardings				
Without Traffic Barrier	Full Cost	lineal mt/week	8.93	0%
Outside City Centre City Centre	Full Cost	lineal mt/week	12.03	0%
With Traffic Barrier Along the Kerb line	Full Cost	lineal mt/week	10.47	0%
Outside City Centre City Centre	Full Cost	lineal mt/week	14.93	0%
"B" Type Hoardings (including Cantilevered Hoardings)				
Without Sheds				
Outside City Centre	Full Cost Full Cost	lineal mt/week lineal mt/week	12.03 16.91	0% 0%
City Centre	Full Cost	inear mi/week	10.91	0%
With Single Storey Site Sheds or Storage of Materials on Decks - Single row sheds	;			
Outside City Centre	Full Cost	lineal mt/week	17.64	0%
City Centre	Full Cost	lineal mt/week	32.36	0%
With Single Storey Site Sheds or Storage of Materials on Decks - Double row sheds	i			
Outside City Centre	Full Cost	lineal mt/week	35.27	0%
City Centre	Full Cost	lineal mt/week	64.75	0%
With Double Storey Site Sheds - Single row sheds				
Outside City Centre	Full Cost	lineal mt/week	34.26	0%
City Centre	Full Cost	lineal mt/week	48.22	0%
With Double Storey Site Sheds - Double row sheds				
Outside City Centre	Full Cost	lineal mt/week	68.62	0%
City Centre	Full Cost	lineal mt/week	97.00	0%

SCHEDULE OF FEES &	CHARGE	S 2024/20 <u>25</u>		
Description	Pricing Code	Unit of Measure	\$ Fee	GST
CONSTRUCTION REGULATION				
HOARDINGS AND HOISTING				
Hoarding Occupation Fee -				
forming a work/storage compound area - refer to the map in the City's				
Hoarding and Scaffolding Guidelines				
Zone 1 - City Centre	Market	per m2/week	16.00	0%
Zone 2 - All other areas (non-City Centre)	Market	per m2/week	8.00	0%
Performance Bond for Hoarding on Footway Minimum \$10,000 / Maximum \$100,000				
"A" Type Hoardings				
Non-granite paving	Zero	per sq mt of	_	0%
		coverage		• • •
Granite paving - minor works only	Zero	per sq mt of	-	0%
(subject to the installation of protective coverings complying with the City's Hoarding & Scaffolding Guidelines)		coverage		
Granite paving (without protective coverings)	Security Deposit	per sq mt of coverage	746.00	0%
"B" Type Hoardings				
Non-granite paving	Security Deposit	per lineal mt	1,487.00	0%
Granite paving	Security	per sq mt of	746.00	0%
	Deposit	coverage		
Compounds				
Non-granite paving	Security Deposit	per lineal mt	1,487.00	0%
Granite paving	Security	per sq mt of	746.00	0%
	Deposit	coverage		
BARRICADES				
Placement on Footway				
Fee	Market	per week or part thereof	107.00	0%
Emergency Barricades and Lights				
Initial attendance (call-out)	Full Cost	each	372.00	0%
Time charge on site	Full Cost	per hour	73.72	0%
-				

SCHEDULE OF FEES & CHARGES 2024/2025					
Description	Pricing Code	Unit of Measure	\$ Fee	GST	
CONSTRUCTION REGULATION					
CRANE OPERATIONS					
Approval to stand and operate a mobile crane, cherry-picker, concrete boom pump, travel tower, boom lift, scissor lift etc					
Usage Fee	Market	per day or part thereof	212.00	0%	
Usage Fee for the City's Contractors	Market	per year or part thereof	212.00	0%	
Fee to amend application	Market	per day or part thereof	212.00	0%	
Hoisting activity over roadway from site installed devices, cranes, personnel hoist, materials hoist, swinging stage, master climber etc					
Fee	Market	per application	408.00	0%	
Crane and Other Road Operations - Involving Temporary Partial Road Closure					
Major road lane closure - per lane	Market	per day or part thereof	1,374.00	0%	
Minor road lane closure - per lane	Market	per day or part thereof	676.00	0%	
Minor road lane closure - single residential dwelling only	Market	, per day or part thereof	236.00	0%	
TEMPORARY FOOTPATH CROSSINGS					
Standard Footway Crossing or Standard Conduit Ramp (in accordance with the City's specification and					
constructed to the City's satisfaction) Fee	Market	per week or	107.00	0%	
	INIAI KEL	part thereof	107.00	070	
Standard Footway Crossing or Standard Conduit Ramp -					
for purpose of cleaning grease traps					
(in accordance with the City's specification and constructed to the City's satisfaction)					
Per week or part thereof	Partial Cost	per approval	97.00	0%	
Per month or part thereof		per approval	171.00	0%	
Per year or part thereof		per approval	649.00	0%	
TEMPORARY WORKS					
Hoarding Occupation Fee - forming a work/storage compound area - refer to the map in the City's Hoarding and Scaffolding Guidelines					
Zone 1 - City Centre	Market	per m2/week	16.00	0%	
Zone 2 - All other areas (non-City Centre)	Market	per m2/week	8.00	0%	
Mobile scaffolds, concrete line pumps, ladders,					
abseil/rope access etc			407.00	00/	
Fee	Market	per week or part thereof	107.00	0%	
Fee to amend application	Market	per week or part thereof	107.00	0%	
Loading/Unloading - single residential properties only	Market	per week or part thereof	317.00	0%	

SCHEDULE OF FEES & CHARGES 2024/2025					
Description	Pricing Code	Unit of Measure	\$ Fee	GST	
CONSTRUCTION REGULATION					
OTHER PERFORMANCE BONDS					
Trees impacted by development					
(as required under a development or building application, or as advised by the City Greening and Leisure unit)					
Security Deposit	Security	per tree	2000.00 -	0%	
	Deposit	F	20000.00		
WASTE CONTAINERS ON THE PUBLIC WAY -					
section 68 of the LGA Act 1993					
Applies to single residential dwellings					
Confiscation/Storage/Release Fee					
Small licenced bins 2.5m x 1.5m x 1m	Market	per container	1,084.00	0%	
All other sizes exceeding above dimensions:	Market	per container	1,627.00	0%	
WORKS ZONES					
See Ticket Parking Section for					
Parking Meter Space Removal Fees Deposit					
Project valued up to \$100,000	Security	per site	14,700.00	0%	
	Deposit	per site	14,700.00	070	
Project valued over \$100,000	Security	per site	30,500.00	0%	
	Deposit				
Fees					
Application Fee (non refundable)	Full Cost	per application	1,930.00	0%	
Invoice Amendment Fee (non refundable)	Full Cost	per invoice amendment	220.00	0%	
Consultant Advice					
Fee (recovery of the City's costs plus 10% administration fee)	Full Cost	per occasion	Fee	0%	
Core Area Works Zones					
All streets within area bounded by Alfred Street,					
Macquarie Street then Elizabeth Street to Eddy Avenue,					
Broadway and Wattle Street, plus Kings Cross.	Maulaat	Den line et metre	454.00	00/	
Up to 12 hours per day, for the first 12 months	Market	Per lineal mtr per week	151.00	0%	
Up to 12 hours per day, after 12 months	Market	Per lineal mtr	195.00	0%	
		per week			
Over 12 hours per day, for the first 12 months	Market	Per lineal mtr per week	195.00	0%	
Over 12 hours per day, after 12 months	Market	Per lineal mtr	224.00	0%	
Note - Any fee increase approved by Council shall apply to existing and new Works Zones.		per week			
Standard Works Zones					
(outside Core Area)					
Up to 12 hours per day, for the first 12 months	Market	Per lineal mtr per week	97.00	0%	
Up to 12 hours per day, after 12 months	Market	Per lineal mtr	128.00	0%	
Over 12 hours per day, for the first 12 months	Market	per week Per lineal mtr	118.00	0%	
		per week			
Over 12 hours per day, after 12 months	Market	Per lineal mtr per week	156.00	0%	
Over 12 hours per day, after 12 months	Market		156.00	0%	

SCHEDULE OF FEES &	CHARGE	S 2024/2025		
Description	Pricing	Unit of	\$ Fee	GST
	Code	Measure		
PROPERTIES, ROADS AND FOOTWAYS				
ACCESS to CITY OWNED CONDUITS, METER CABINETS OR				
STRUCTURES UNDER A FACILITIES ACCESS AGREEMENT				
Installation of a cable in existing City owned conduit (rate applies for each cable installed)	Market	per metre, per annum	6.20	0%
Installation of supply authority meters in City owned meter cabinet	Market	per meter cabinet, per annum	335.00	0%
Other structures	Market	per annum	Fee	0%
FOOTWAY AND ROADWAY USAGE APPROVALS				
(including outdoor eateries)				
Rental fee for use of footway and roadway areas				
Zone 1 - Circular Quay; City Centre	Zero	per m2/annum	-	0%
Zone 1A - Darlinghurst; Woolloomooloo; South Sydney (East)	Zero	per m2/annum	-	0%
Zone 2 - Pyrmont; Ultimo; Chippendale; King Street Newtown; Glebe Point Road	Zero	per m2/annum	-	0%
Zone 3 - South Sydney (South)	Zero	per m2/annum	-	0%
Zone 4 - Glebe; Forest Lodge	Zero	per m2/annum	-	0%
Zone 5 - Regent Street and Redfern Street Redfern	Zero	per m2/annum	-	0%
Zone 6 - Darlinghurst Road and William Street	Zero	per m2/annum	-	0%
Zone 6A - Oxford Street	Zero	per m2/annum	-	0%
Zone 7 - Various CBD Laneways	Zero	per m2/annum	-	0%
Administration Fee				
Administration Fee	Zero	per application	-	0%
Security Deposit				
\$500 or 3 months Licence Fee, whichever is the greater (waived for 2024/25)	Security Deposit	per licence	-	0%
Extension of an existing approved Footway and Roadway Usage Area, for a trial period. The extension must be granted by a Resolution of Council, and may be for a trial period of up to 12 months. Fee includes assessment, notification, and administration fees; and footway and roadway usage rental (for extended area only)	Zero	per application	-	0%
FOOTWAY AND ROADWAY USAGE FOR OUTDOOR DINING - OTHER FEES Footway and Roadway Usage Area - Infrastructure Outdoor Dining Roadway Usage - Concrete Barrier Hire and Maintenance	-	as specified in approval	Fee + GST	10%

SCHEDULE OF FEES & CHARGES 2024/2025					
Description	Pricing Code	Unit of Measure	\$ Fee	GST	
PROPERTIES, ROADS AND FOOTWAYS					
LICENCE FOR AIRSPACE ABOVE FOOTPATHS -					
(Verandahs and Balconies)					
Commercial - main streets Set by negotiation based on specifics of application					
Fee	Market	per m2/week	Fee + GST	10%	
	Martot		100 - 001	1070	
Commercial - other streets					
Set by negotiation based on specifics of application					
Fee	Market	per m2/week	Fee + GST	10%	
ROAD CLOSURE AND SALE					
Application Fee					
Fee	Market	per application	9,420.00	0%	
Additional Fee					
Application fee may vary based on costs incurred by the City to process application					
Recoverable Fees (advertising, valuation etc)	Market	per application	Fee	0%	
ROAD LEASING AND STRATUM LEASING FEES -					
under sections 153,149 and 138 of the Roads Act 1993					
Road Leasing Fees			F . 00T	4.00/	
Rental Charge Application Fee	Market	per annum per application	Fee + GST 5,390.00	10% 10%	
Application ree	Failiai Cust	per application	5,590.00	10 /0	
Stratum Leasing Fees for Airspace above or					
Tunnel below Roads					
Rental Charge	Market	per annum	Fee + GST	10%	
Recoverable Fees (advertising, valuation, etc)	Market	per application	Fee + GST	10%	
Consent under S.138 Roads Act					
Applicable to all S.138 consents,					
with the exception of Public Art					
Rental Charge	Market	per annum	Fee + GST	10%	
Recoverable Fees (advertising, valuation, etc)	Market	per application	Fee + GST	10%	
Renewals					
Application Fee	Partial Cost	per application	3,460.00	10%	
Assignment & Sub-lease	Deutial Cent	non on aligation	800.00	400/	
Application Fee	Partial Cost	per application	800.00	10%	
STREET VENDING CONSENT -					
under section 139 of the Roads Act 1993					
Administration					
Fee	Partial Cost	per application	1,200.00	0%	
Rental Charge					
Fee	Market	per annum	Fee	0%	
Recoverable Fees (advertising, valuation etc)			_		
Fee	Market	per application	Fee	0%	

SCHEDULE OF FEES &	CHARGES	S 202 <u>4/2025</u>		
Description	Pricing Code	Unit of Measure	\$ Fee	GST
PROPERTIES, ROADS AND FOOTWAYS				
LICENCE FEE FOR INSTALLATION of SERVICE PIPELINES,				
CONDUITS AND CABLES UNDER STRATA LICENCE OR				
EASEMENT				
Stormwater pipelines	•••		10.00	00/
Fee	Market	per metre,	12.00	0%
		per annum		
Pipelines - Other than stormwater (up to 20 metres)				
Up to 0.1m in diameter and up to 20m in length	Market	per annum	250.00	0%
Between 0.1m and 0.2m in diameter and up to 20m in length	Market	per annum	500.00	0%
Over 0.2m in diameter and up to 20m in length	Market	per annum	750.00	0%
Additional pipelines within same excavation	Market	per metre,	6.20	0%
		per annum		
Cables & Conduits (up to 20 metres)				
Fee	Market	per annum	375.00	0%
	Market		070.00	070
Pipelines, Cables and Conduits (greater than 20 metres)				
Underground	Market	per metre,	1.25	0%
		per annum		
Above ground	Market	per metre,	2.50	0%
		per annum		
Other Structures laid, erected, suspended, constructed				
or placed on, under or over a public place				
(Section 611 LGA Act 1993)				
Assessed on a commercial basis	Market	per annum	Fee	0%
FILLER BOX / FILLER LINES				
Annual Licence Fee				
Existing Installations Only	Market	per licence	185.00	0%
Inspection Fee				
(Chargeable only in the case of an application				
for permission to install a new petrol fill box				
or relocation of a petrol fill box)				
Fee	Market	each	75.00	0%
OWNERS CONSENT FOR DEVELOPMENT APPLICATION (DA	<u>)</u>			
- ON COUNCIL OWNED LAND				
Application Fee for Owners Consent to Minor DA's				
(i.e. Shop Fit-out)				
Fee	Partial Cost	per application	280.00	0%
Application Fee for Owners Consent to Major DA's				
(i.e. Structures on, over or below Council Owned Land)				
Fee	Partial Cost	per application	1,420.00	0%
			,	
COMMERCIAL FILMING IN OR ON COUNCIL BUILDINGS				
Filming charges apply as per Filming on Council Streets,				
Parks and Open Space				
Additional Venue Hire Rates apply per building,	Market	per hour	Fee	0%
by negotiation				
DISTRIBUTION OR DISPLAY OF ADVERTISING MATTER,				
OTHER MATERIALS AND ASSOCIATED STRUCTURES				
IN A PUBLIC PLACE				
Long Term/Commercial Promotions Assessed on a commercial basis	Market	ner annum	Fee	0%
ASSESSED ON A COMMERCIAL DASIS		per annum	Lee	U 70

SCHEDULE OF FEES & CHARGES 2024/2025				
Description	Pricing	Unit of	\$ Fee	GST
	Code	Measure		
ROADS MANAGEMENT				
TEMPORARY ROAD CLOSURES FOR				
CONSTRUCTION WORKS AND MOBILE CRANES				
Application Fees (non-refundable)				
Application Fee	Market	per approval	1,950.00	0%
Deferred Date Application Fee	Market	per approval	1,070.00	0%
Road Closure Fees				
Major Road - Temporary full closure per block (full day rate)	Market	per lane/day	2,120.00	0%
Minor road - Temporary full closure per block (full day rate)	Market	per lane/day	1,070.00	0%
Where road is closed for less than one day, the fee is calculated				
in 4-hour blocks, as a percentage of the full day rate for				
a major road closure or a minor road closure, as applicable				
Less than 4 hours	Market	per closure	25.00	% 0%
4 hours to less than 8 hours	Market	per closure	50.00	% 0%
8 hours to less than 12 hours	Market	per closure	75.00	% 0%
12 hours to less than 24 hours	Market	per closure	100.00	% 0%
24 hours or more	Market	per closure	pro rata	0%
USER PAYS SIGNPOSTING (excluding Works Zones)				
Administration Charge				
Per street block	Full Cost	per approval	325.00	0%
Signposting Cost				
As per tender rates	Full Cost	per item	Fee	0%
Urgent Installation Fee				
Less than 14 days	Full Cost	per approval	127.00	0%

SCHEDULE OF FEES & CHARGES 2024/2025					
Description	Pricing Code	Unit of Measure	\$ Fee	GST	
ROADS MANAGEMENT					
TEMPORARY ROAD CLOSURE FOR STREET EVENTS					
Road Closure Fees Temporary Full or Partial Major Road Closure					
Commercial and Private Users					
Commercial and Private Users	Market	per block per day	800.00	0%	
Non-Commercial Users					
Non-Commercial and Community Users (applies to Registered NFP Organisations, Charities, Public Schools, Government Agencies conducting non-commercial activities, and Non-Commercial Community Applicants)	Zero	per block per day	-	0%	
Temporary Full or Partial Minor Road Closure					
Commercial and Private Users					
Commercial and Private Users	Market	per block per day	400.00	0%	
Non-Commercial Users					
Non-Commercial and Community Users (applies to Registered NFP Organisations, Charities, Public Schools, Government Agencies conducting non-commercial activities, and Non-Commercial Community Applicants)	Zero	per block per day	-	0%	
Temporary Full Road Closure for Sporting Events Commercial and Private Users					
Commercial and Private Users (minimum: \$2,000.00)	Market	per 100 lineal metres	230.00	0%	
Non-Commercial Users					
Non-Commercial and Community Users (applies to Registered NFP Organisations, Charities, Public Schools, Government Agencies conducting non-commercial activities, and Non-Commercial Community Applicants)	Zero	per 100 lineal metres	-	0%	
Ticket Parking Space Usage Fees					
Use of Ticket Parking (Monday - Friday) - per space or 6m of kerb	Market	per car space per day	95.00	0%	
Use of Ticket Parking (Monday - Friday) - per space or 6m of kerb	Market	per car space per half day	47.50	0%	
Use of Ticket Parking (Saturday - Sunday) - per space or 6m of kerb	Market	per car space per day	65.00	0%	
Use of Ticket Parking (Saturday - Sunday) - per space or 6m of kerb	Market	per car space per half day	32.50	0%	
ROAD CLOSURE VENUE HIRE FEES Where a closed road surface is used as an event space for infrastructure and patrons Road Closure Venue Hire Fees Commercial and Private Users					
Commercial and Private Users	Market	per hour per location	75.00	10%	
Non-Commercial Users					
Non-Commercial and Community Users (applies to Registered NFP Organisations, Charities, Public Schools, Government Agencies conducting non-commercial activities, and Non-Commercial Community Applicants)	Zero	per hour per location	-	10%	
Non-commercial, informative or artistic installations and activities	Zero	per hour per location	-	10%	

SCHEDULE OF FEES &	CHARGE	S 2024/2025		
Description	Pricing Code	Unit of Measure	\$ Fee	GST
ROADS MANAGEMENT				
TEMPORARY ROAD CLOSURE FOR OTHER EVENTS (applies to temporary road closures required for traffic management / crowd control, for events held on land not owned by the City of Sydney, e.g. land owned by the Crown or under a trust)				
Road Closure Fees				
Temporary Full or Partial Major Road Closure				
Commercial and Private Users	Market	per block per day	1,100.00	10%
Registered NFP Organisations, Charities, Public Schools, Government Agencies conducting non-commercial activities and Non-Commercial Community Applicants	Zero	per block per day	-	10%
Temporary Full or Partial Minor Road Closure Commercial and Private Users	Market	por block por dov	550.00	10%
Commercial and Private Users	warket	per block per day	550.00	10%
Registered NFP Organisations, Charities, Public Schools, Government Agencies conducting non-commercial activities and Non-Commercial Community Applicants	Zero	per block per day	-	10%
Ticket Parking Space Usage Fees See Ticket Parking Section for additional fees where the road closure impacts ticket parking spaces Use of Ticket Parking	Market	per Ticket Parking Fees	Fee	0%
ACTIVITIES REQUIRING APPROVAL OF COUNCIL - under section 116(2) of the Roads Act 1993 Applications for Consent				
Advertising (recovery of the City's costs)	Full Cost	per newspaper advertisement	Fee	0%
Administration Fee	Partial Cost	per application	2,950.00	0%
OVERSIZE AND OVER MASS VEHICLE ACCESS				
Pavement Assessment (recovery of the City's costs)	Full Cost	per application	Fee	0%
Route Assessment	Partial Cost	per application	294.00	0%
<u>MISCELLANEOUS</u> Street Furniture Supply, Storage, Install and Remove Removal, storage and re-installation - includes power and plumbing disconnection and/or reconnection, where required.				
Assessed on a commercial basis	Full Cost	per approval	Fee + GST	10%
Driveway Linemarking				
Driveway Holding Lines	Market	per driveway	350.00	0%
Painted Chevron (recovery of the City's costs)	Full Cost	per driveway	Fee	0%

SCHEDULE OF FEES &	& CHARGE	ES 2024/2 <u>025</u>		
Description	Pricing Code	Unit of Measure	\$ Fee	GST
PUBLIC DOMAIN CHARGES	Code	Measure		
DEVELOPMENT SITES / S138 ROADS ACT APPROVALS				
Note: Approval may be under a DA consent,				
or a Section 138 Roads Act 1993 application.				
Note: bonds may be retained in full by the City until all public to City standards and the required documentation is provided for the duration of the specified defects liability period.				
Public Domain Works Bond				
Applicable when works are constructed in the public domain				
the total area (m ²) and/or lineal metres (lm) of public domain				
A minimum area of 1 m ² and/or a minimum length of 1 lm ap potential damage to the public domain that may arise during Bond, to allow release of a separate Public Domain Damage	the works in lie			
Stone, Brick or Concrete Paver Footway	Security Deposit	per m2	907.00	0%
Asphalt or Concrete Footway	Security Deposit	per m2	415.00	0%
Stone, Brick or Concrete Paver Roadway	Security Deposit	per m2	907.00	0%
Asphalt Surfaced Roadway with Concrete Base	Security Deposit	per m2	758.00	0%
Asphalt Surfaced Roadway with DGB Roadbase	Security Deposit	per m2	526.00	0%
Concrete Roadway	Security Deposit	per m2	622.00	0%
Strip and Resurface Asphalt Roadway	Security Deposit	per m2	360.00	0%
Concrete Kerb & Gutter	Security Deposit	per Im	526.00	0%
Concrete Gutter Only	Security Deposit	per Im	317.00	0%
Concrete Kerb Only	Security Deposit	per Im	209.00	0%
Stone Kerb	Security Deposit	per Im	783.00	0%
Planted or Grassed Area	Security Deposit	per m2	125.00	0%
Trees	Security Deposit	each	1,642.00	0%
Public Domain Incomplete Lighting Works Bond Applicable when the completion of lighting works are delaye due to unforeseen circumstances beyond the developer's control	d,			
Incomplete Lighting Works - charged at cost of works, with a minimum charge of \$1,000.00	Security Deposit	per application	Fee	0%

SCHEDULE OF FEES	& CHARGES	6 2024/ <u>2025</u>		
Description	Pricing Code	Unit of Measure	\$ Fee	GST
PUBLIC DOMAIN CHARGES				
DEVELOPMENT SITES / S138 ROADS ACT APPROVALS				
Note: Approval may be under a DA consent,				
or a Section 138 Roads Act 1993 application.				
Public Domain Damage Bond				
Applicable to all public domain frontages (including footpath				
during the development works. The Bond is calculated on the each adjoining property, multiplied by the corresponding rate as listed below. A minimum area of 1 m2 applies. Note: a Ke	e for the existing	footpath and roadwa	y surface treatmer	
Stone, Brick or Concrete Paver	Security Deposit	per m2	483.00	0%
Asphalt or Concrete	Security Deposit	per m2	218.00	0%
Kerb and Gutter Damage Bond				
May be applied by the City for protection of stone kerbs and	autters from dan	nage or loss during c	levelopment activit	V.
Protection of Stone Kerb and/or Stone Gutter	Security Deposit	per Im	853.00	0%
Public Domain Inspections for S138/S139 Roads Act Approvals				
Inspection Fee - Works in the public domain - S138/S139 Roads Act Approvals				
Fee based on the cost of public domain works.				
Not Exceeding \$10,000		per application	1,342.00	0%
Greater than \$10,000, and up to \$50,000		per application	2,475.00	0%
Greater than \$50,000, and up to \$250,000		per application	4,944.00	0%
Greater than \$250,000, and up to \$500,000		per application	12,359.00	0%
Greater than \$500,000, and up to \$1,000,000		per application	19,774.00	0%
Greater than \$1,000,000, and up to \$2.000.000		per application	29,663.00	0%
Greater than \$2,000,000, and up to \$5,000,000		per application	41,196.00	0%
Greater than \$5,000,000	Partial Cost	per application	46,141.00	0%
Public Domain Inspection - Subdivision Works and				
Construction Certificates				
Inspection Fee - works associated with land dedication				
Fee based on cost of subdivision and associated works.				
Not exceeding \$10,000		per application	1,342.00	0%
Greater than \$10,000, and up to \$50,000		per application	2,475.00	0%
Greater than \$50,000, and up to \$250,000		per application	4,944.00	0%
Greater than \$250,000, and up to \$500,000		per application	12,359.00	0%
Greater than \$500,000, and up to \$1,000,000		per application	19,774.00	0%
Greater than \$1,000,000, and up to \$2,000,000		per application	29,663.00	0%
Greater than \$2,000,000, and up to \$5,000,000 Greater than \$5,000,000		per application per application	41,196.00 46,141.00	0% 0%
			10,141.00	070
Review of Subdivision Works Documentation			coo oo	400/
Application Fee - Notice of Public Domain Subdivision Work and PC Review of All Construction Certificate Documentation	Partial Cost	per application	698.00	10%

PC Review of All Construction Certificate Documentation

SCHEDULE OF FEES & CHARGES 2024/2025				
Description	Pricing Code	Unit of Measure	\$ Fee	GST
PUBLIC DOMAIN CHARGES		modouro		
DEVELOPMENT SITES / S138 ROADS ACT APPROVALS				
Note: Approval may be under a DA consent, or a Section 138 Roads Act 1993 application.				
Review of non-conforming works				
Applicable where a non-conformance report is required.				
Non-conformance report review fee	Partial Cost	per inspection	1,032.00	0%
Dewatering Connection Fees				
Application Fee (assessment of application)	Partial Cost	per application	842.00	0%
Peer Review Fee	Market	per application	2,738.00	10%
Additional peer review to reflect requested amendments or updates to approved plans	Partial Cost	per review	568.00	10%
Security Bond (required if an underground connection into the City's stormwater pit is approved)	Security Deposit	per connection	14,238.00	0%
DETERMINATION OF PUBLIC DOMAIN PLANS				
Applicable for development consents or under S138 / S139 Roa	nds Act approv	als.		
Single residential, small commercial or industrial property				
(less than 9 lm frontage)				.
Application fee (assessment of application)	Partial Cost	per street frontage	339.00	0%
Multi-unit residential, larger commercial or industrial				
property (greater than 9 lm frontage)				0 0/
Application fee (assessment of application)	Partial Cost	per street frontage	698.00	0%
DETERMINATION OF PUBLIC DOMAIN LEVELS AND				
GRADIENTS				
(where approval is not included with the development application	n)			
Single residential, small commercial or industrial property				
(less than 9 Im frontage) Application fee (assessment of application)	Partial Cost		339.00	0%
		frontage		
Multi-unit residential, larger commercial or industrial				
property (greater than 9 Im frontage)				
Application fee (assessment of application)	Partial Cost	per street frontage	698.00	0%
STORMWATER DRAINAGE CONNECTIONS				
Connection to a City-owned asset (such as a gully pit,				
or a junction pit).				
Application fee (work associated with	Partial Cost	per connection	698.00	0%
assessment of application) Note: an additional fee for the preparation of				
a positive covenant is chargeable in all cases				
(see Legal Document Preparation Fees)				
Security Bond (required if no other public domain bond	Security	per connection	14,238.00	0%
is held for damage or works)	Deposit	1		0,0

SCHEDULE OF FEES & CHARGES 2024/2025				
Description	Pricing Code	Unit of Measure	\$ Fee	GST
PUBLIC DOMAIN CHARGES				
SECTION 138/139 ROADS ACT - INSTALLATION OF				
TEMPORARY GROUND ANCHORS IN THE ROAD RESERVE				
Application Fee				
Based on the cost of work for temporary ground anchors in the Not exceeding \$10,000	City's footway	or roadway		
Fee	Market	per application	698.00	0%
	Market	per application	030.00	070
Greater than \$10,000, and up to \$100,000				
Fee plus	Market	per application	698.00	0%
In excess of \$10,000	Market	per \$1,000, over \$10,000	6.86	0%
Greater than \$100,000, and up to \$500,000				
Fee plus	Market	per application	1,316.00	0%
In excess of \$100,000	Market	per \$1,000, over \$100,000	3.43	0%
Greater than \$500,000, and up to \$1,000,000				
Fee plus	Market	per application	2.688.00	0%
In excess of \$500,000	Market	per \$1,000, over \$500,000	3.43	0%
Exceeding \$1,000,000				
Fee plus	Market	per application	4,403.00	0%
In excess of \$1,000,000	Market	per \$1,000, over \$1,000,000	3.43	0%
Inspection Fee				
Fee	Partial Cost	per application	395.00	0%
		por approation	000.00	0,0
Damage Security Bond for Temporary Ground Anchors				
in the City's footway or roadway	f			- 6
Note: minimum bond of \$250,000.00. Bonds will be retained in the ground anchors has been accepted by the City.	tull by the City	v until six months afte	er the ae-stressing	στ
Security Bond	Security Deposit	per lineal metre of frontage	8,290.00	0%

SCHEDULE OF FEES & CHARGES 2024/2025				
Description	Pricing	Unit of	\$ Fee	GST
·	Code	Measure		
DRIVEWAY, ROADWAY, FOOTWAY AND KERB AND GUTTER	<u> </u>			
CHARGES WHERE WORKS ARE PERFORMED				
BY THE APPLICANT OR THEIR CONTRACTOR				
ROADWAY, FOOTWAY, KERB & GUTTER CHARGES				
Road Opening Permit				
Road Opening Permit Fee	Market	per permit	142.00	0%
(chargeable in all cases)				
Security Deposit				
(refundable 12 months after works completed				
to City specification, and in accordance with				
the City's Standard Conditions for Openings)				
Fee = 100% of calculated GST Inclusive Council Restoration	Security	per permit	Fee	0%
Charge where works are undertaken by the City (refer below)	Deposit			
Inspections by the City				
Inspection of restoration work performed by applicant or their c	ontractors			
Standard Inspection Fee (two standard inspections)	Market	per restoration	970.00	0%
Additional Inspections	Market	per inspection	485.00	0%
DRIVEWAY CHARGES Applicant to Perform Own Works				
••	increation f			
Please refer to Road Opening Permits for charges additional to	Market		1 000 00	0%
Confirm construction requirements and perform site inspections - cost includes two inspections	Market	each	1,000.00	0%
and is chargeable in all cases				
Additional Site Inspections	Market	per inspection	485.00	0%
(applicable where corrective works are required)				
•		F		070

SCHEDULE OF FEES	& CHARGE	ES 2024/2025		
Description	Pricing Code	Unit of Measure	\$ Fee	GST
CONSTRUCTION CHARGES FOR DRIVEWAYS, ROADWAY FOOTWAYS, KERB & GUTTERS WHERE WORKS ARE PERFORMED BY COUNCIL	<u>S.</u>			
1: All fees include cost of labour, materials, and overhead, unle	ess stated.			
2. Minimum charge per line item is 1 m2 or 1 lm.				
3: An additional surcharge of 40% over standard rate is charge or Regional Roads, or where required by RMS restrictions.	ed for works in l	high traffic locations	within the CBD, Stat	e
<u>CONSTRUCTION CHARGES</u> Applicable to construction of driveways, roadways, footways,	, kerb and gutte	er		
Deposit				
Refunds will be processed when the construction works are works are to City standards.	e deemed comp			
Security Deposit (refundable)	Security Deposit	per permit	3,130.00	0%
Establishment Fee				
All driveways constructed by the City will be charged an esta		-		400/
Site Establishment	Market	each	1,640.00	10%
DRIVEWAY Construct Driveway				
Stone, Brick or Concrete Pavers	Market	per m2	1,085.00	10%
on a Reinforced Concrete Base		·		
(excluding paver supply)		-		
150mm Concrete Driveway (Residential)	Market	per m2	620.00	10%
200mm Concrete Driveway (Commercial)	Market	per m2	668.00	10%
FOOTWAY				
Construct Footway		0	000.00	400/
Concrete Footway	Market	per m2	398.00	10%
Asphalt Footway & FCR Roadbase Asphalt Footpath with Concrete Base	Market Market	per m2	309.00 655.00	10% 10%
Strip & Resurface Asphalt Footway (no base repairs)	Market	per m2 per m2	225.00	10%
Strip & Resultace Asphalt Footway (no base repairs)	Market	permz	225.00	1070
KERB AND GUTTER				
Re-lay Kerb Stone (excluding kerb stone supply)				
Re-lay Kerb Stone	Market	per Im	790.00	10%
Supply Kerb Stones				
Trachyte	Market	per Im	1,900.00	10%
Granite	Market	per Im	1,190.00	10%
Sandstone	Market	per Im	460.00	10%
Bluestone	Market	per Im	405.00	10%
Construct Kerb and Gutter				
Construct Concrete Gutter	Market	per Im	360.00	10%
Construct Concrete Kerb and Gutter	Market	per Im	590.00	10%
Stormwater Drainage Outlet in Kerbstone	Market	per outlet	620.00	10%
POADWAY				
ROADWAY Construct Roadway				
Asphalt Surfaced Roadway & Concrete Base	Market	per m2	1,416.00	10%
(including dowelling)	mantor	P	1,110.00	.070
Concrete Roadway (including dowelling)	Market	per m2	800.00	10%
Asphalt Roadway & FCR Roadbase	Market	per m2	575.00	10%

SCHEDULE OF FEES &	CHARGE	S 2024 <u>/2025</u>		
Description	Pricing	Unit of	\$ Fee	GST
	Code	Measure		
RESTORATION CHARGES FOR DRIVEWAYS, ROADWAYS,				
FOOTWAYS, KERB & GUTTERS WHERE WORKS ARE				
PERFORMED BY COUNCIL				
 Restoration Charges - Notes 1: Prices quoted are inclusive of GST, unless indicated. However works carried out by Council is recovered from utilities, the reco The recovery of restoration works costs will be exempt from GS by utilities or their authorised agents in relation to the placemen utility assets within the public road or public open space, as pa operating a utility network. 2: All fees include cost of labour, materials, and overhead, unless 3. Minimum charge per line item is 1 m2 or 1 lm. 4: An additional surcharge of 40% over standard rate is charged to or Regional Roads, or where required by RMS restrictions. 	overy of those ST where the r ht, creation, m rt of their resp stated.	costs may be exe estoration relates aintenance, enhar onsibility of provid	empt from GST. to works carried out ncement or removal of ling, managing and	
or Regional Roads, or where required by Rivis restrictions.				
RESTORATION CHARGES Applicable to restoration of driveways, roadways, footways, kerb Road Opening Permit Road Opening Permit Fee (chargeable in all cases)	and gutter. Market	per permit	142.00	0%
Deposit				
Refunds will be processed when the restoration works are dee are to City standards.	emed complete	e, and final inspect	tion verifies that works	
Security Deposit	Security Deposit	per permit	3,130.00	0%
Site Establishment Fee				
Site Establishment Fee	Partial Cost	per site	380.00	10%
Site Increation Fee				
Site Inspection Fee Will be applied to each opened site for site inspections, third pa scoping and confirmation.	arty liaison, ree	cords review and r	management,	
Site Inspection Fee	Market	per site	163.00	0%
F		,		2.0
DRIVEWAY				
Restore Driveway				
Stone, Brick or Concrete Pavers on a	Market	per m2	1,085.00	10%
Reinforced Concrete Base	Markat	nor m2	620.00	100/
150mm Concrete (Residential) 200mm Concrete (Commercial)	Market Market	per m2 per m2	620.00 668.00	10% 10%
	Mai NGL		000.00	1070

SCHEDULE OF FEES &	CHARGE	S 2024/2025		
Description	Pricing	Unit of	\$ Fee	GST
	Code	Measure		
RESTORATION CHARGES FOR DRIVEWAYS, ROADWAYS,				
FOOTWAYS, KERB & GUTTERS WHERE WORKS ARE				
PERFORMED BY COUNCIL				
FOOTWAY				
Restore Footway				
Footway		_		
Pebblecrete	Market	per m2	555.00	10%
Concrete Footway	Market	per m2	398.00	10%
Asphalt Footway & FCR Roadbase	Market	per m2	309.00	10%
Asphalt Footpath with Concrete Base	Market	per m2	655.00	10%
Strip & Resurface Asphalt Footway (no base repairs)	Market	per m2	225.00	10%
Kerb Ramp (Concrete or Asphalt) (no base repairs) <i>Kerb Ramp - Notes</i>	Market	per kerb ramp	2,900.00	10%
1: Any opening in a concrete or asphalt kerb ramp will require re	construction c	of the whole kerb ram	D.	
Tactile Ground Surface Indicators (TGSI)				
Directional Tactile (Strip)	Market	per strip	92.00	0%
Warning Tactile (Disc)	Market	per disc	13.00	0%
TGSI -	Market	per disc	13.00	0 /0
Notes - 1: TGSI replacement is charged in addition to the Fo required.	otway Restore	ation surface and bas	e materials	
Concrete Footpath Joint - "Trip Stop" or equivalent Note: only for full depth concrete footpaths and concrete sub applied along tree lined footpath including, as a minimum, the Spaced at each joint with no dummy joints allowed.			S,	
Supply and Install	Full Cost	per piece	85.50	10%
Associated Restoration Works				
Grassed Area	Market	per m2	120.00	10%
Garden Area	Market	per m2	290.00	10%
Tree Surrounds (Porous) - Terrabond or similar material	Market	per m2	550.00	10%
Tree Surrounds (Porous) - Crushed Granite	Market	per m2	180.00	10%
Soft Fall/Recycled Rubber - Supply and Install	Market	per m2	502.00	10 %
Son Fail/Recycled Rubber - Supply and Install	IVIAI KEL	permz	502.00	10%

SCHEDULE OF FEES & CHARGES 2024/2025					
Description	Pricing	Unit of	\$ Fee	GST	
	Code	Measure			
RESTORATION CHARGES FOR DRIVEWAYS, ROADWAYS,					
FOOTWAYS, KERB & GUTTERS WHERE WORKS ARE					
PERFORMED BY COUNCIL					
KERB AND GUTTER					
Re-lay Kerb Stone (excluding kerb stone supply)					
Re-lay Kerb Stone	Market	per Im	790.00	10%	
Supply Karb Stance					
Supply Kerb Stones	Market	por Im	1,900.00	10%	
Trachyte Granite		per Im	,		
	Market	per Im	1,190.00	10%	
Sandstone	Market	per Im	460.00	10%	
Bluestone	Market	per Im	405.00	10%	
Construct Kerb and Gutter					
Construct Concrete Gutter	Market	per Im	360.00	10%	
Construct Concrete Kerb & Gutter	Market	per Im	590.00	10%	
Construct Unreinforced Dish Gutter (up to 900mm wide)	Market	per Im	320.00	10%	
Supply and Install EKI (Extended Kerb Inlet /	Full Cost	each	Fee + GST	10%	
Precast Concrete Pit Lintel)					
(recovery of the City's costs)					
Stormwater Drainage Outlet in Kerbstone	Market	per outlet	620.00	10%	

Notes for Kerb and Gutter

1. To aid sustainability the City encourages the preservation of existing kerbstones wherever possible.

2. Cracked and sawcut kerbstones are not reusable. Full kerbstone replacement for all non-reusable kerbstones will be added to Permanent Restoration to ensure Pre Road Opening laid condition can be restored.

- 3. Reusable Kerbstones must be returned to the Council Stoneyard in a clean state (free of adhesive and/or mortar) to be accepted for reuse.
- 4. City Stoneyard Delivery Record of Reusable Kerbstones (Road Opening Permit details plus reusable kerbstone type and quantity in Im) is required to avoid the cost of replacement kerbstones being added to the permanent Restoration charges.
- 5. Kerbstones may only be returned to the City Stoneyard during business hours and following prior arrangement.
- 6. The City cannot guarantee availability of replacement kerbstones. Supply of replacement kerbstones may require research and sourcing from commercial suppliers at the Applicant's cost.
- 7. Where exact matching kerbstones are no longer available the closest match alternative kerbstone available will be substituted and due to size, texture or colour variations may require replacement of a larger area than the initially measured permanent restoration at the Applicant's cost.

Description	Pricing	Unit of	\$ Fee	GS
	Code	Measure		
RESTORATION CHARGES FOR DRIVEWAYS, ROADWAYS	<u>S.</u>			
FOOTWAYS, KERB & GUTTERS WHERE WORKS ARE				
PERFORMED BY COUNCIL				
ROADWAY				
Restore Roadway				
Roadway		_		
Asphalt Surfaced Roadway & Concrete Base (including dowelling)	Market	per m2	1,416.00	10%
Concrete Roadway (including dowelling)	Market	per m2	800.00	10%
Asphalt Roadway & FCR Roadbase	Market	per m2	572.00	10%
Strip & Resurface Asphalt Roadway (no base repairs)	Market	per m2	396.00	10%
Stencilling of Concrete or Asphalt	Market	per m2	112.00	10%
Stencilling is charged in addition to the Roadway Restora	tion			
Bicycle Lane				
Bicycle Lane Separator	Market	per Im	255.00	10%
1. Bicycle Lane Separator Fees are charged in addition to				
2: Bicycle Lane Separator replacement must be measure	d to the nearest	full section lock-in		
Supply & Installation	Market	each	14,360.00	10%
Any Bicycle Lane Counter/Loop damaged during road op the permanent restoration.	enings requires o	complete unit repla	cement in	
Bicycle Lane Coating				
Establishment and installing colour	Market	each	2,510.00	10%
Bicycle Lane Coating Fee	Market	per m2	23.50	10%
Bicycle Lanes General - Notes - 1. Roadway Restoration in Designated Bicycle La and a minimum 1 metre in length to provide a safe perma Bicycle Lane Coating - Notes - 1: Bicycle Lane Coating Fees are charged in addi	nent restoration	for bicycle riders.		
Linemarking				
	•• • •	each	1,390.00	10%
Establishment fee for thermoplastic line marking	Market	eacn	1.390.00	10.70

1: Linemarking Fee is charged in addition to the Roadway Restoration surface and base materials required. 2: Linemarking includes lines, symbols and text adhered to the Roadway.

SCHEDULE OF FEES & CHARGES 2024/2025					
Description	Pricing Code	Unit of Measure	\$ Fee	GST	
RESTORATION CHARGES FOR DRIVEWAYS, ROADWAYS, FOOTWAYS, KERB & GUTTERS WHERE WORKS ARE PERFORMED BY COUNCIL					
DECORATIVE PAVING Restore Decorative Paving					
Re-lay Stone, Brick or Concrete Pavers and Reseal Pavers and Restore Concrete Base (excluding paver supply)	Market	per m2	860.00	10%	
Re-lay Stone, Brick or Concrete Pavers and Reseal Pavers where no base repairs are required (excluding paver supply)	Market	per m2	530.00	10%	
Supply Replacement Stone Pavers	Market	per m2	570.00	10%	
Supply Replacement Brick or Concrete Pavers	Market	per m2	120.00	10%	

Notes for Decorative paving

1. To aid sustainability the City encourages the preservation of existing pavers wherever possible.

2. Cracked and sawcut pavers are not reusable. Full paver replacement for all non-reusable pavers will be added to Permanent Restoration to ensure Per Road Opening laid condition can be restored.

3. Reusable Pavers must be returned to the City Stoneyard in a clean state (free of adhesive and/or mortar) to be accepted for reuse.

4. City Stoneyard Delivery Record of Reusable Pavers (Road Opening Permit details plus reusable paver type and quantity in m2) is required to avoid the cost of replacement pavers being added to the Permanent Restoration charges.

5. Pavers may only be returned to the City Stoneyard during business hours and following prior arrangement.

6. The City cannot guarantee availability of replacement pavers. Supply of replacement pavers may require research and sourcing from commercial suppliers at the Applicant's cost.

7. Where exact matching pavers are no longer available the closest match alternative paver will be substituted and, due to size, texture or colour variations may require the replacement of a larger area than the initially measured permanent restoration, at the Applicant's cost.

SCHEDULE OF FEES & CHARGES 2024/2025				
Description	Pricing	Unit of	\$ Fee	GST
MISCELLANEOUS INFRASTRUCTURE CHARGES	Code	Measure		
MISCELLANEOUS INFRASTRUCTURE CHARGES				
Note: For all sites in the public domain, including utility restoration	n sites where	e applicable.		
Additional Infrastructure Works				
Works required to repair or restore the City's infrastructure not otherwise specified as a restoration or construction charge	Market	per site	Fee + GST	10%
Supply, Installation and Removal of Street Furniture				
Remove, Reposition, Supply or Install Street Furniture (including Bollard, Bin, Seat, Bubbler, Bike Furniture)	Full Cost	each	Fee + GST	0%
Temporary Removal of Bollard (unlock, remove and reinstate bollard)	Full Cost	per site	155.00	0%
Other Infrastructure Charges				
Supply and Lay Stormwater Downpipe Connection (property to kerb)	Market	per metre	315.00	10%
Cleaning and Sealing of Granite or Other Type Pavers	Market	per m2	59.00	10%
Reset of private service access lids installed above/below finished service level	Market	each	700.00	10%
Make Safe - For all Hazards Make Safe is only used to urgently remove a hazard to the com or authority from carrying out further works. Photographic evide				
Temporary Make Safe of a Hazard (all costs incurred by the City to allow the temporary make safe of a hazard)	Market	per site	Fee + GST	10%
Unknown/Complex Works/Technical Inspections Allows for, but not limited to: staff or contractor investigative con compaction tests; stormwater drainage repairs - gully pits, pipe replacement of traffic calming facilities affected by road opening and roundabouts); and clean-up costs.	s, lines, pit lii	ntels, sub-soil drai	ins;	
Recovery of the City's costs for hidden damage to affected surrounding/adjacent infrastructure (including overhead costs)	Full Cost	each	Fee	0%
Artwork on Footway/Roadway or in Public Domain e.g. mosaics, in-fill lettering, special materials and shapes etc. Recovery of the City's costs	Full Cost	per site	Fee	0%
Street Lighting Modifications				
Based on the cost of removal (as assessed by Ausgrid) of Ausg	grid-owned lig	ghting assets.		
Recovery of the City's costs	Full Cost	each	Fee	0%

SCHEDULE OF FEES &	CHARGES	S 2024/202 <u>5</u>		
Description	Pricing Code	Unit of Measure	\$ Fee	GST
CAR SHARING PROGRAM				
CAR SHARE PARKING				
Car Share Parking Fees				
Car Share Parking Space Application, Installation and Administration Fee	Partial Cost	per bay	2,710.00	0%
Administration Fee (for minor changes to bays i.e. change of operator)	Partial Cost	per bay	523.00	0%
Removal of a Car Share space (recovery of the City's costs)	Full Cost	per bay	Fee	0%
Replacement Annual Car Share Permit	Partial Cost	per permit, per year	30.00	0%
Parking Space Levy	Full Cost	per bay	Fee	0%
(recovery of the City's costs)				
Car Share Annual Permit Fee	Partial Cost	per permit, per year	188.00	0%
New Car Share Operator Application Fee	Partial Cost	per application	1,880.00	0%
ELECTRIC VEHICLE CHARGING ON-STREET PARKING SPACES				
Electric Vehicle Parking Space Fees Applications for electric vehicle charging on-street parking spaces are made for two parking spaces/bays per application. Each annual permit is granted for two parking spaces/bays.				
Electric Vehicle Parking Space Application, Installation and Administration Fee	Partial Cost	per two bays	4,060.00	0%
Administration Fee (for minor changes to bays i.e. change of operator)	Partial Cost	per two bays	875.00	0%
Removal of an Electric Vehicle space (recovery of the City's costs)	Full Cost	per two bays	Fee	0%
Electric Vehicle Charging Space Annual Permit	Partial Cost	per permit, per year	377.00	0%

SCHEDULE OF FEES &	CHARGES	6 2024/20 <u>25</u>		
Description	Pricing	Unit of	\$ Fee	GST
	Code	Measure		
RESIDENT PARKING PERMITS				
Resident Parking Permit - Differential Fee (sticker attached to window)				
All Precincts				
1st Permit				
Very Low Environmental Impact - GVG Emissions 111.9 or less (was 4 stars or more), motorcycles and scooters	Partial Cost	p.a./ permit	46.00	0%
Low Environmental Impact - GVG Emissions 112-186.5 (was 3 to 3.5 stars)	Partial Cost	p.a./ permit	67.00	0%
Medium Environmental Impact - GVG Emissions 186.6-261.1 (was 2 to 2.5 stars) OR not in GVG (Standard Fee)	Partial Cost	p.a./ permit	89.00	0%
High Environmental Impact - GVG Emissions 261.2 or more (was 1.5 stars or less)	Partial Cost	p.a./ permit	178.00	0%
2nd Permit				
Very Low Environmental Impact - GVG Emissions 111.9 or less (was 4 stars or more), motorcycles and scooters	Partial Cost	p.a./ permit	69.00	0%
Low Environmental Impact - GVG Emissions 112-186.5 (was 3 to 3.5 stars)	Partial Cost	p.a./ permit	103.00	0%
Medium Environmental Impact - GVG Emissions 186.6-261.1 (was 2 to 2.5 stars) OR not in GVG (Standard Fee)	Partial Cost	p.a./ permit	137.00	0%
High Environmental Impact - GVG Emissions 261.2 or more (was 1.5 stars or less)	Partial Cost	p.a./ permit	272.00	0%
Pensioners on Full Benefits 1st Permit				
Very Low Environmental Impact - GVG Emissions 111.9 or less (was 4 stars or more), motorcycles and scooters	Partial Cost	p.a./ permit	7.00	0%
Low Environmental Impact - GVG 112-186.5Emissions (was 3 to 3.5 stars)	Partial Cost	p.a./ permit	11.00	0%
Medium Environmental Impact - GVG Emissions 186.6-261.1 (was 2 to 2.5 stars) OR not in GVG (Standard Fee)	Partial Cost	p.a./ permit	14.00	0%
High Environmental Impact - GVG Emissions 261.2 or more (was 1.5 stars or less)	Partial Cost	p.a./ permit	27.00	0%

SCHEDULE OF FEES &	CHARGES	S 202 <u>4/2025</u>		
Description	Pricing Code	Unit of Measure	\$ Fee	GST
RESIDENT PARKING				
RESIDENT PARKING PERMITS				
Pensioners on Full Benefits 2nd Permit				
Very Low Environmental Impact - GVG Emissions 111.9	Partial Cost	p.a./ permit	29.00	0%
or less (was 4 stars or more), motorcycles and scooters		p.a./ permit	20.00	070
Low Environmental Impact - GVG Emissions 112-186.5 (was 3 to 3.5 stars)	Partial Cost	p.a./ permit	42.00	0%
Medium Environmental Impact - GVG Emissions 186.6-261.1 (was 2 to 2.5 stars) OR not in GVG (Standard Fee)	Partial Cost	p.a./ permit	58.00	0%
High Environmental Impact - GVG Emissions 261.2 or more (was 1.5 stars or less)	Partial Cost	p.a./ permit	116.00	0%
Replacement Resident Parking Permit				
Very Low Environmental Impact - GVG Emissions 111.9 or less (was 4 stars or more), motorcycles and scooters	Partial Cost	per permit	15.00	0%
Low Environmental Impact - GVG Emissions 112-186.5 (was 3 to 3.5 stars)	Partial Cost	per permit	22.00	0%
Medium Environmental Impact - GVG Emissions 186.6-261.1 (was 2 to 2.5 stars) OR not in GVG (Standard Fee)	Partial Cost	per permit	28.00	0%
High Environmental Impact - GVG Emissions 261.2 or more (was 1.5 stars or less)	Partial Cost	per permit	57.00	0%
3-month and Interim Parking Permits				
<i>(dependent on eligibility)</i> Very Low Environmental Impact - GVG Emissions 111.9 or less (was 4 stars or more), motorcycles and scooters	Partial Cost	per permit	46.00	0%
Low Environmental Impact - GVG Emissions 112-186.5 (was 3 to 3.5 stars)	Partial Cost	per permit	67.00	0%
Medium Environmental Impact - GVG Emissions 186.6-261.1 (was 2 to 2.5 stars) OR not in GVG (Standard Fee)	Partial Cost	per permit	89.00	0%
High Environmental Impact - GVG Emissions 261.2 or more (was 1.5 stars or less)	Partial Cost	per permit	178.00	0%
Support Worker Parking Permit				
Limit of 1 Permit for each vehicle used to provide in-home care	Partial Cost	p.a./ permit	58.00	0%
Replacement permit (subject to submission of statutory declaration)	Partial Cost	p.a./ permit	29.00	0%
Carers' Parking Permit				
Limit of 1 Permit per household annually	Partial Cost	p.a./permit	58.00	0%
Replacement Permit (subject to submission of statutory declaration)	Partial Cost	p.a./permit	29.00	0%
Resident Visitor Parking Permit				
Note: annual allotments in lots of 10 only are able to be purchased.				
Visitor Permit - 10 Permit annual allocation	Partial Cost	p.a./ allotment	22.00	0%
Visitor Permit - 10 Permit annual allocation - pensioner	Partial Cost	p.a./ allotment	11.00	0%
Visitor Parking Permit - Tradespersons				
Limit of six 1-week permits per household annually	Partial Cost	p.a./permit	58.00	0%

SCHEDULE OF FEES & CHARGES 2024/2025					
Description	Pricing Code	Unit of Measure	\$ Fee	GST	
RESIDENT PARKING					
RESIDENT PARKING PERMITS					
Business Parking Permit					
Initial Business Parking Permit					
Very Low Environmental Impact - GVG Emissions 111.9 or less (was 4 stars or more), motorcycles and scooters	Partial Cost	per permit	46.00	0%	
Low Environmental Impact - GVG Emissions 112-186.5 (was 3 to 3.5 stars)	Partial Cost	per permit	67.00	0%	
Medium Environmental Impact - GVG Emissions 186.6-261.1 (was 2 to 2.5 stars) OR not in GVG (Standard Fee)	Partial Cost	per permit	89.00	0%	
High Environmental Impact - GVG Emissions 261.2 or more (was 1.5 stars or less)	Partial Cost	per permit	178.00	0%	
Replacement Business Parking Permit					
Very Low Environmental Impact - GVG Emissions 111.9 or less (was 4 stars or more), motorcycles and scooters	Partial Cost	per permit	14.00	0%	
Low Environmental Impact - GVG Emissions 112-186.5 (was 3 to 3.5 stars)	Partial Cost	per permit	22.00	0%	
Medium Environmental Impact - GVG Emissions 186.6-261.1 (was 2 to 2.5 stars) OR not in GVG (Standard Fee)	Partial Cost	per permit	28.00	0%	
High Environmental Impact - GVG Emissions 261.2 or more (was 1.5 stars or less)	Partial Cost	per permit	57.00	0%	

SCHEDULE OF FEES &	CHARGE	S 2024/2025		
Description	Pricing Code	Unit of Measure	\$ Fee	GST
PARKING STATIONS				
GOULBURN ST PARKING STATION				
Permanent Parking	•• • •			
Unreserved Parking - Electric Vehicle	Market	monthly	350.00	10%
Unreserved Parking - General	Market	monthly	450.00	10%
Unreserved Parking (Resident Parking within 500 metres)	Market	monthly	400.00	10%
Reserved Parking - General	Market	monthly	580.00	10%
Unreserved Parking - Motorcycle/Moped	Market	monthly	110.00	10%
Casual Parking				
Casual Parking - maximum hourly rate	Market	flat rate	12.00	10%
Casual Parking - maximum daily rate	Market	flat rate	50.00	10%
Evening Rates (entry and exit conditions apply)				
Monday - Friday (maximum charge)	Market	flat rate	20.00	10%
Weekend Parking Rates (entry and exit conditions apply)				
Weekends and Public Holidays (maximum charge)	Market	flat rate	20.00	10%
Casual Parking Meter Rates - Other Transport Modes				
Motorcycle/Moped	Market	per hour	1.00	10%
Motorcycle/Moped	Market	flat rate	7.00	10%
Reduced Parking Fee - Rooftop Special (if offered)				
Fee - maximum charge (entry and exit conditions apply)	Market	flat rate	22.00	10%
Lost Ticket Fee				
Monday - Sunday, Public Holidays	Market	per ticket per day	50.00	10%
Discount Parking				
Community Groups	Market	flat rate	15.00	10%
Charity Groups	Market	flat rate	15.00	10%
Police	Market	flat rate	16.00	10%
Approved City of Sydney Contractors working at Car Park	Zero	flat rate	-	10%
Parking Potes - Parking Station Special Events				
Parking Rates - Parking Station Special Events				
For special events held within parking stations Parking Rates				
•	Market	por dov	25.00	10%
Weekdays - per space (maximum charge) Weekends - per space (maximum charge)	Market	per day per day	20.00	10%
Weekenus - per space (maximum charge)	Market	perday	20.00	1070
Security Deposit - Parking Station Special Events				
For special events held within parking stations				
Security Deposit				
15% of Total Hire Cost - minimum \$1,000.00	Security Deposit	per day	Fee	0%
Administration/Cleaning Fees - Events				
Fee (on application)	Market	per event	Fee	10%
Commercial Filming at Parking Stations				
As per Filming on Council Streets, Parks and Open Space				
Additional venue hire rates apply per building by negotiation	Market	per hour	Fee	0%
, additional volue fine faces apply per building by negotiation	mantot	2011001	1.00	070

SCHEDULE OF FEES &	CHARGE	S 2024/2025		
Description	Pricing Code	Unit of Measure	\$ Fee	GST
PARKING STATIONS				
KINGS CROSS PARKING STATION				
Permanent Parking	•• • •			
Unreserved Parking - Electric Vehicle	Market	monthly	200.00	10%
Unreserved Parking - General	Market	monthly	275.00	10%
Unreserved Parking (Resident Parking within 500 metres)	Market	monthly	230.00	10%
Reserved Parking - General Unreserved Parking - Motorcycle/Moped	Market Market	monthly monthly	320.00 110.00	10% 10%
Casual Parking				
Casual Parking - maximum hourly rate	Market	flat rate	10.00	10%
Casual Parking - maximum daily rate	Market	flat rate	50.00	10%
Evening Rates (entry and exit conditions apply)				
Monday - Friday (maximum charge)	Market	flat rate	20.00	10%
Weekend Parking Rates (entry and exit conditions apply)			00.00	400/
Weekends (maximum charge)	Market	flat rate	20.00	10%
Casual Parking - Other Transport Modes				
Motorcycle/Moped	Market	per hour	1.00	10%
Motorcycle/Moped	Market	flat rate	7.00	10%
Garage Parking			070.00	100/
Small	Market	monthly	370.00	10%
Large	Market	monthly	400.00	10%
Lost Ticket Fee				1001
Monday - Sunday, Public Holidays	Market	per ticket per day	50.00	10%
Discount Parking	Maulaat	flat wata	40.00	400/
Community Groups	Market	flat rate	12.00	10%
Charity Groups	Market Market	flat rate	12.00	10%
Police	Market	flat rate	12.00	10%
Approved City of Sydney Contractors working at Car Park	Zero	flat rate	-	10%
Reduced Parking Fee - Basement Special (if offered)		_		
Fee - maximum (entry and exit conditions apply)	Market	flat rate	20.00	10%
Parking Rates - Parking Station Special Events For special events held within parking stations				
Parking Rates				
Weekdays - per space	Market	per day	15.00	10%
Weekends - per space	Market	per day	15.00	10%
Security Deposit - Parking Station Special Events For special events held within parking stations				
Security Deposit				
15% of Total Hire Cost - minimum \$1,000.00	Security Deposit	per day	Fee	0%
Administration/Cleaning Fees - Events				
Fee (on application)	Market	per event	Fee	10%
Commercial Filming at Parking Stations				
As per Filming on Council Streets, Parks and Open Space				
Additional venue hire rates apply per building by negotiation	Market	per hour	Fee	0%

Description Pricing Code Unit of Measure \$ Fee GST TICKET PARKING The peak and off-peak rates outlined below apply to defined areas within the LGA. A map of the defined areas, and the peak and off-peak hours, are displayed on the City's website. The rate charged by a particular ticket machine may vary, depending on demand. Refer to: https://www.cityofsydney.nsw.gov.au/explore/getting-around/parking/parking-meters Peak Rates Area 1 Market per hour 8.20 10%. Area 2 Off Peak Rates Area 1 Market per hour 8.20 10%. Area 2 Area 1 Market per hour 8.20 10%. Area 2 Cift Peak Rates Area 1 Market per hour 8.20 10%. Area 2 Area 1 Market per hour 8.20 10%. Area 2 10%. Area 2 Market per hour 8.20 10%. Area 2 10%. Cicket Parking Space Usage Fees Applications - 3 business days notice is recommended Administration Fee - anendments and cancellations after initial application 60.00 0%. Gitwicket Parking Space - per space or 6m of kerb Full Cost per space, per day 75.00 0%. Gitwicket Parking	SCHEDULE OF FEES 8		S 2024/2025		
ICKET PARKING IICKET PARKING CHARGES The peak and off-peak rates outlined below apply to defined areas within the LGA. A map of the defined areas, and the peak and off-peak hours, are displayed on the City's website. The rate charged by a particular ticket machine may vary, depending on demand. Refer to: https://www.cityofsydney.nsw.gov.au/explore/getting-around/parking/parking-meters Peak Rates Area 1 Market per hour 8.20 10% Area 2 Market per hour 8.20 10% Off Peak Rates Market per hour 8.20 10% Area 1 Market per hour 8.20 10% Area 2 Market per hour 8.20 10% Area 3 Market per hour 8.20 10% Area 4 Market per hour 8.20 10% Area 1 Market per hour 4.20 10% Area 2 Full Cost per application 60.00 0% Administration Fee Full Cost per application 60.00 0% Administration Fee - anendments and cancellations after initial application Full Cost per space, 75.00 0% Use of Ticket Parking Space - per space or 6m of kerb		Pricing	Unit of	\$ Fee	GST
The peak and off-peak rates outlined below apply to defined areas within the LGA. A map of the defined areas, and the peak and off-peak hours, are displayed on the City's website. The rate charged by a particular ticket machine may vary, depending on demand. Refer to: https://www.cityofsydney.nsw.gov.au/explore/getting-around/parking/parking-meters Peak Rates Area 1 Market per hour 8.20 10%. Area 2 Market per hour 8.20 10%. Off Peak Rates 10%. Area 1 Market per hour 8.20 10%. Area 2 Market per hour 4.20 10%. Area 3 Market per hour 4.20 10%. Area 4 Market per hour 4.20 10%. Area 5 Market per hour 4.20 10%. Area 6 Full Cost per application 60.00 0%. Administration Fee Full Cost per application 60.00 0%. Administration Fee Full Cost per space, tow per day. 00.00 0%. Use of Ticket Parking Space - per space or 6m of kerb Full Cost per application 60.00 0%. Titete Parking Machine Removal/	TICKET PARKING	ooue	Measure		
A map of the defined areas, and the peak and off-peak hours, are displayed on the City's website. The rate charged by a particular ticket machine may vary, depending on demand. Refer to: https://www.cityolsydney.nsw.gov.au/explore/getting-around/parking/parking-meters Peak Rates Area 1 Market per hour 8.20 10% Area 2 Market per hour 8.20 10% Area 2 Market per hour 8.20 10% Area 1 Market per hour 8.20 10% Area 2 Market per hour 8.20 10% Area 2 Market per hour 4.20 10% Ticket Parking Space Usage Fees Applications - 3 business days notice is recommended Administration Fee Full Cost per application 60.00 0% Administration Fee - Full Cost per application 60.00 0% Administration Fee - Full Cost per space, 110.00 0% (Monday - Friday) Use of Ticket Parking Space - per space or 6m of kerb (Monday - Friday) Use of Ticket Parking Space - per space or 6m of kerb Full Cost per space, 75.00 0% Administration Fee Market per application 60.00 0% Administration Fee Market per relocation 1.234.00 0% Ticket Parking Machine Removal/Relocation Fees Administration Fee Market per relocation 1.234.00 0% Ticket Parking Machine Removal Fees Per machine Market per removal 355.00 0% Ticket Parking Machine Removal Fees Per machine Feinate Full Cost per installation 888.00 0% Ticket Parking Machine Reinstallation on Existing Footing Per machine Full Cost per installation 888.00 0% Ticket Parking Machine Reinstallation on Existing Footing Per machine Market per reariff / 83.00 10% Ticket Parking Machine Reinstallation on Existing Footing Per machine Market per tariff / 83.00 10%	TICKET PARKING CHARGES				
The rate charged by a particular ticket machine may vary, depending on demand. Refer to: https://www.cityofsydney.nsw.gov.au/explore/getting-around/parking/parking-meters Peak Rates Area 1 Market per hour 8.20 10% Area 2 Market per hour 8.20 10% Off Peak Rates 4.20 10% Area 1 Market per hour 8.20 10% Area 2 Market per hour 8.20 10% Area 3 Market per hour 8.20 10% Area 4 Market per hour 8.20 10% Area 5 Warket per hour 8.20 10% Area 6 Market per hour 8.20 10% Area 1 Market per hour 4.20 10% Area 2 Market per hour 4.20 10% Area 2 Market per hour 4.20 10% Area 2 Market per hour 4.20 10% Area 4 Market per hour 4.20 10% Application Fee Full Cost per application 60.00 0% Monday - Friday Due of					
Refer to: https://www.cityofsydney.nsw.gov.au/explore/getting-around/parking/parking-meters Peak Rates Image: New York Parking Parking/Parking/parking-meters Area 1 Market per hour 8.20 10% Area 2 Market per hour 8.20 10% Off Peak Rates Image: New York Parking Space Usage Fees 10% 10% Area 2 Market per hour 8.20 10% Area 3 Market per hour 8.20 10% Area 4 Market per hour 8.20 10% Area 5 Market per hour 8.20 10% Area 6 Market per hour 8.20 10% Area 7 Market per hour 8.20 10% Area 2 Market per hour 8.20 10% Administration Fee Full Cost per application 60.00 0% Monday - Friday) Use of Ticket Parking Machine Removal/Relocation Fees Market per application 60.00 0% Administration Fee Market per relocation 1.234.00 0% <					
Peak RatesArea 1Area 2Marketper hour8.2010%Area 2Marketper hour6.2010%Off Peak RatesMarketper hour8.2010%Area 1Marketper hour8.2010%Area 2Marketper application60.000%Administration FeeFull Costper application60.000%Administration FeeFull Costper space, per day110.000%Use of Ticket Parking Space - per space or 6m of kerb (Saturday, Sunday and Public Holidays)Full Costper space, per day75.000%Ticket Parking Machine Removal/Relocation FeesMarketper application for ady00.000%Administration FeeMarketper removal355.000%Ticket Parking Machine Installation on New Footing Per machineFull Costper installation888.000%Ticket Parking Machine Reinstallation on Existing FootingFull Costper installation355.000%Per machineMarketper aniff / per installation<					
Area 1 Area 2Market Marketper hour8.20 6.2010% 10%Off Peak Rates Area 1 Area 2Marketper hour6.2010%Off Peak Rates Area 1Marketper hour8.20 6.2010%Area 2Marketper hour8.20 6.2010%Ticket Parking Space Usage Fees Administration Fee - amendments and cancellations after initial application Use of Ticket Parking Space - per space or 6m of kerb (Monday - Friday)Full Cost per space, per space, per day10.00 0% 0%Ticket Parking Machine Removal/Relocation Fees Administration Fee - amendments and cancellations after initial applicationMarket per space, per space, per day75.00 0% 0%Ticket Parking Machine Removal/Relocation Fees Administration Fee - administration Fee - administration Fee - amendments and cancellations after initial applicationMarket per application 60.00 per day0% 0% 0%Ticket Parking Machine Removal/Relocation Fees Administration Fee - administration Fee - amendineMarket per relocation per application0% 0% 0%Ticket Parking Machine Removal Fees Per machineMarket per removal355.00 355.000% 0%Per machine Per machineFull Cost per installation88.00 355.000% 355.00Ticket Parking Machine Reinstallation on Existing Footing Per machineFull Cost per installation88.00 355.000% 355.00Per machine Per machineMarket per installation9% 355.000% 355.000% 3					
Area 2Marketper hour6.2010%Off Peak Rates Area 1Marketper hour8.2010%Area 2Marketper hour4.2010%Ticket Parking Space Usage Fees Applications - 3 business days notice is recommendedFull Costper application60.000%Administration Fee amendments and cancellations after initial applicationFull Costper application60.000%Use of Ticket Parking Space - per space or 6m of kerb (Saturday, Sunday and Public Holidays)Full Costper space, per application110.000%Ticket Parking Machine Removal/Relocation Fees Administration Fee - administration Fee - amendments and cancellations after initial applicationMarket per applicationper application 60.000%Ticket Parking Machine Removal/Relocation Fees Administration Fee - amendments and cancellations after initial applicationMarket per relocationper relocation 1,234.000%Per machine Per machineMarket per removalper removal355.000%Per machine Per machineFull Cost per tariff Pogramming83.000%Per machine Per machineFull Cost per tariff / programming83.001%Per machine Per machineMarket per tariff / programming83.000%Ticket Parking Machine Reinstallation on Exist		Market	per hour	8.20	10%
Area 1Marketper hour8.2010%Area 2Marketper hour4.2010%Ticket Parking Space Usage FeesApplications - 3 business days notice is recommendedAdministration Fee60.000%Administration FeeFull Costper application60.000%amendments and cancellations after initial applicationUse of Ticket Parking Space - per space or 6m of kerbFull Costper space,110.000%Use of Ticket Parking Space - per space or 6m of kerbFull Costper space,75.000%(Konday - Friday)Use of Ticket Parking Space - per space or 6m of kerbFull Costper space,75.000%(Saturday, Sunday and Public Holidays)Full Costper application60.000%Ticket Parking Machine Removal/Relocation FeesMarketper application60.000%Administration Fee - amendments and cancellations after initial applicationMarketper relocation60.000%Ticket Parking Machine Removal/Relocation FeesMarketper relocation1,234.000%Administration Fee - amendments and cancellations after initial applicationMarketper removal355.000%Ticket Parking Machine Removal FeesFull Costper installation888.000%Per machineMarketper re-installation355.000%Ticket Parking Machine Reinstallation on Existing FootingFull Costper re-installation355.000%Per machineFull Costper re-ins	Area 2	Market	-		10%
Area 1Marketper hour8.2010%Area 2Marketper hour4.2010%Ticket Parking Space Usage FeesApplications - 3 business days notice is recommendedAdministration FeeFull Costper application60.000%Administration Fee -Full Costper application60.000%amendments and cancellations after initial applicationUse of Ticket Parking Space - per space or 6m of kerbFull Costper space,110.000%Use of Ticket Parking Space - per space or 6m of kerbFull Costper space,75.000%(Saturday, Sunday and Public Holidays)Full Costper application60.000%Ticket Parking Machine Removal/Relocation FeesMarketper application60.000%Administration Fee - amendments and cancellations after initial applicationMarketper relocation60.000%Ticket Parking Machine Removal/Relocation FeesMarketper relocation60.000%Administration Fee - amendments and cancellations after initial applicationMarketper relocation1,234.000%Ticket Parking Machine Removal FeesMarketper removal355.000%Per machineMarketper reinstallation888.000%Ticket Parking Machine Reinstallation on Existing FootingFull Costper re-installation355.000%Per machineFull Costper re-installation355.000%Per machineFull Costper re-instal					
Area 2Marketper hour4.2010%Ticket Parking Space Usage FeesApplications - 3 business days notice is recommendedAdministration FeeFull Costper application60.000%Administration FeeFull Costper application60.000%amendments and cancellations after initial applicationFull Costper application60.000%Use of Ticket Parking Space - per space or 6m of kerbFull Costper space,110.000%(Monday - Friday)Use of Ticket Parking Space - per space or 6m of kerbFull Costper space,75.000%Use of Ticket Parking Machine Removal/Relocation FeesMarketper application60.000%Administration FeeMarketper application60.000%Administration FeeMarketper relocation1,234.000%Ticket Parking Machine Removal FeesMarketper removal355.000%Per machineMarketper removal355.000%Ticket Parking Machine Reinstallation on Existing FootingFull Costper installation888.000%Per machineFull Costper tariff / per andiation355.000%Tariff ProgrammingFull Costper tariff / programming83.0010%Tariff Card ReplacementMarketper tariff / programming83.0010%		Markat	por bour	o 20	100/
Ticket Parking Space Usage Fees Applications - 3 business days notice is recommended Administration Fee Full Cost per application 60.00 0% Administration Fee - Full Cost per application 60.00 0% amendments and cancellations after initial application Full Cost per application 60.00 0% Use of Ticket Parking Space - per space or 6m of kerb Full Cost per day 110.00 0% Use of Ticket Parking Machine Removal/Relocation Fees Full Cost per application 60.00 0% Administration Fee Market per application 60.00 0% Ticket Parking Machine Removal /Relocation Fees Full Cost per relocation 1,234.00 0% Ticket Parking Machine Removal Fees Market per removal 355.00 0% Per machine Full Cost per installation 388.00 <					
Applications - 3 business days notice is recommendedAdministration FeeFull Costper application60.000%Administration Fee -mendments and cancellations after initial applicationFull Costper application60.000%Use of Ticket Parking Space - per space or 6m of kerbFull Costper space,110.000%(Monday - Friday)Use of Ticket Parking Space - per space or 6m of kerbFull Costper space,75.000%Use of Ticket Parking Space - per space or 6m of kerbFull Costper space,75.000%(Saturday, Sunday and Public Holidays)Full Costper application60.000%Ticket Parking Machine Removal/Relocation FeesMarketper application60.000%Administration Fee - amendments and cancellations after initial applicationFull Costper relocation1,234.000%Ticket Parking Machine Relocation FeesMarketper relocation1,234.000%Nicket Parking Machine Removal FeesMarketper removal355.000%Per machineMarketper removal355.000%Ticket Parking Machine Installation on New FootingPer relicostper re-installation355.000%Per machineFull Costper re-installation355.000%Ticket Parking Machine Reinstallation on Existing FootingFull Costper re-installation355.000%Per machineFull Costper tariff / programming83.0010%Text Parking Machine		Market	per nou	4.20	1070
Administration Fee Administration Fee - amendments and cancellations after initial application Use of Ticket Parking Space - per space or 6m of kerb (Monday - Friday) Use of Ticket Parking Space - per space or 6m of kerb (Saturday, Sunday and Public Holidays)Full Cost per space, per dayper space, per day110.00 0% 0% per dayTicket Parking Machine Removal/Relocation Fees Administration Fee - amendments and cancellations after initial applicationMarket per applicationper application 60.000% 0% 0%Ticket Parking Machine Removal/Relocation Fees Administration Fee - antial applicationMarket per applicationper application 60.000% 0% 0%Ticket Parking Machine Removal Fees Per machineMarket Per relocationper relocation 1,234.000% 0%Per machine Ticket Parking Machine Removal Fees Per machineFull Cost Per removalper removal 355.00355.000% 0%Per machine Ticket Parking Machine Reinstallation on New Footing Per machineFull Cost Per removalper reinstallation 355.00888.000% 0%Tariff Programming Per machineFull Cost Per re-installationset ass.000% 0%Tariff Card ReplacementMarket Per tariff / programmingper tariff / programming83.0010% 0%	Ticket Parking Space Usage Fees				
Administration Fee - amendments and cancellations after initial application Use of Ticket Parking Space - per space or 6m of kerb (Monday - Friday) Use of Ticket Parking Space - per space or 6m of kerb (Saturday, Sunday and Public Holidays)Full Cost per space, per dayper space, per day110.00 0% of per dayTicket Parking Space - per space or 6m of kerb (Saturday, Sunday and Public Holidays)Full Cost per space, per dayper space, per day75.000%Ticket Parking Machine Removal/Relocation Fees Administration Fee Administration Fee - amendments and cancellations after initial applicationMarket per replicationper replication 60.0060.00 0%Ticket Parking Machine Relocation Fees (Saturday, Sunday and Public Holidays)Market Per machineper relocation per application1,234.00 00%Ticket Parking Machine Relocation Fees Per machineMarket Per renovalper renoval 355.00355.00 0%Per machine Per machineMarket Full Costper renoval per renoval355.00 355.000%Tariff Programming Per machineFull Cost Per machineper re-installation888.00 355.000%Tariff Card ReplacementMarket Per tariff / programmingper tariff / programming83.00 10%					
amendments and cancellations after initial application Use of Ticket Parking Space - per space or 6m of kerb (Monday - Friday) Use of Ticket Parking Space - per space or 6m of kerb (Saturday, Sunday and Public Holidays)Full Cost per dayper space, per day110.00 0% 0%Ticket Parking Space - per space or 6m of kerb (Saturday, Sunday and Public Holidays)Full Cost per space, per dayper space, per day110.00 0%Ticket Parking Machine Removal/Relocation Fees Administration FeeMarket per applicationper application 60.000%Ticket Parking Machine Removal/Relocation FeesAdministration FeeMarket per application60.000%Ticket Parking Machine Relocation Fees (on new footing) Per machineMarket per relocation1,234.000%Ticket Parking Machine Removal Fees Per machineMarket per removal355.000%Ticket Parking Machine Reinstallation on New Footing Per machineFull Cost per installation888.000%Ticket Parking Machine Reinstallation on Existing Footing Per machineFull Cost per installation355.000%Tariff Programming Per machineFull Cost per tariff / programming83.0010%Tariff Card ReplacementMarket per tariff / programming83.0010%					
Use of Ticket Parking Space - per space or 6m of kerb (Monday - Friday) Use of Ticket Parking Space - per space or 6m of kerb (Saturday, Sunday and Public Holidays)Full Cost Per space, per dayper space, Per day75.000%Ticket Parking Machine Removal/Relocation Fees Administration Fee - amendments and cancellations after initial applicationMarket Per applicationper application 60.0060.00 0%Ticket Parking Machine Removal/Relocation Fees Administration Fee - amendments and cancellations after initial applicationMarket Per applicationper application 60.000%Ticket Parking Machine Relocation Fees (Net Parking Machine Removal Fees Per machineMarket Per renovalper relocation1,234.000%Ticket Parking Machine Removal Fees Per machineMarket Per removalper installation888.000%Ticket Parking Machine Removal Fees Per machineFull Cost Per installation on New Footing Per machineFull Cost Per installationper installation888.000%Ticket Parking Machine Reinstallation on Existing Footing Per machineFull Cost Per re-installation355.000%Tariff Programming Per machineMarket Per tariff / programmingper tariff / 83.0083.0010%		Full Cost	per application	60.00	0%
(Monday - Friday) Use of Ticket Parking Space - per space or 6m of kerb (Saturday, Sunday and Public Holidays)per dayper space, per day75.000%Ticket Parking Machine Removal/Relocation Fees Administration FeeMarket Per applicationper application60.000%Administration FeeMarket Per applicationper application60.000%Ticket Parking Machine Relocation Fees (Saturday, Machine Relocation Fees (on new footing) Per machineMarket Per relocationper relocation1,234.000%Ticket Parking Machine Removal Fees Per machineMarket Per removalper removal355.000%Ticket Parking Machine Reinstallation on New Footing Per machineFull Costper installation888.000%Ticket Parking Machine Reinstallation on Existing Footing Per machineFull Costper re-installation888.000%Ticket Parking Machine Reinstallation on Existing Footing Per machineFull Costper re-installation888.000%Ticket Parking Machine Reinstallation on Existing Footing Per machineFull Costper tariff / per re-installation83.0010%Tariff Card ReplacementMarketper tariff / programming83.0010%		Full Cost	per space	110.00	0%
Use of Ticket Parking Space - per space or 6m of kerb (Saturday, Sunday and Public Holidays)Full Cost per dayper space, per day75.000%Ticket Parking Machine Removal/Relocation FeesAdministration FeeMarketper application60.000%Administration Fee - amendments and cancellations after initial applicationFull Costper application60.000%Ticket Parking Machine Relocation Fees (Saturday, Sunday and Public Holidays)Marketper application60.000%Ticket Parking Machine Relocation Fees (Per machineMarketper relocation1,234.000%Ticket Parking Machine Removal Fees Per machineMarketper removal355.000%Ticket Parking Machine Reinstallation on New Footing Per machineFull Costper installation888.000%Ticket Parking Machine Reinstallation on Existing Footing Per machineFull Costper re-installation355.000%Tariff Programming Per machineFull Costper tariff / programming83.0010%Tariff Card ReplacementMarketper tariff / programming83.0010%		Full Cost		110.00	0 /0
(Saturday, Sunday and Public Holidays) per day Ticket Parking Machine Removal/Relocation Fees Market per application 60.00 0% Administration Fee amendments and cancellations after Full Cost per application 60.00 0% Administration Fee - amendments and cancellations after initial application Full Cost per application 60.00 0% Ticket Parking Machine Relocation Fees (on new footing) Per machine Market per relocation 1,234.00 0% Ticket Parking Machine Removal Fees Per machine Market per removal 355.00 0% Ticket Parking Machine Removal Fees Full Cost per installation 888.00 0% Ticket Parking Machine Reinstallation on New Footing Full Cost per installation 888.00 0% Ticket Parking Machine Reinstallation on Existing Footing Full Cost per re-installation 355.00 0% Tariff Programming Full Cost per tariff / per tariff / programming 83.00 10% Tariff Card Replacement Market per tariff / programming 83.00 10%	· · · · · · · · · · · · · · · · · · ·	Full Cost		75.00	0%
Administration FeeMarketper application60.000%Administration Fee - amendments and cancellations after initial applicationFull Costper application60.000%Ticket Parking Machine Relocation Fees (on new footing) Per machineMarketper relocation1,234.000%Ticket Parking Machine Removal Fees Per machineMarketper removal355.000%Ticket Parking Machine installation on New Footing Per machineFull Costper installation888.000%Ticket Parking Machine Reinstallation on Existing Footing Per machineFull Costper re-installation888.000%Tariff Programming Per machineMarketper tariff / programming83.0010%Tariff Card ReplacementMarketper tariff / programming83.0010%					
Administration FeeMarketper application60.000%Administration Fee - amendments and cancellations after initial applicationFull Costper application60.000%Ticket Parking Machine Relocation Fees (on new footing) Per machineMarketper relocation1,234.000%Ticket Parking Machine Removal Fees Per machineMarketper removal355.000%Ticket Parking Machine installation on New Footing Per machineFull Costper installation888.000%Ticket Parking Machine Reinstallation on Existing Footing Per machineFull Costper re-installation888.000%Tariff Programming Per machineMarketper tariff / programming83.0010%Tariff Card ReplacementMarketper tariff / programming83.0010%	Ticket Parking Machine Removal/Relocation Fees				
initial application Ticket Parking Machine Relocation Fees (on new footing) Per machine Ticket Parking Machine Removal Fees Per machine Per machine Per machine Per machine Per machine Reinstallation on New Footing Per machine Full Cost Per re-installation Statiff Programming Per machine Market Per tariff / state Market Per tariff / state State	-	Market	per application	60.00	0%
Ticket Parking Machine Relocation Fees (on new footing) Per machineMarketper relocation1,234.000%Ticket Parking Machine Removal Fees Per machineMarketper removal355.000%Ticket Parking Machine installation on New Footing Per machineMarketper removal355.000%Ticket Parking Machine Reinstallation on New Footing Per machineFull Costper installation888.000%Ticket Parking Machine Reinstallation on Existing Footing Per machineFull Costper re-installation355.000%Tariff Programming Per machineMarketper tariff / programming83.0010%Tariff Card ReplacementKardKard Replacement55.0010%	Administration Fee - amendments and cancellations after	Full Cost	per application	60.00	0%
Per machineMarketper relocation1,234.000%Ticket Parking Machine Removal FeesMarketper removal355.000%Per machineMarketper removal355.000%Ticket Parking Machine installation on New Footing Per machineFull Costper installation888.000%Ticket Parking Machine Reinstallation on Existing Footing Per machineFull Costper re-installation355.000%Tariff Programming Per machineFull Costper re-installation355.000%Tariff Card ReplacementMarketper tariff / programming83.0010%					
Ticket Parking Machine Removal FeesMarketper removal355.000%Per machineMarketper removal355.000%Ticket Parking Machine Installation on New Footing Per machineFull Costper installation888.000%Ticket Parking Machine Reinstallation on Existing Footing Per machineFull Costper re-installation885.000%Tariff Programming Per machineFull Costper re-installation355.000%Tariff Card ReplacementMarketper tariff / programming83.0010%				4 00 4 00	00/
Per machineMarketper removal355.000%Ticket Parking Machine installation on New Footing Per machineFull Costper installation888.000%Ticket Parking Machine Reinstallation on Existing Footing Per machineFull Costper re-installation355.000%Tariff Programming Per machineMarketper tariff / programming83.0010%Tariff Card ReplacementKeplacementKeplacementKeplacementKeplacement		Market	per relocation	1,234.00	0%
Ticket Parking Machine installation on New Footing Per machineFull Costper installation888.000%Ticket Parking Machine Reinstallation on Existing Footing Per machineFull Costper re-installation355.000%Tariff Programming Per machineMarketper tariff / programming83.0010%Tariff Card ReplacementExisting FootingFull CostPer tariff / programming10%	-	Market	per removal	355.00	0%
Per machineFull Costper installation888.000%Ticket Parking Machine Reinstallation on Existing Footing Per machineFull Costper re-installation355.000%Tariff Programming Per machineMarketper tariff / programming83.0010%Tariff Card ReplacementKetKetKetKetKet		Market	per removal	000.00	070
Ticket Parking Machine Reinstallation on Existing Footing Per machine Full Cost per re-installation 355.00 0% Tariff Programming Per machine Market per tariff / programming 83.00 10% Tariff Card Replacement Vertical Replacement Vertical Replacement Vertical Replacement Vertical Replacement		Full Cost	per installation	888.00	0%
Tariff Programming Per machine Market per tariff / 83.00 10% Tariff Card Replacement Frain Card Replacement Frain Card Replacement Frain Card Replacement	Ticket Parking Machine Reinstallation on Existing Footing		•		
Per machine Market per tariff / 83.00 10% Tariff Card Replacement Tariff Card Replacement Tariff Card Replacement Tariff Card Replacement	Per machine	Full Cost	per re-installation	355.00	0%
Per machine Market per tariff / 83.00 10% Tariff Card Replacement Tariff Card Replacement Tariff Card Replacement Tariff Card Replacement	Tariff Programming				
Tariff Card Replacement	Per machine	Market		83.00	10%
			programming		
	Tariff Card Replacement				
		Market	per replacement	36.00	10%

SCHEDULE OF FEES & 0	CHA <u>RG</u> E	S 2024/202 <u>5</u>		
Description	Pricing	Unit of	\$ Fee	GST
	Code	Measure		
CLEANSING & WASTE				
CLEANSING & WASTE - PLANT AND LABOUR				
Labour Hire				
Minimum Charge: 4 Hours. All plant must be operated by City of Sydney staff				
Supervisor	Market	per hour	65.00	10%
Supervisor (Nights & Weekends)	Market	per hour	107.00	10%
Supervisor (Public Holidays)	Market	per hour	160.00	10%
Operator	Market	per hour	59.00	10%
Operator (Nights and Weekends)	Market	per hour	84.00	10%
Operator (Public Holidays)	Market	per hour	125.00	10%
Plant Hire				
All plant must be operated by City of Sydney staff				
2 Tonne Tipper / Response Truck	Market	per 4 hours	273.00	10%
Road Sweeper	Market	per hour	375.00	10%
Garbage Compactor	Market	per hour	266.00	10%
Footway Sweeper	Market	per hour	231.00	10%
Stream Plant	Market	per 4 hours	273.00	10%
Mobile Garbage Bin - Hire 240L	Market	per bin	13.00	10%
Mobile Garbage Bin - Delivery and Retrieval per 15 240L Bin count	Market	per delivery	273.00	10%
Mobile Garbage Bin - Hire 660L	Market	per bin	34.00	10%
Mobile Garbage Bin - Hire 1100L	Market	per bin	45.00	10%
Mobile Garbage Bin - Delivery and Retrieval per 4 660L/1100L Bin count	Market	per delivery	273.00	10%
Skip Bin Hire	Market	per unit	2,103.00	10%
Other Charges				
Tipping Fees - General Waste	Full Cost	per tonne	Fee + GST	10%
Tipping Fees - Comingled Recycling	Full Cost	per tonne	Fee + GST	10%
Graffiti Removal (recovery of the City's costs)	Full Cost	per hour	Fee + GST	10%

SCHEDULE OF FEES & 0	CHA <u>RGE</u>	S 2024/ <u>2025</u>		
Description	Pricing Code	Unit of Measure	\$ Fee	GST
CLEANSING & WASTE				
DOMESTIC WASTE CHARGES Domestic Waste Management Annual Availability Charge (DWMAAC)				
<i>under section 496 of the Local Government Act 1993</i> Single Services				
Minimum Domestic Waste Charge (<120 litre red bin)	Full Cost	annual, per residual waste bin	335.00	0%
Domestic Waste Charge (120 litre red bin)	Full Cost	annual, per residual waste bin	509.00	0%
Domestic Waste Charge (240 litre red bin)	Full Cost	annual, per residual waste bin	1,024.00	0%
Domestic Waste Charge (360 litre red bin)	Full Cost	annual, per residual waste bin	1,533.00	0%
Domestic Waste Charge (660 litre red bin)	Full Cost	annual, per residual waste bin	2,557.00	0%
Domestic Waste Charge (1100 litre red bin)	Full Cost	annual, per residual waste bin	4,599.00	0%
 waste bin (red bin) capacity at the site, per week: Small: up to 80 litres Standard: 81 litres to 160 litres Large: 161 litres to 240 litres Extra Large: over 240 litres Where the City needs to increase the service size and/or collection frequency due to Work Health and Safety concerns, the small 1 x weekly collection charge will apply. This information is supplemental to the City's Statement of Revenue Policy (Rates), contained within the City's Operational Plan. 				
Small Domestic Waste Charge 1 x weekly	Full Cost	annual,	335.00	0%
Small Domestic Waste Charge 2 x weekly	Full Cost	per dwelling annual, per dwelling	386.00	0%
Small Domestic Waste Charge 3 x weekly	Full Cost	annual, per dwelling	426.00	0%
Standard Domestic Waste Charge 1 x weekly	Full Cost	annual, per dwelling	509.00	0%
Standard Domestic Waste Charge 2 x weekly	Full Cost	annual, per dwelling	552.00	0%
Standard Domestic Waste Charge 3 x weekly	Full Cost	annual, per dwelling	608.00	0%
Large Domestic Waste Charge 1 x weekly	Full Cost	annual, per dwelling	799.00	0%
Large Domestic Waste Charge 2 x weekly	Full Cost	annual, per dwelling	844.00	0%
Large Domestic Waste Charge 3 x weekly	Full Cost	annual, per dwelling	912.00	0%

SCHEDULE OF FEES & CHARGES 2024/2025						
Description	Pricing	Unit of	\$ Fee	GST		
CLEANSING & WASTE	Code	Measure				
DOMESTIC WASTE CHARGES						
Domestic Waste Management Annual Availability Charge						
(DWMAAC)						
under section 496 of the Local Government Act 1993						
Shared Services: Determined by the total domestic general						
waste bin (red bin) capacity at the site, per week:						
Small: up to 80 litres						
Standard: 81 litres to 160 litres						
Large: 161 litres to 240 litres						
Extra Large: over 240 litres						
Where the City needs to increase the service size and/or						
collection frequency due to Work Health and Safety concerns,						
the small 1 x weekly collection charge will apply.						
This information is supplemental to the City's Statement of Revenue Policy (Rates),						
contained within the City's Operational Plan.						
Extra Large Domestic Waste Charge 1 x weekly	Full Cost	annual,	1,024.00	0%		
		per dwelling				
Extra Large Domestic Waste Charge 2 x weekly	Full Cost	annual,	1,069.00	0%		
		per dwelling		• • •		
Extra Large Domestic Waste Charge 3 x weekly	Full Cost	annual,	1,115.00	0%		
		per dwelling				
Domestic Waste Charge, 7 day service area	Full Cost	annual.	544.00	0%		
		per dwelling				
STORMWATER MANAGEMENT SERVICE CHARGE						
Annual Charge Residential - Non-Strata	Full Cost	nor proporti	25.00	0%		
	Full Cost	per property per lot	23.00 12.50	0%		
Strata Lot within Residential building Business - Non-Strata	Full Cost	per 350m2 or	25.00	0%		
Dusiness - NUH-Slidla	Fuil Cost	per 350m2 or part thereof	20.00	0%		
Strata lot within non-residential building (proportion of	Full Cost	per lot	Fee	0%		
Business - Non Strata Charge - minimum charge of \$5.00)			1 66	070		

SCHEDULE OF FEES &	CHARGES	6 2024/ <u>2025</u>		
Description	Pricing	Unit of	\$ Fee	GST
CLEANSING & WASTE	Code	Measure		
RESOURCE RECOVERY - DOMESTIC WASTE SERVICE				
Mobile Garbage Bin (MGB) Replacement				
Charges include supply and delivery of the bin				
General Waste Bin (Red)				
50 litre bin	Market	per bin	110.00	0%
60 litre bin	Market	per bin	80.00	0%
70 litre bin	Market	per bin	162.00	0%
80 litre bin	Market	per bin	76.00	0%
120 litre bin	Market	, per bin	76.00	0%
240 litre bin	Market	, per bin	85.00	0%
360 litre bin	Market	per bin	136.00	0%
660 litre bin	Market	per bin	631.00	0%
1100 litre bin	Market	per bin	721.00	0%
Recycling Bin (Yellow)				
Recycling bin	Zero	per bin	-	0%
	2010			0,10
Organic Waste Bin (Green)				
Organic waste bin	Zero	per bin	-	0%
Food Scraps Bin				
Food Scraps Caddy	Partial Cost	per bin	10.00	0%
Food Scraps Bin - 70 litre	Partial Cost	-	145.00	0%
Repair of Mobile Garbage Bins (MGB)				
includes supply and replacement, and recycling of				
replaced part				
Lids				
up to 360 litre bin	Market	per bin /	31.00	0%
'		, repair incident		
660 litre bin	Market	per bin /	188.00	0%
		repair incident		
1100 litre bin	Market	per bin /	229.00	0%
		repair incident		
Wheels				
up to 360 litre bin	Partial Cost	per bin /	36.00	0%
	i uniui ooot	repair incident	00.00	0,0
660 litre bin	Partial Cost		68.00	0%
		repair incident		
1100 litre bin	Partial Cost		68.00	0%
		repair incident		

SCHEDULE OF FEES & CHARGES 2024/2025				
Description	Pricing	Unit of	\$ Fee	GST
	Code	Measure		
FILMING AND STILL PHOTOGRAPHY ON COUNCIL STREETS, PARKS AND OPEN SPACES				
Ultra Low Impact Filming ("News Crew Style") Generally less than 10 crew, 1 camera, sound and 1 light and not on the road, and no disruption to public access or services or parking requirements				
Application Fees				
Application Fee	Legislative	per booking	-	0%
Low Impact Filming 11-25 crew, minimal vehicles, minimal equipment/lighting, small unit base Application Fees				
Application Fee	Legislative	per booking	150.00	0%
Site Inspection	Legislative	per booking	150.00	0%
Late Application Fee	Full Cost	per booking	600.00	0%
Parking Fees Use of Ticket Parking (Monday - Friday) - per space or 6m of kerb	Market	per car space per day	95.00	0%
Use of Ticket Parking (Monday - Friday) - per space or 6m of kerb	Market	per car space per half day	47.50	0%
Use of Ticket Parking (Saturday - Sunday) - per space or 6m of kerb	Market	per car space per day	65.00	0%
Use of Ticket Parking (Saturday - Sunday) - per space or 6m of kerb	Market	per car space per half day	32.50	0%
Medium Impact Filming 26-50 crew, max 10 trucks, some equipment, unit base Application Fees				
Application Fee	Legislative	per booking	300.00	0%
Site Inspection	Legislative	per booking	150.00	0%
Late Application Fee	Full Cost	per booking	1,200.00	0%
Parking Fees				
Use of Ticket Parking (Monday - Friday) - per space or 6m of kerb	Market	per car space per day	95.00	0%
Use of Ticket Parking (Monday - Friday) - per space or 6m of kerb	Market	per car space per half day	47.50	0%
Use of Ticket Parking (Saturday - Sunday) - per space or 6m of kerb	Market	per car space per day	65.00	0%
Use of Ticket Parking (Saturday - Sunday) - per space or 6m of kerb	Market	per car space per half day	32.50	0%

SCHEDULE OF FEES &	CHARGE	S 202 <u>4/2025</u>		
Description	Pricing Code	Unit of Measure	\$ Fee	GST
FILMING				
FILMING AND STILL PHOTOGRAPHY ON COUNCIL				
STREETS, PARKS AND OPEN SPACES				
High Impact Filming				
More than 50 crew, more than 10 trucks, significant constructi extensive equipment, large unit base	on,			
Application Fees				
Application Fee	Legislative	per booking	500.00	0%
Site Inspection	Legislative	per booking	150.00	0%
Late Application Fee	Full Cost	per booking	2,000.00	0%
Parking Fees				
Fees are subject to negotiation.				
Use of Ticket Parking (Monday - Friday) -	Market	per car space	95.00	0%
per space or 6m of kerb		per day		
Use of Ticket Parking (Monday - Friday) -	Market	per car space	47.50	0%
per space or 6m of kerb		per half day		
Use of Ticket Parking (Saturday - Sunday) -	Market	per car space	65.00	0%
per space or 6m of kerb		per day		
Use of Ticket Parking (Saturday - Sunday) -	Market	per car space	32.50	0%
per space or 6m of kerb		per half day		
City of Sydney as a Tourist Destination				
When the production's primary purpose is to highlight the				
City of Sydney as a tourist destination				
Application Fees				
Application Fee	Zero	per booking	-	0%
Site Inspection	Zero	per booking	-	0%
Parking Fees				
Fees are subject to negotiation.				
Use of Ticket Parking (Monday - Friday) -	Market	per car space	95.00	0%
per space or 6m of kerb		per day	47.50	0.01
Use of Ticket Parking (Monday - Friday) -	Market	per car space	47.50	0%
per space or 6m of kerb		per half day		
Use of Ticket Parking (Saturday - Sunday) -	Market	per car space	65.00	0%
per space or 6m of kerb	Maulcat	per day	22 50	00/
Use of Ticket Parking (Saturday - Sunday) - per space or 6m of kerb	Market	per car space per half day	32.50	0%
		per nan day		
Registered Charity or Not for Profit Organisation				
When the production and applicant are a registered charity or				
not for profit organisation, and the primary purpose of the product of the improvement of or benefit to the City of Sudney commu				
is the improvement of or benefit to the City of Sydney commun Application Fees	my			
Application Fee	Zero	per booking	_	0%
Site Inspection Fee	Zero	per booking	-	0%
		1 5		
Parking Fees				
Fees are subject to negotiation. Use of Ticket Parking (Monday - Friday) -	Market		95.00	0%
per space or 6m of kerb	Market	per car space per day	95.00	070
Use of Ticket Parking (Monday - Friday) -	Market	per car space	47.50	0%
per space or 6m of kerb	maritot	per half day		0,0
Use of Ticket Parking (Saturday - Sunday) -	Market	per car space	65.00	0%
per space or 6m of kerb	INIGINEL	per day	00.00	0 /0
Use of Ticket Parking (Saturday - Sunday) -	Market	per car space	32.50	0%
per space or 6m of kerb		per half day		

Description FILMING	Pricing Code	Unit of Measure	\$ Fee	GST
FILMING		Weasure		
FILMING AND STILL PHOTOGRAPHY ON COUNCIL				
STREETS, PARKS AND OPEN SPACES Educational Institution				
When the production and application are by or on behalf of				
an educational institution relating directly to a course or				
curriculum based assignment, and solely for a				
non-commercial purpose				
Application Fees				
Application Fee	Zero	per booking	-	0%
Site Inspection Fee	Zero	per booking	-	0%
Parking Fees				
Fees are subject to negotiation.				
Use of Ticket Parking (Monday - Friday) -	Market	per car space	95.00	0%
per space or 6m of kerb	Market	per day	47.50	0%
Use of Ticket Parking (Monday - Friday) - per space or 6m of kerb	warket	per car space per half day	47.50	0%
			65.00	00/
Use of Ticket Parking (Saturday - Sunday) - per space or 6m of kerb	Market	per car space per day	65.00	0%
Use of Ticket Parking (Saturday - Sunday) -	Market	per car space	32.50	0%
per space per 6m of kerb		per half day		
Parking Fees (Filming on Private Property)				
When filming on private property only and				
parking is required				
Application Fees				
Parking Application Fee	Legislative	per booking	150.00	0%
Parking Application Fee (Late Application)	Full Cost	per booking	600.00	0%
Parking Fees				
Use of Ticket Parking (Monday - Friday) -	Market	per car space	95.00	0%
per space or 6m of kerb		per day		
Use of Ticket Parking (Monday - Friday) - per space or 6m of kerb	Market	per car space	47.50	0%
		per half day		
Use of Ticket Parking (Saturday - Sunday) -	Market	per car space	65.00	0%
per space or 6m of kerb Use of Ticket Parking (Saturday - Sunday) -	Market	per day per car space	32.50	0%
per space or 6m of kerb	Market	per half day	32.30	0 /0
		. ,		
Traffic Control Assessment Low (Partial Road Closure) (stop/slow traffic control on local	Legislative	por accossmont	100.00	0%
or Council managed road - Police consultation required)	Legislative	per assessment	100.00	0 /0
Medium (Partial Road Closure) (stop/slow traffic control	Legislative	per assessment	300.00	0%
on a multi-lane or state road -	0	•		
Police and RTA consultation required)				
Road Closure Fees for Filming and Photography				
These fees apply to all types of film productions				
Temporary Full or Partial Major Road Closure	Market	per block per day	1,100.00	0%
Temporary Full or Partial Minor Road Closure	Market	per block per day	550.00	0%
Miscellaneous Charges				
Miscellaneous Charges Site Supervision (Minimum 4 hour call out)	Market	per hour	80.00	10%
-	Market Market	per hour per hour	80.00 160.00	10% 0%

SCHEDULE OF FEES & (CHARGE	5 2024/202	5	
Description	Pricing Code	Unit of Measure	\$ Fee	GST
HIRE OF LANDMARK VENUES.				
OUTDOOR VENUES, AND MARKETS LANDMARK VENUES				
The City of Sydney offers several landmark venues for hire, for corporate functions, wedding receptions, live performances, exhibitions, film shoots and other events. These landmark venues are: Sydney Town Hall – Centennial Hall				
Lower Town Hall Customs House – Barnet Long Room Paddington Town Hall – Stapleton Hall				
Venue hire and associated charges relating to these venues are detailed in Appendix 1				
<u>OUTDOOR VENUES</u> Venue hire and associated charges relating to Outdoor Venues are detailed in the Civic Spaces / Sportsfields / Parks section of this Schedule of Fees and Charges				
MARKETS				
Ongoing Markets				
Venue Hire				
Registered Charity or NFP Operator - 10% of gross stall holder fees (new markets attract no fee for the first 12 months of operation)	Market	per booking	Fee + GST	10%
Commercial Operator - 20% of gross stall holder fees Security Deposit	Market Security Deposit	per booking per booking	Fee + GST Fee	10% 0%
Site Maintenance Fee				
Site Maintenance Fee - by negotiation	Market	per booking	Fee + GST	10%
PUBLIC LIABILITY INSURANCE (LANDMARK VENUES, OUTDOOR VENUES AND MARKETS) All parties hiring these types of Venues and Markets are required to provide proof of a \$10 million Public Liability Insurance policy before bookings can be confirmed. Individuals and small community groups unable to provide insurance cover, may make application to be covered under the City's Community Engagement Liability Policy at the following fee rates:				
Level 1				
Venue Booking Fees < \$450 excluding GST	Partial Cost	per booking	30.00	10%
Level 2 Venue Booking Fees between \$450 and \$1800 excluding GST	Partial Cost	per booking	110.00	10%
Level 3 Venue Booking Fees > \$1800 excluding GST	Partial Cost	per booking	225.00	10%

SCHEDULE OF FEES &	CHARGES	S 2024/2025		
Description	Pricing Code	Unit of Measure	\$ Fee	GST
PUBLIC LIABILITY INSURANCE				
(COMMUNITY AND LIBRARY VENUES) All parties hiring Community and Library Venues are				
required to provide proof of a \$10 million Public Liability				
Insurance policy before bookings are confirmed.				
Individuals and small community groups unable to provide				
insurance cover may apply to be covered under the City's				
Community Engagement Liability Policy, at the following fee rates:				
Fee - based on a set percentage of the venue booking fee	Partial Cost	per booking	10.00 %	10%
(excluding GST)				
COMMUNITY HALL HIRE				
DISCOUNTED HIRE RATES				
All Hirers				
15% discount may be applied for block bookings of	Partial Cost	per booking	Fee + GST	10%
seven or more days for eligible hirers, on application,				
and subject to availability.				
Community/Not for Profit Organisation/Social Enterprise				
50% Discount applies to standard hire fee. Further discounts	Partial Cost	per booking	Fee + GST	10%
may be available to community groups on application only				
(conditions apply)				
Self-Help Groups				
50% Discount applies to Community/Not for Profit	Partial Cost	per booking	Fee + GST	10%
organisations/Social Enterprise fee. Available to self-help and support groups on application only				
(conditions apply).				
Further discounts available to self-help groups on application				
Artistic Rehearsal				
Discounted rates are available for rehearsals at selected venues only. Conditions apply.				
Individual independent artist/creative practitioner				
Weekday rate per hour	Partial Cost	per hour	15.00	10%
Weekday evening, weekend and public holiday rate per hour	Partial Cost		18.00	10%
Group of independent artists/creative practitioners		-		
Weekday rate per hour	Partial Cost	per hour	20.00	10%
Weekday evening, weekend and public holiday rate per hour	Partial Cost	per hour	22.00	10%
Other Hirers				
Discounts available for rehearsals at selected venues -	Partial Cost	per booking	Fee + GST	10%
on application only (conditions apply)				

SCHEDULE OF FEES &	CHA <u>RGE</u>	ES 202 <u>4/2025</u>		
Description	Pricing Code	Unit of Measure	\$ Fee	GST
COMMUNITY HALL HIRE	oouc	measure		
STANDARD HIRE RATES				
Alexandria Town Hall, Redfern Town Hall, Glebe Town Hall,				
Erskineville Town Hall, Waterloo Town Hall Main Hall at all of the above venues (excluding Glebe Town Hal	I)			
Weekday rate per hour	Market	per hour	63.50	10%
Weekday evening, weekend and public holiday rate per hour	Market	per hour	95.50	10%
Weekday full day rate	Market	per day	382.00	10%
Weekend and public holiday full day rate	Market	per day	960.00	10%
Main Hall - Glebe Town Hall only				
Weekday rate per hour	Market	per hour	76.50	10%
Weekday evening, weekend and public holiday rate per hour	Market	per hour	115.00	10%
Weekday full day rate	Market	per day	461.00	10%
Weekend and public holiday full day rate	Market	per day	1,445.00	10%
Meeting Room (at all of the above venues)				
Weekday rate per hour	Market	per hour	38.00	10%
Weekday evening, weekend and public holiday rate per hour	Market	per hour	60.00	10%
Weekday full day rate	Market	per day	231.00	10%
Weekend and public holiday full day rate	Market	per day	600.00	10%
Small Hall (at all of the above venues)				
Weekday rate per hour	Market	per hour	55.00	10%
Weekday evening, weekend and public holiday rate per hour	Market	per hour	76.50	10%
Weekday full day rate	Market	per day	327.00	10%
Weekend and public holiday full day rate	Market	per day	768.00	10%
Chamber Hall A or B (half hall) - Glebe Town Hall only				
Weekday rate per hour	Market	per hour	47.50	10%
Weekday evening, weekend and public holiday rate per hour	Market	per hour	60.00	10%
Weekday full day rate	Market	per day	280.00	10%
Weekend and public holiday full day rate	Market	per day	590.00	10%
Abraham Mott Hall				
Weekday rate per hour	Market	per hour	63.50	10%
Weekday evening, weekend and public holiday rate per hour	Market	per hour	95.50	10%
Weekday full day rate	Market	per day	382.00	10%
Weekend and public holiday full day rate	Market	per day	960.00	10%
Peter Forsyth Auditorium				
Weekday rate per hour	Market	per hour	67.50	10%
Weekday evening, weekend and public holiday rate per hour	Market	per hour	73.50	10%
Weekday full day rate	Market	per day	405.00	10%
Weekend and public holiday full day rate	Market	per day	730.00	10%
Brown St, Newtown				
Weekday rate per hour	Market	per hour	55.00	10%
Weekday evening, weekend and public holiday rate per hour	Market	per hour	77.00	10%
Weekday full day rate	Market	per day	327.50	10%
Weekend and public holiday full day rate	Market	per day	768.00	10%
Benledi Community Room				
Weekday rate per hour	Market	per hour	55.00	10%
Weekday evening, weekend and public holiday rate per hour	Market	per hour	77.00	10%
Weekday full day rate	Market	per day	327.50	10%
Weekend and public holiday full day rate	Market	per day	768.00	10%

SCHEDULE OF FEES & CHARGES 2024/2025				
Description	Pricing Code	Unit of Measure	\$ Fee	GST
COMMUNITY HALL HIRE				
STANDARD HIRE RATES				
Sydney Park Pavilion (Alan Davidson Facility)				400/
Weekday rate per hour	Market	per hour	77.00	10%
Weekday evening, weekend and public holiday rate per hour	Market	per hour	150.00	10%
Weekday full day rate	Market	per booking	461.00	10%
Weekend and public holiday full day rate	Market	per booking	1,520.00	10%
Cliff Noble Centre, Booler Centre, Reg Murphy Centre, Abraham Mott Community Room, Harry Jensen Centre, Joseph Sargeant Centre, Redfern Oval Community Room, Mary McDonald Centre, Ron Williams Centre, St Helens Centre, Darlington Activity Centre				
Weekday rate per hour	Partial Cost	per hour	51.50	10%
Weekday evening, weekend and public holiday rate per hour	Partial Cost	per hour	56.00	10%
Weekday full day rate	Market	per day	305.00	10%
Weekend and public holiday full day rate	Market	per day	558.00	10%
The Rex Centre				
Weekday rate per hour	Market	per hour	63.50	10%
Weekday evening, weekend and public holiday rate per hour	Market	per hour	73.50	10%
Weekday full day rate	Market	per day	382.00	10%
Weekend and public holiday full day rate	Market	per day	728.00	10%
Tote Building Community Space Main Room and Community Spaces Weekday rate per hour	Market	per hour	51.50	10%
Weekday evening, weekend and public holiday rate per hour	Market	per hour	56.00	10%
Weekday full day rate	Market	per day	305.00	10%
Weekend and public holiday full day rate	Market	per day	558.00	10%
Meeting Rooms				
Weekday rate per hour	Market	per hour	26.50	10%
Weekday evening, weekend and public holiday rate per hour	Market	per hour	28.00	10%
Weekday full day rate	Market	per day	154.00	10%
Weekend and public holiday full day rate	Market	per day	279.00	10%
East Sydney Community Arts Centre				
Weekday rate per hour	Market	per hour	51.50	10%
Weekday evening, weekend and public holiday rate per hour	Market	per hour	56.00	10%
Weekday full day rate	Market	per day	305.00	10%
Weekend and public holiday full day rate	Market	per day	558.00	10%
Darlinghurst Community Space				
Weekday rate per hour	Market	per hour	51.50	10%
Weekday evening, weekend and public holiday rate per hour	Market	per hour	56.00	10%
Weekday full day rate	Market	per day	305.00	10%
Weekend and public holiday full day rate	Market	per day	558.00	10%
119 Redfern Street Redfern				
Weekday rate per hour	Market	per hour	51.50	10%
Weekday evening, weekend and public holiday rate per hour	Market	per hour	56.00	10%
Weekday full day rate	Market	per day	305.00	10%
Weekend and public holiday full day rate	Market	per day	558.00	10%
Community	Partial Cost	per booking	0.00 - 15.00	10%

SCHEDULE OF FEES & CHARGES 2024/2025				
Description	Pricing Code	Unit of Measure	\$ Fee	GST
COMMUNITY HALL HIRE		modouro		
STANDARD HIRE RATES				
Harold Park Tram Shed Community Space				
Weekday rate per hour	Market	per hour	76.50	10%
Weekday evening, weekend and public holiday rate per hour	Market	per hour	115.00	10%
Weekday full day rate	Market	per day	461.00	10%
Weekend and public holiday full day rate	Market	per day	1,445.00	10%
180 George St Sydney Community Space				
Weekday rate per hour	Market	per hour	63.50	10%
Weekday evening, weekend and public holiday rate per hour	Market	per hour	95.50	10%
Weekday full day rate	Market	per day	382.00	10%
Weekend and public holiday full day rate	Market	per day	960.00	10%
Robyn Kemmis Reserve Community Space				
Weekday rate per hour	Market	per hour	35.00	10%
Weekday evening, weekend and public holiday rate per hour	Market	per hour	53.00	10%
Weekday full day rate	Market	per day	215.00	10%
Weekend and public holiday full day rate	Market	per day	530.00	10%
Community	Partial Cost	per booking	0.00 - 15.00	10%
Sydney Park Cycling Centre				
Weekday rate per hour	Market	per hour	35.00	10%
Weekday evening, weekend and public holiday rate per hour	Market	per hour	53.00	10%
Weekday full day rate	Market	per day	215.00	10%
Weekend and public holiday full day rate	Market	per day	530.00	10%
Community	Partial Cost	per booking	0.00 - 15.00	10%
ADDITIONAL CHARGES Applies to all Community Halls Additional Charges Elections - Election Day surcharge	Full Cost	per election	1,400.00	10%
(charged in addition to the applicable daily rate)				
Cleaning - quoted upon request	Market	per booking	Fee + GST	10%
Security - quoted upon request	Market	per booking	Fee + GST	10%
Room set up - quoted upon request	Market	per booking	Fee + GST	10%
Weddings Surcharge (Fee plus 10%)	Market	per booking	Fee + GST	10%
Lighting Rig Operator (Glebe Town Hall only) - quoted upon request	Market	per booking	Fee + GST	10%
Additional Site Inspections (by appointment, subject to availability)	Full Cost	per booking	91.50	10%

SCHEDULE OF FEES &	CHARGE	S 2024/ <u>2025</u>		
Description	Pricing	Unit of	\$ Fee	GST
	Code	Measure		
Hire of Library as a venue Venue Hire				
Venue Hire - Commercial	Market	per hour	238.00	10%
Venue Hire - Community	Market	per hour	119.00	10%
	Markot	por nour	110.00	1070
Additional Charges				
Staff site supervision	Full Cost	per supervisor per hour	Fee + GST	10%
HIRE OF LIBRARY ROOMS				
Customs House Library, Green Square Library and				
Surry Hills Library				
Available during library opening hours only.				
Please note: the Barnet Long Room at Customs House is				
operated as a commercial venue, booked through				
the City's Venue Management unit.				
Venue hire rates are outlined for the Barnet Long Room are outlined in Appendix 1				
Room Hire				
Commercial	Market	per hour	68.00	10%
Community	Partial Cost	-	34.00	10%
Concession	Partial Cost	per hour	18.50	10%
Darling Square Library				
Available during library opening hours only.				
Room Hire - Level 1				
Idea Space - Half - Commercial	Market	per hour	58.00	10%
Idea Space - Half - Community Groups	Partial Cost	per hour	29.00	10%
Idea Space - Half - Concession	Partial Cost	per hour	18.50	10%
Idea Space - Full - Commercial	Market	per hour	102.00	10%
Idea Space - Full - Community Groups	Partial Cost	per hour	51.00	10%
Idea Space - Full - Concession	Partial Cost	per hour	31.00	10%
Additional Charges				
Additional Charges				
Security - quoted upon request	Market	per booking	Fee + GST	10%
AV Technician- quoted upon request, minimum 3 hours	Market	per booking	Fee + GST	10%
Cleaning Fee - applied if additional cleaning required	Full Cost	per clean	Fee + GST	10%
(recovery of the City's costs)		F		
Damage to equipment/furniture (recovery of the City's costs)	Full Cost	per repair	Fee + GST	10%
		-		

SCHEDULE OF FEES &	CHARGES	S 2024/2025		
Description	Pricing Code	Unit of Measure	\$ Fee	GST
RECREATION / COMMUNITY CENTRES				
ULTIMO COMMUNITY CENTRE				
Court Hire - Community				
Indoor 3/4 Court - Basketball / Netball / Badminton / Pickleball / Volleyball	Partial Cost	per hour	33.00	10%
Outdoor full court	Partial Cost	•	21.00	10%
Casual Court Use	Partial Cost	per person, per hire	0.00 - 7.00	10%
Table Tennis table hire	Partial Cost	per hour	0.00 - 15.00	10%
Court Hire - Standard				
Indoor 3/4 Court - Basketball / Netball / Badminton / Pickleball / Volleyball	Market	per hour	47.50	10%
Outdoor full court	Market	per hour	30.00	10%
Casual Court use	Market	per person, per hour	0.00 - 7.00	10%
Table Tennis table hire	Market	per hour	0.00 - 15.00	10%
Sports Competition				
Sports Competition	Market	per comp	607.00	10%
Sports Competition - Weekly Fee	Market	per week	61.00	10%
Community/Not for Profit groups - a 50% discount applies to the standard hire fee. Further discounts may be available to community groups on application only (conditions apply) Other Event Court Hire Other Event Court Hire - Indoor Court	Market	per hour	96.50	10%
Other Event Court Hire - Court Peak (12.00pm-2.00pm and 6.00pm-8.00pm Monday to Thursday) Other Event Court Hire - Outdoor Court	Full Cost Market	per hour per hour	263.00 94.50	10% 10%
Art/ Craft Room - Group hire rate Standard Rate	Market	per hour	44.00	10%
Littlebridge Hall Hire Standard Rate	Market	per hour	75.00	10%
Seminar Rooms 1 & 2 Standard Rate	Market	per hour	51.50	10%
Courtyard - Area 1 or Area 2 Area 1 and Area 2 can be hired separately or together. If both are hired together the fee is doubled. Standard Rate	Market	per area, per hour	43.50	10%
Equipment Hire and Sales Equipment Hire Equipment and Materials Sales (at market rate)	Partial Cost Market	each per item	0.00 - 200.00 Fee + GST	10% 10%
Additional Venue Hire Costs Additional Staffing	Full Cost	each	Fee + GST	10%

SCHEDULE OF FEES &	CHARGES	5 2024/2025		
Description	Pricing Code	Unit of Measure	\$ Fee	GST
RECREATION / COMMUNITY CENTRES				
REDFERN COMMUNITY CENTRE				
Centre Hire				4.00/
Community Rate - all spaces - on application, conditions apply	Partial Cost	per hour	0.00 - 32.00	10%
Meeting / Activity Room / Kitchen Standard	Dartial Coat	porbour	36.00	10%
Performance Space / Youth Space	Partial Cost	per noui	30.00	10 %
Standard	Partial Cost	per hour	61.00	10%
		pornou	01.00	1070
Additional Venue Hire Costs			F 00T	400/
Additional Staffing	Full Cost	each	Fee + GST	10%
PYRMONT COMMUNITY CENTRE For gymnasium fees, up to a 30% discount off standard rates may apply for specific marketing initiatives. Further discounts off standard rates may be offered on application.				
Gymnasium - Standard				
6 month membership	Market	each	361.50	10%
3 month membership	Market	each	208.50	10%
1 month membership	Market	each	89.50	10%
10 visit pass	Market	each	126.00	10%
Casual visit	Market	each	16.00	10%
Gymnasium - Community				
6 month membership	Partial Cost	each	107.50	10%
3 month membership	Partial Cost	each	62.00	10%
1 month membership	Partial Cost	each	27.00	10%
10 visit pass	Partial Cost	each	45.00	10%
Casual visit	Partial Cost	each	5.00	10%
Other Gymnasium Fees				
Fitness Assessment and Fitness Program	Partial Cost	each	0.00 - 55.00	10%
Court Hire - Standard	•••		~~~~~	400/
Maybanke Outdoor Full Court	Market	per hour	30.00	10%
Venue Hire				
Community/Not for Profit groups - a 50% discount applies to the standard hire fee. Further discounts may be available to community groups on application only (conditions apply)				
Community Hall (Ground Floor)				
Standard Rate	Market	per hour	61.00	10%
Community Room 1 (Ground Floor) Standard Rate	Market	per hour	36.00	10%
Community Room 2 (Unotoiro)				
Community Room 2 (Upstairs) Standard Rate	Market	per hour	51.50	10%
Community Room 3 (Upstairs) Standard Rate	Market	per hour	26.50	10%
Additional Venue Hire Costs				
Additional Staffing	Full Cost	each	Fee + GST	10%
Equipment Hire & Sales				
Equipment Hire Equipment and Materials Sales (at market rate)	Partial Cost Market	each each	0.00 - 60.00 Fee + GST	10% 10%

SCHEDULE OF FEES &	CHARGES	S 2024/2025		
Description	Pricing Code	Unit of Measure	\$ Fee	GST
RECREATION / COMMUNITY CENTRES	0000	measure		
JUANITA NIELSEN CENTRE (WOOLLOOMOOLOO)				
For gymnasium fees, up to a 30% discount off standard rates				
may apply for specific marketing initiatives. Further discounts				
off standard rates may be offered on application.				
Gymnasium - Standard	Mankat		201 50	100/
6 month membership	Market Market	per person	361.50	10%
3 month membership	Market Market	per person	208.50	10%
1 month membership	Market	per person	89.50	10% 10%
10 Visit Pass	Market	per person	126.00 16.00	10%
Casual visit	Market	per visit	16.00	10%
Gymnasium - Community				
6 month membership	Partial Cost	per person	107.50	10%
3 month membership	Partial Cost	per person	62.00	10%
1 month membership	Partial Cost	per person	27.00	10%
10 Visit Pass	Partial Cost	per person	45.00	10%
Casual visit	Partial Cost	per visit	5.00	10%
Gymnasium - Off Peak				
6 month membership	Partial Cost	per person	179.50	10%
3 month membership	Partial Cost	per person	105.00	10%
1 month membership	Partial Cost	per person	44.00	10%
Other Gymnasium Fees				
Fitness Assessment and Fitness Program	Partial Cost	each	0.00 - 55.00	10%
Equipment Hire and Sales				
Equipment Hire	Partial Cost	each	0.00 - 60.00	10%
Equipment and Materials Sales (at market rates)	Market	each	Fee + GST	10%
Venue Hire				
Community/Not for Profit groups - a 50% discount applies				
to the standard hire fee. Further discounts may be available				
to community groups on application only (conditions apply)				
Community Hall/Community Room 1	Partial Cost		61.00	10%
Community Room 2	Partial Cost		26.50	10%
Consultation Room	Partial Cost	•	20.00	10%
Consultation Room 1/2 Day rate (4 hrs)		per half day	70.00	10%
Consultation Room Full Day rate (8 hrs)	Partial Cost	per day	115.00	10%
Additional Venue Hire Costs				
Additional AV Hire	Full Cost	per booking	100.00	10%
Additional Staffing	Full Cost	per hour	Fee + GST	10%
Application Fee - Special Events				
e.g. weddings, birthday parties, funerals, kitchen mobile units				
Application Fee - commercial and private users	Full Cost	per event	235.00	10%
Additional Charges				
Cleaning Fee	Market	per booking	Fee + GST	10%
Security Fee - quoted upon request	Market	per booking	Fee + GST	10%
Room set up - quoted upon request	Market	per booking	Fee + GST	10%
Commercial Kitchen surcharge (fee + 25%)	Market	per booking	Fee + GST	10%

Description	Pricing Code	Unit of Measure	\$ Fee	GS ⁻
ECREATION / COMMUNITY CENTRES	0040	modouro		
ING GEORGE V RECREATION CENTRE				
For gymnasium fees, up to a 30% discount off standard rates				
may apply for specific marketing initiatives. Further discounts				
off standard rates may be offered on application.				
Gymnasium - Standard				
Ezypay - 12 month (52 weeks)		per fortnight	39.00	10
12 month membership	Market	each	826.00	10
6 month membership	Market	each	444.00	10
3 month membership	Market	each	237.50	10
Ezypay - non-contract	Market	per fortnight	48.50	109
20 visit pass	Market	each	299.50	10
Casual visit	Market	each	17.50	10
7 day pass	Market	each	42.50	10
Gymnasium - Community				
12 month membership	Partial Cost	each	206.50	10
Ezypay - non-contract	Partial Cost	per fortnight	14.50	10
6 month membership	Partial Cost	each	107.50	10
Casual visit	Partial Cost	each	5.00	10
20 visit pass	Partial Cost	each	93.00	10
7 day pass	Partial Cost	each	12.50	10
3 month membership	Partial Cost	each	62.00	109
Other Gymnasium Fees				
Personal Trainer/Medical Practitioner Fee - Individual	Market	per fortnight	372.00	10
Introductory Offer - first 3 visits (within 14 days of first visit)	Zero	each	-	10
Membership Cancellation fee - as per terms & conditions	Partial Cost		Fee + GST	10
Off-Peak Group Gym Hire (minimum 15 persons)	Market	per person	10.00	10
Court Hire - Standard				
Community/Not for Profit Organisation/Social Enterprise -				
a 50% discount applies to standard hire fees.				
Further discounts may be available to community groups				
on application only (conditions apply).				
Indoor full court	Market	per hour	85.50	10
Outdoor full court - Futsal	Market	per hour	64.00	10
Casual court use	Market	per person,	0.00 - 7.00	10
		per hour		
Other Event Court Hire - Indoor Court	Market	per hour	132.00	10
Other Event Court Hire - Court Peak (11.30am - 2.30pm &	Full Cost	per hour	263.00	109
5.30pm - 10.30pm Mon to Fri, 9.00am - 1.00pm Sat)				
Other Event Court Hire - Outdoor Court	Market	per hour	95.00	10
Sports Competitions				

SCHEDULE OF FEES &	CHARGES	S 2024/20 <u>25</u>		
Description	Pricing	Unit of	\$ Fee	GST
	Code	Measure		
RECREATION / COMMUNITY CENTRES				
KING GEORGE V RECREATION CENTRE				
Venue Hire				
Community Room - Standard	Market	per hour	60.00	10%
Community Room - Community Group	Partial Cost	per hour	30.00	10%
Fitness Centre Exercise Floor - Standard	Market	per hour	80.50	10%
Fitness Centre Exercise Floor - Community Group	Market	per hour	40.00	10%
Additional Venue Hire Costs				
Additional Staffing	Full Cost	each	Fee + GST	10%
Equipment Hire and Sales				
Shower use (non program users)	Partial Cost	per use	0.00 - 3.00	10%
Equipment Hire	Partial Cost	each	0.00 - 60.00	10%
Equipment and Materials Sales (at market rates)	Market	per Item	Fee + GST	10%
FILMING AND EVENTS AT COMMUNITY FACILITIES				
COMMERCIAL FILMING/PHOTOSHOOTS				
Additional venue hire rates apply.				
Refer to required facility for applicable rates				
Recreation, Activity and Community Centre				
Filming Charges				
Application Fee	Legislative	per booking	300.00	0%
Site Inspection Fee	Full Cost	per booking	150.00	0%
Late Application Fee	Full Cost	per booking	1,200.00	0%
ADDITIONAL CHARGES AT COMMUNITY FACILITIES				
ADDITIONAL CHARGES				
Promotional and Advertising Events at Community Facilitie	S			
Application Fee - commercial and private users	Full Cost	per event	233.00	10%
Site Inspection Fee	Full Cost	per booking	176.00	10%
Late Application Fee	Full Cost	per booking	1,095.00	10%
Additional Venue Hire Costs at all Community Facilities				
Applies to all centres				
Staffing out of hours	Full Cost	each	Fee + GST	10%
Elections - Election Day surcharge (charged in addition to the applicable daily rate)	Full Cost	per election	1,394.00	10%

SCHEDULE OF FEES & CHARGES 2024/2025				
Description	Pricing Code	Unit of Measure	\$ Fee	GST
CITY LEISURE FACILITIES				
Definitions related to City Leisure Facilities fees and charge	s can be found at <i>i</i>	Appendix 3.		
INDOOR AQUATIC FACILITIES Cook & Phillip Park Pool, Ian Thorpe Aquatic Centre and				
Gunyama Park Aquatic & Recreation Centre				
Pool Entry				
Casual Entry				
Adults	Market	each	8.80	10%
Concession	Partial Cost	each	6.60	10%
Families				
Family (2 adult, 2 children)	Market	per group	21.90	10%
Additional family member - adult	Market	each	8.80	10%
Additional family member - child	Market	each	5.70	10%
Swim/Steam/Sauna				
Adult	Market	each	17.00	10%
Concession	Partial Cost	each	13.00	10%
Swim/Steam/Sauna Multi Visit Pass (10 visit)				
Adult	Market	per pass	155.00	10%
Concession	Partial Cost	per pass	115.00	10%
Spectator				
All ages	Partial Cost	each	4.10	10%
City Access Card				
Aquatic	Partial Cost	each	2.00	10%
Multi Visit Pass (10 Visit)	Partial Cost		20.00	10%
Hydro Class	Partial Cost		4.00	10%
Swimming Club	Partial Cost	each	2.00	10%
Gym	Partial Cost	each	5.50	10%
Fitness Class	Partial Cost	each	5.50	10%
Swimming Lesson	Partial Cost	each	4.00	0%
360 Go (Multi Visit Passes 20 visit)				
Adult	Market	per pass	142.50	10%
Concession	Partial Cost	per pass	107.40	10%
360 Family Package				
Standard	Partial Cost	per fortnight	105.30	10%
Concession		per fortnight	79.00	10%
360 Pro Swim only Membership				
Unlimited swimming only				
Joining Fee	Partial Cost	each	55.80	10%
Joining Fee (Concession)	Partial Cost	each	41.80	10%
Adult	Market	per fortnight	40.30	10%
Concession	Partial Cost	per fortnight	30.10	10%
Other Fees				
Course - Provide First Aid	Market	each	120.80	10%
Course - Provide CPR	Market	each	13.40	10%
Card/Band Replacement	Partial Cost		13.40	10%
Schools (nus Lano Hiro)				
Schools (plus Lane Hire) DEC program LGA public schools only (no lane hire)	Partial Cost	each	2.00	10%
Teacher supervised lesson	Partial Cost		5.00	10%
Centre supervised lesson	Partial Cost		9.60	10%
			0.00	

SCHEDULE OF FEES & CHARGES 2024/2025				
Description	Pricing Code	Unit of Measure	\$ Fee	GST
CITY LEISURE FACILITIES				
Definitions related to City Leisure Facilities fees and charges ca	n be found at <i>i</i>	Appendix 3.		
INDOOR AQUATIC FACILITIES				
Cook & Phillip Park Pool, Ian Thorpe Aquatic Centre and				
Gunyama Park Aquatic & Recreation Centre				
Lane Hire - Community (plus pool entry) 25 metre	Dortial Coat	por lopo/br	15.50	10%
50 metre	Partial Cost	per lane/hr	22.20	10%
Carnival Booking Fee (refundable) - maximum 6 lanes	Security	per booking	280.30	0%
Carnival Booking Fee (refundable) - maximum o fanes	Deposit	per booking	200.30	0 78
Lane Hire - Commercial (plus pool entry)				
25 metre	Partial Cost	per lane/hr	22.20	10%
50 metre	Partial Cost	per lane/hr	44.90	10%
Program Pool (part of)	Partial Cost	per lane/hr	52.10	10%
Hydrotherapy Pool	Partial Cost	per hr	245.70	10%
Aquatic Programs				
Aquarobics classes	Market	per class	22.00	10%
Aquarobics Seniors	Market	per class	16.40	10%
Aquarobic Multi (10 visit pass)	Partial Cost	per pass	197.90	10%
Aquarobic Concession Multi (10 visit pass)	Partial Cost	per pass	148.40	10%
Aqua Natal (2 sessions per week x 8 weeks)	Market	each	230.00	10%
Aqua Natal - Non Members (2 sessions per week x 8 weeks)	Market	each	290.00	10%
Hydrotherapy (Aquatic Therapy) Classes				
Adult	Partial Cost	per 45 mins	21.50	10%
Concession		per 45 mins	16.10	10%
Exercise Physiologist Services				
NDIS - Exercise Physiologist	Partial Cost	per 60 mins	166.20	10%
NDIS - Personal Training		per 60 mins	62.50	10%
·				
Department of Veterans Affairs		per 60 mins	72.30	10%
Chronic Disease GP Management Plans and Team Care Arrangements Program	Partial Cost	per 60 mins	59.90	10%
Private Session via Care Plans	Partial Cost	per 60 mins	91.40	10%
Workcover		, per 60 mins	120.80	10%
Private Session via Private Health Insurance		, per 60 mins	91.40	10%
Lockers (2 hours)				
Small	Partial Cost	per locker	2.00	10%
Large	Partial Cost		3.00	10%
Learn to Swim (Direct Debit and up front payment entions)				
Learn to Swim (Direct Debit and up-front payment options) 1st child	Market	per fortnight	44.90	0%
2nd child		per fortnight	44.90	0%
3rd child		per fortnight	42.30	0%
		per iorungni	40.30	U 70
Private Lessons				
Individual	Market	per 30 mins	62.00	0%
Double Private	Market	per 30 mins	90.30	0%
Swim Champs	Partial Cost	per 30 mins	8.80	0%

SCHEDULE OF FEES	Pricing	Unit of	\$ Fee	GS
escription	Code	Measure	φ ree	63
ITY LEISURE FACILITIES				
Definitions related to City Leisure Facilities fees and charges	s can be found at A	Appendix 3.		
NDOOR AQUATIC FACILITIES				
Cook & Phillip Park Pool, Ian Thorpe Aquatic Centre and Gunyama Park Aquatic & Recreation Centre				
Squads				
Casual Squad	Market	per hr	18.10	10%
Junior Dolphins Swimfit	Market Market	per fortnight per entry	52.70 18.10	10% 10%
	Market	perentry	10.10	107
Squad Fees - offered as fortnightly		c	00.70	4.00
Bronze (minimum 2 sessions per week)	Market	per fortnight	68.70	10%
Silver (minimum 4 sessions per week)	Market	per fortnight	83.60	10%
Gold (minimum 6 sessions per week)	Market	per fortnight	91.40	10%
Platinum Squad (minimum 6 sessions per week)	Market Market	per fortnight	92.90 51.60	10% 10%
Blue Squad (minimum 4 sessions per week)	Market	per fortnight	51.00	10%
360 Pro Health & Fitness Memberships				
Discounts may apply for specific promotions or campaigns				
Membership Packages				
Joining Fees (includes assessment and exercise program)				
Joining Fee	Partial Cost		55.80	10%
Joining Fee (Concession)	Partial Cost	each	41.80	10%
Standard Package				
Standard Package - Flexi Term	Market	per fortnight	64.50	10%
12 Plus + Package	Market	per fortnight	48.50	10%
Teen Gym				
Fee	Partial Cost	per fortnight	30.50	10%
Concession Package				
Fee	Partial Cost	per fortnight	41.80	10%
Corporate Package				
Rates are negotiated based on maintaining a minimum	Market	per fortnight	Fee + GST	10%
number of memberships or casual attendances	Market	per fortingne		107
Health and Fitness				
Casual	Market	each	24.80	10%
Concession	Partial Cost	each	18.60	10%
Personal Training				
Single Session (60 mins)	Market	each	109.40	10%
Personal Training Multi Visit Passes				
Single Session (60 mins x 6 pack)	Market	per pass	547.00	10%
Personal Training Package (Direct Debit membership)				
1 Session per week (60 mins)	Market	per fortnight	189.90	10%
2 Sessions per week (60 mins)	Market	per fortnight	347.70	10%
Fitness Programs				
12 weeks (24 sessions) - Member	Market	each	372.70	10%
12 weeks (24 sessions) - non-member	Market	each	497.70	10%
Creche				
	Partial Cost	per hour	5.60	10%
Members		•	10.10	10%
Members Non-members	Partial Cost	per nour	10.10	107
Non-members	Partial Cost	per nour	10.10	10 /
	Partial Cost Market	per nour each	9.10	10%

SCHEDULE OF FEES & (CHARGES	6 202 <u>4/2025</u>		
Description	Pricing Code	Unit of Measure	\$ Fee	GST
CITY LEISURE FACILITIES				
Definitions related to City Leisure Facilities fees and charges car	h be found at <i>i</i>	Appendix 3.		
INDOOR AQUATIC FACILITIES				
Cook & Phillip Park Pool, Ian Thorpe Aquatic Centre and				
Gunyama Park Aquatic & Recreation Centre				
Match Fees, including player registration (up to 15 players) Soccer	Market	each	1,007.70	10%
Netball	Market	each	1,007.70	10%
Volleyball	Market	each	1,007.70	10%
Mixed Basketball	Market	each	1,007.70	10%
Men's Basketball	Market	each	1,007.70	10%
			.,	
Court Hire				
Full Court	Market	per hr or part	49.00	10%
Half Court	Market	per hr or part	24.80	10%
Meeting Room Hire (Ian Thorpe Aquatic Centre only) The meeting room has a maximum capacity of eight. Audio-visual facilities are not included in the hire fee.				
Community Rate	Partial Cost	per hr	18.60	10%
Commercial Rate	Market	per hr	37.70	10%
Birthday Parties				
Catered (includes entry for supervising adult)	Partial Cost	per person	44.90	10%
Non Catered (includes entry for supervising adult)	Partial Cost	per person	27.90	10%
Car Parking (Ian Thorpe Aquatic)				
Lost Card Fee	Partial Cost	each	55.00	10%
1/2 hr - 1 hr	Partial Cost	per 1/2 hr	3.50	10%
1 hr - 1.5 hrs	Partial Cost	-	4.80	10%
1.5 hrs - 2 hrs	Partial Cost	per 1/2 hr	8.00	10%
2 hrs - 2.5 hrs	Partial Cost	per 1/2 hr	14.00	10%
2.5 hrs - 3 hrs	Partial Cost	per 1/2 hr	16.50	10%
3 hrs - 3.5 hrs	Partial Cost	per 1/2 hr	19.00	10%
All Day Rate	Partial Cost	per day	55.00	10%
Car Parking (Gunyama Park Aquatic & Recreation) Paying customers of the centre are entitled to	Partial Cost	per visit	Fee + GST	10%
a 40% discount on their parking meter costs when parking at designated meters				
Commercial Filming				
Filming charges apply as per Filming on Council Streets, Parks and Open Space				
Additional Venue Hire Rates - by negotiation	Market	per hour	Fee	0%
Booking Cancellation Fee - Less than 7 days prior to booking - 100% of hire fee	Market	per hour	Fee + GST	10%
Booking Cancellation Fee - More than 7 days prior to booking - no cancellation fee	Zero	per hour	Fee + GST	10%

SCHEDULE OF FEES & CHARGES 2024/2025				
Description	Pricing Code	Unit of Measure	\$ Fee	GST
CITY LEISURE FACILITIES				
Definitions related to City Leisure Facilities fees and charges of	an be found at <i>i</i>	Appendix 3.		
OUTDOOR AQUATIC FACILITIES Andrew (Boy) Charlton Pool, Prince Alfred Park Pool and				
Victoria Park Pool				
Pool Entry				
Casual Entry				
Adult	Market	each	7.70	10%
Concession	Partial Cost	each	5.60	10%
Families				
Family (2 Adults/2 Children)	Partial Cost	each	21.00	10%
Additional Family Member - adult	Partial Cost		7.70	10%
Additional Family Member - concession	Partial Cost	each	5.60	10%
City Access Card				
Aquatic	Partial Cost		2.00	10%
Multi Visit Pass (10 Visit)	Partial Cost		20.00	10%
Swimming Club	Partial Cost		2.00	10%
Gym Fitness Class	Partial Cost Partial Cost		5.50 5.50	10% 10%
Swimming Lesson	Partial Cost Partial Cost		4.00	0%
-		Cuon	4.00	070
Spectator	Partial Cost	oach	4.10	10%
All ages	Faitial Cost	each	4.10	10 /6
360 Go (Multi-Visit Passes - 20 visit) Adult	Market	por pooo	123.90	10%
Concession	Partial Cost	per pass	92.90	10%
		por puee	02.00	1070
360 Family Package			405.00	400/
Standard Concession		per fortnight per fortnight	105.30 79.00	10% 10%
	Fartial Cost	per iorunigni	79.00	1076
360 Active Swim only Membership				
Unlimited access to all outdoor swimming pools (swim only)				400/
Joining Fee Joining Fee Concession	Market Partial Cost	each	55.80	10%
Adult	Market	each each /	41.80 25.80	10% 10%
Addit	Market	per fortnight	20.00	1070
Concession	Partial Cost		19.30	10%
		per fortnight		
Schools (plus Lane Hire)				
DEC program LGA public schools only (no lane hire)	Partial Cost	each	2.00	10%
Teacher Supervised Lesson	Partial Cost	each	5.00	10%
Instructor Supervised Lesson	Partial Cost	each	9.60	10%
Lane Hire (plus entry fee)				
Community	Partial Cost	per lane / hr	22.50	10%
Commercial	Market	, per lane / hr	44.90	10%
Carnival Booking Fee (refundable) - maximum 6 lanes	Security Deposit	per booking	271.00	0%
Aquatic Programs				
Aquarobics classes	Market	per class	22.00	10%
Aquarobic Multi (10 visit pass)	Market	per pass	197.90	10%
Aquarobic Concession Multi (10 visit pass)	Partial Cost	per class	148.40	10%

SCHEDULE OF FEES & CHARGES 2024/2025				
Description	Pricing Code	Unit of Measure	\$ Fee	GST
CITY LEISURE FACILITIES				
Definitions related to City Leisure Facilities fees and charges of	an be found at <i>i</i>	Appendix 3.		
OUTDOOR AQUATIC FACILITIES				
Andrew (Boy) Charlton Pool, Prince Alfred Park Pool and				
Victoria Park Pool				
Learn to Swim			44.00	0.01
1st Child	Market	per fortnight	44.90	0%
2nd Child		per fortnight	42.30	0%
3rd Child		per fortnight	40.30	0%
Private Lesson - Individual	Market	per 30 min	62.00	0%
Swim Squad				
Swim Squad				
Casual	Market	each	18.10	10%
Biathlon				
Member	Market	each	24.00	10%
Non-Member	Market	each	28.50	10%
260 Active Health & Eitness Membershine				
360 Active Health & Fitness Memberships				
Discounts may apply for specific promotions or campaigns 360 Active Health & Fitness Membership Packages				
Joining Fee (includes assessment and exercise program)	Market	each	55.80	10%
Joining Fee Concession	Partial Cost		41.80	10%
Adult	Market	per fortnight	45.90	10%
Concession	Partial Cost		34.40	10%
Adult 12 Plus + Package	Market	per fortnight	34.10	10%
Health & Fitness		p =	• • • • •	
Casual				
Adult	Market	each	21.70	10%
Concession	Partial Cost	each	16.20	10%
Personal Training				
Single Session (60 mins)	Market	each	109.50	10%
Personal Training Multi Visit Passes				
Single Session (60 mins x 10 pack)	Market	per pass	862.40	10%
Personal Training Package (Direct Debit membership)				
1 Session per week (60 mins)	Market	per fortnight	189.90	10%
2 Sessions per week (60 mins)	Market	per fortnight	347.70	10%
Fitness Programs				
12 weeks (24 sessions) - Member	Market	each	372.20	10%
12 weeks (24 sessions) - Non-Member	Market	each	497.10	10%
Andrew (Boy) Charlton Pool - Room Hire				
Community Rate - per hour	Partial Cost	per hour	41.80	10%
Commercial Rate - half day (1 to 4 hrs)		per half day	679.40	10%
Commercial Rate - full day (4 to 8 hrs)	Partial Cost	• •	1,007.70	10%
Artistic Rehearsal Rates		· •	·	
Discounted rates are available for rehearsals,				
to independent artist(s) or creative practitioners.				
Please refer to discounted hire rates listed under				
Community Hall Hire.				
Artistic Rehearsal Rate	Partial Cost	per hour	Fee	10%

SCHEDULE OF FEES &	CHARGES	S 202 <u>4/2025</u>				
Description	Pricing Code	Unit of Measure	\$ Fee	GST		
<u>CITY LEISURE FACILITIES</u> Definitions related to City Leisure Facilities fees and charges ca	an be found at ,	Appendix 3.				
OUTDOOR AQUATIC FACILITIES						
Andrew (Boy) Charlton Pool, Prince Alfred Park Pool and Victoria Park Pool						
Lockers (2 hours) Small	Partial Cost	per locker	2.00	10%		
Large	Partial Cost	-	3.00	10%		
Birthday Parties						
Catered (includes entry for supervising adult)	Partial Cost		44.90	10%		
Non Catered (includes entry for supervising adult)	Partial Cost	per person	27.90	10%		
Other Fees						
Card/Band replacement	Partial Cost		13.40	10%		
Swim Certificate	Partial Cost	each	28.40	10%		
Commercial Filming/ Photo shoots						
Filming charges apply as per Filming on Council Streets, Parks and Open Space						
Additional Venue Hire Rates by negotiation	Market	per hour	Fee	0%		
RUSHCUTTERS BAY PARK TENNIS COURTS & KIOSK						
Casual Court Hire						
Day						
Adult	Market	per hour	29.40	10%		
Concession	Partial Cost	•	22.00 7.50	10% 10%		
City Access Card Holder	Partial Cost	pernoui	7.50	1070		
Evening, Weekend, Public Holidays						
Adult	Market	per hour	36.10	10%		
Concession	Partial Cost	•	26.80	10%		
City Access Card Holder	Partial Cost	per nour	7.50	10%		
Reg Bartley Grandstand - Room Hire						
Meeting Room - Community hourly rate	Partial Cost	per hour	17.00	10%		
(minimum booking: 3 hours)			04 50	400/		
Meeting Room - Commercial hourly rate	Market	per hour	31.50	10%		
Community Room - Community hourly rate (minimum booking: 3 hours)	Partial Cost	per hour	28.40	10%		
Community Room - Commercial daily rate	Market	per hour	52.70	10%		
Meeting Room - Community daily rate (8 hours duration)	Partial Cost	per day	95.20	10%		
Meeting Room - Commercial daily rate (8 hours duration)	Market	per day	126.00	10%		
Community Room - Community daily rate (8 hours duration)	Partial Cost	per day	155.40	10%		
Community Room - Commercial daily rate (8 hours duration)	Market	per day	213.70	10%		
	Coourity		50.40	00/		
Security Deposit (refundable)	Security Deposit	each	59.40	0%		
Artistic Rehearsal Rates						
Discounted rates are available for rehearsals,						
to independent artist(s) or creative practitioners.						
Please refer to discounted hire rates listed under Community Hall Hire.						
Artistic Rehearsal Rate	Partial Cost	per hour	Fee	10%		
		F	100	.070		

SCHEDULE OF FEES & CHARGES 2024/2025				
Description	Pricing Code	Unit of Measure	\$ Fee	GST
CITY LEISURE FACILITIES				
Definitions related to City Leisure Facilities fees and charges c	an be found at <i>i</i>	Appendix 3.		
PRINCE ALFRED PARK TENNIS COURTS				
Casual Court Hire				
Discounts may apply for memberships and promotions				
Day				
Adult	Market	per hour	29.40	10%
Concession	Partial Cost	•	22.00	10%
City Access Card Holder	Partial Cost	per hour	7.50	10%
Evening, Weekend, Public Holidays				
Adult	Market	per hour	36.10	10%
Concession	Partial Cost	per hour	26.80	10%
City Access Card Holder	Partial Cost	per hour	7.50	10%
Coronation Centre Community Room				
Community Group	Partial Cost	per hour	41.00	10%
Commercial Hire	Market	per hour	81.60	10%
Artistic Rehearsal Rates				
Discounted rates are available for rehearsals.				
to independent artist(s) or creative practitioners.				
Please refer to discounted hire rates listed under				
Community Hall Hire.				
Artistic Rehearsal Rate	Partial Cost	per hour	Fee	10%
ALEXANDRIA PARK TENNIS COURTS				
Casual Court Hire				
Day				
Adult	Market	per hour	29.40	10%
Concession	Partial Cost		23.40	10%
City Access Card Holder	Partial Cost		7.50	10%
		pornoui	1.00	1070
Evening, Weekend, Public Holidays				
Adult	Market	per hour	36.10	10%
Concession	Partial Cost	per hour	26.80	10%
City Access Card Holder	Partial Cost	per hour	7.50	10%
BEACONSFIELD PARK TENNIS COURTS				
Casual Court Hire				
Day				
Adult	Market	per hour	29.40	10%
Concession	Partial Cost		22.00	10%
City Access Card Holder	Partial Cost		7.50	10%
Evening, Weekend, Public Holidays				
Adult	Market	per hour	36.10	10%
Concession	Partial Cost	-	26.80	10%
City Access Card Holder	Partial Cost		7.50	10%
		F 31 11 0 01	1.00	10,0

SCHEDULE OF FEES &	CHARGES	6 2024/202 <u>5</u>		
Description	Pricing	Unit of	\$ Fee	GST
CITY LEISURE FACILITIES	Code	Measure		
Definitions related to City Leisure Facilities fees and charges ca	n he found at a	Annendix 3		
ST JAMES PARK TENNIS COURTS		ippondix o.		
Casual Court Hire				
Day				
Adult	Market	per hour	29.40	10%
Concession	Partial Cost	per hour	22.00	10%
City Access Card Holder	Partial Cost	per hour	7.50	10%
Evening, Weekend, Public Holidays				
Adult	Market	per hour	36.10	10%
Concession	Partial Cost	•	26.80	10%
City Access Card Holder	Partial Cost	per hour	7.50	10%
TURRUWUL PARK TENNIS COURTS				
Casual Court Hire				
Day				
Adult	Market	per hour	29.40	10%
Concession	Partial Cost	•	22.00	10%
City Access Card Holder	Partial Cost	per hour	7.50	10%
Evening, Weekend, Public Holidays				
Adult	Market	per hour	36.10	10%
Concession	Partial Cost	per hour	26.80	10%
City Access Card Holder	Partial Cost	per hour	7.50	10%
CYCLING				
Cycling Programs				
Adult Cycling/Bike Maintenance Course	Partial Cost	per person	25.00	10%
Guided Rides Program	Partial Cost	per person	20.00	10%
T-shirts - Adult	Partial Cost		30.00	10%
T-shirts - Children	Partial Cost	per item	20.00	10%
Bike Hire Charge at cycling events	Partial Cost	per item	20.00	10%

SCHEDULE OF FEES & 0	CHARGES	6 2024 <u>/2025</u>		
Description	Pricing Code	Unit of Measure	\$ Fee	GST
CITY LEISURE FACILITIES				
Definitions related to City Leisure Facilities fees and charges car	h be found at /	Appendix 3.		
PERRY PARK RECREATION CENTRE				
Court Hire				
Basketball, netball, volleyball, futsal, badminton, pickleball, mult	ti-sports			
Casual Entry				
(minimum: 30 minutes)	-			
Standard	Partial Cost		7.00	10%
City Access Card (Student)	Partial Cost		3.50	10%
Standard - 10 visit pass	Partial Cost	each	65.00	10%
Casual Court Hire - Full Court				
Standard	Market	per hour	86.40	10%
Concession	Partial Cost	per hour	64.80	10%
Court Hire Rate - Regular Booking	Partial Cost	per hour	77.80	10%
Casual Court Hire - Half Court			47.00	400/
Standard	Market	per hour	47.80	10%
Concession	Partial Cost	per nour	35.90	10%
Badminton and Pickleball Court Hire - Full Court				
Standard	Market	per hour	24.20	10%
Concession	Partial Cost	per hour	18.20	10%
Futsal International Court Hire - Full Court Both a hire fee and a set-up/pack down fee apply				
Standard	Market	per hour	172.80	10%
Set-up/pack-down	Market	per hour	Fee + GST	10%
Spectator seating relocation	Market	per hour	Fee + GST	10%
Venue Hire				
Community / Not for Profit groups - a 50% discount applies				
Meeting Room - Standard	Market	per hour	55.00	10%
-				
Event Hire			000.00	
Full Courts - during sports competition time	Market	per hour	263.30	10%
	Marilaat	per court	400.00	400/
Full Courts - Other	Market	per hour	132.20	10%
		per court		
Additional Court / Venue / Event Hire Charges				
Deposit (Refundable)	Security Deposit	per event	Fee	0%
Cleaning	Market	per event / booking	Fee + GST	10%
Advertising - internal hanging of banner (minimum 5 hours)	Market	per event	579.70	10%
Staff - minimum of 2 staff (outside of advertised opening times)	Full Cost	per hour	Fee + GST	10%
Equipment Hire	Partial Cost	each	0.60 - 25.00	10%
Showcourt seating - Set-up/pack-down fee	Market	per hour	Fee + GST	10%

SCHEDULE OF FEES &	CHARGES	S 2024/2 <u>025</u>		
Description	Pricing Code	Unit of Measure	\$ Fee	GST
CITY LEISURE FACILITIES				
Definitions related to City Leisure Facilities fees and charges ca	n be found at <i>i</i>	Appendix 3.		
PERRY PARK RECREATION CENTRE				
City Run Programs Sports Competitions				
Senior	Market	per round	94.50	10%
		, per team		
Junior	Market	per round per team	79.00	10%
City Run Programs and Events				
Program / Event	Partial Cost	per session	Fee + GST	10%
Other				
Kiosk and merchandise				
Kiosk sales	Market	each	Fee + GST	10%
Merchandise sales	Market	each	Fee + GST	10%
CIVIC SPACES / SPORTS FIELDS / PARKS				
CIVIC SPACES (INCLUDES FOOTPATH / PEDESTRIANISED				
STREET SECTIONS) - HIRE CHARGES				
See Appendix 2 for list of Civic Spaces.				
Promotional Events, Concerts, Festivals and One-Off Markets				
Recurring Markets	Market	per month per location	Fee + GST	10%
Commercial and Private Users				
Commercial and Private Users	Market	per hour per location	380.00	10%
Commercial and Private Users - Local	Market	by negotiation	Fee + GST	10%
(applies to promotions, activations and				
events produced by an existing business				
within 50 metres of their business address)	Market	by possibilition	Fee + GST	10%
Bump-in/Bump-out Fee	Market	by negotiation	ree + GST	10%
Non-Commercial Users				
Non Commercial and Community Users (applies to Registered NFP Organisations, Charities, Public Schools, Government Agencies conducting non-commercial activities, and Non-Commercial Community Applicants)	Zero	per hour per location	-	10%
Non-commercial, informative or artistic installations and activities	Zero	per hour per location	-	10%
Other Event Types				
Events using greater than 50% of the publicly available space on the site, ancillary spaces to an anchor venue or	Market	by negotiation	Fee + GST	10%
commercially ticketed/restricted				
Product Sampling (excluding Pitt Street Mall)				
Sampling as stand-alone activity or primary purpose	Market	per hour per location	800.00	10%
Rallies, Marches, Commemoration and Memorial Services				
All User categories	Zero	per hour per location	-	10%

SCHEDULE OF FEES & 0	CHA <u>RG</u> E	S 2024/202 <u>5</u>		
Description	Pricing Code	Unit of Measure	\$ Fee	GST
CIVIC SPACES / SPORTS FIELDS / PARKS	0000	Medsure		
CIVIC SPACES (INCLUDES FOOTPATH / PEDESTRIANISED				
STREET SECTIONS) - HIRE CHARGES				
Civic Spaces - Additional Charges				
(all user categories & event types)				
Martin Place	Markat	waw day (F F00 00	100/
Martin Place - commercial events of 3 days or longer duration	Market	per day	5,590.00 Fee + GST	10%
Raising and lowering of Martin Place Amphitheatre stage roof outside business hours (fee based on contractor's charge)	Full Cost	by quotation	Fee + GST	10%
Raising and lowering of Martin Place Amphitheatre stage roof during business hours (fee based on contractor's charge)	Full Cost	by quotation	Fee + GST	10%
Pitt St Mall				
Corporate Promotions - Pitt Street Mall	Market	per hour	800.00	10%
Pitt Street Mall - commercial events of 3 days or more duration	Market	per day	8,000.00	10%
Pitt Street Mall - Sampling as stand-alone activity or	Market	per hour	1,300.00	10%
primary purpose		per location		
Other Booking Types				
Frontline Health Services	Zero	per hour	-	10%
		per location		
Other Fees				
Overnight Holding Fee	Market	per 12 hours	700.00	10%
		per location		
Other Event Equipment and Structures				
Use of unbranded barricades for crowd management	Zero	per hour	_	10%
at the City's request		F		
Free-standing triffid signs, light boxes or floor decals	Market	per day	20.00	10%
to promote community events		per location		
Free-standing ticket boxes/booths for community events	Market	per day	75.00	10%
		per location		
Event Supervision				
On-Site Event Staff (minimum 4 hour call out)	Market	per hour	67.50	10%
``````````````````````````````````````		per person		
Site Supervision (minimum 4 hour call out)	Market	per hour	80.00	10%
		per person		

SCHEDULE OF FEES &	CHA <u>RGE</u>	S 2024/2025		
Description	Pricing	Unit of	\$ Fee	GST
CIVIC SPACES / SPORTS FIELDS / PARKS	Code	Measure		
ICONIC PARKS - HIRE CHARGES				
(Sports not permitted in Iconic Parks. See Appendix 2 for list of I	lconic Parks)	1		
Promotional Events, Concerts, Festivals and	,			
One-Off Markets				
Landmark Event of State Significance				
Landmark Event of State Significance	Market	by negotiation	Fee + GST	10%
Commercial and Private Users				
Commercial and Private Users	Market	per hour	325.00	10%
		per location		
Bump-in/Bump-out Fee	Market	by negotiation	Fee + GST	10%
Non-Commercial Users				
Non Commercial and Community Users (applies to	Zero	per hour	-	10%
Registered NFP Organisations, Charities, Public Schools,		per location		
Government Agencies conducting non-commercial activities,				
and Non-Commercial Community Applicants)	-			100/
Non-commercial, informative or artistic installations and activities	Zero	per hour per location	-	10%
and activities		periocation		
Other Event Types				
Events using greater than 50% of the publicly available space	Market	by negotiation	Fee + GST	10%
on the site, ancillary spaces to an anchor venue or commercially ticketed/restricted				
Other Event Equipment and Structures				
Free-standing triffid signs, light boxes or floor decals	Market	per day	20.00	10%
to promote community events Free-standing ticket boxes/booths for community events	Market	per location per day	75.00	10%
Pree-standing licket boxes/bootins for community events	IVIAINEL	per location	75.00	10 /0
		Per		
Major Ticketed Events				
Defined as events which are commercial, fenced and				
ticketed, with attendees of 5,000 or more at any one time	Market	per event day	4,500.00	10%
Event Hire Day Fee Bump-in/Bump-out Fee	Market	per event day per bump-in /	4,500.00	10%
	Market	bump-out day	4,000.00	1070
Commission on box office ticket sale receipts	Market	per occasion	Fee %	% 10%
(calculated as a flat percentage of receipts)				
Product Sampling				
Sampling as stand-alone activity or primary purpose	Market	per hour	800.00	10%
	Markot	per location	000.00	1070
Rallies, Marches, Commemoration and Memorial Services	7	norberr		400/
All User categories	Zero	per hour per location	-	10%

SCHEDULE OF FEES & CHARGES 2024/2025					
Description	Pricing Code	Unit of Measure	\$ Fee	GST	
CIVIC SPACES / SPORTS FIELDS / PARKS					
ICONIC PARKS - HIRE CHARGES					
(Sports not permitted in Iconic Parks. See Appendix 2 for list o	f Iconic Parks)				
Iconic Parks - Additional Charges					
(all user categories & event types)					
Hyde Park North					
Hyde Park North	Market	per hour	540.00	10%	
Other Booking Types					
Ceremonies, Proposals, and Other Non-Event Uses	Market	per 3 hour block	830.00	10%	
Frontline Health Services	Zero	per occasion	-	10%	
Other Fees					
Overnight Holding Fee	Market	per 12 hours per location	550.00	10%	
Event Supervision					
On-Site Event Staff (minimum 4 hour call out)	Market	per hour per person	67.50	10%	

SCHEDULE OF FEES & CHARGES 2024/2025					
Description	Pricing Code	Unit of Measure	\$ Fee	GST	
CIVIC SPACES / SPORTS FIELDS / PARKS					
NEIGHBOURHOOD PARKS - HIRE CHARGES	for list of Ma	ighbourbood Dorko)			
(Sports not permitted in Neighbourhood Parks. See Appendix 2 Promotional Events, Concerts, Festivals and	TOT IIST OF NE	ligribournood Parks)			
One-Off Markets Landmark Event of State Significance					
Landmark Event of State Significance	Market	by negotiation	Fee + GST	10%	
Commercial and Private Users					
Commercial and Private Users	Market	per hour per location	227.00	10%	
Bump-in/Bump-out Fee	Market	by negotiation	Fee + GST	10%	
Non-Commercial Users	_				
Non Commercial and Community Users (applies to Registered NFP Organisations, Charities, Public Schools, Government Agencies conducting non-commercial activities, and Non-Commercial Community Applicants)	Zero	per hour per location	-	10%	
Non-commercial, informative or artistic installations and activities	Zero	per hour per location	-	10%	
Other Event Types Events using greater than 50% of the publicly available space on the site, ancillary spaces to an anchor venue or commercially ticketed/restricted	Market	by negotiation	Fee + GST	10%	
Other Event Equipment and Structures Free-standing triffid signs, light boxes or floor decals to promote community events	Market	per day per location	20.00	10%	
Product Sampling					
Sampling as stand-alone activity or primary purpose	Market	per hour per location	800.00	10%	
Rallies, Marches, Commemoration and Memorial Services All User categories	Zero	per hour per location	-	10%	
Neighbourhood Parks - Additional Charges (all user categories & event types) Other Booking Types					
Ceremonies, Proposals and Other Non-Event Uses Frontline Health Services	Market Zero	per 3 hour block per occasion	425.00 -	10% 10%	
Other Fees					
Overnight Holding Fee	Market	per 12 hours per location	340.00	10%	
Event Supervision On-Site Event Staff (minimum 4 hour call out)	Market	per hour	67.50	10%	

SCHEDULE OF FEES & CHARGES 2024/2025					
Description	Pricing Code	Unit of Measure	\$ Fee	GST	
CIVIC SPACES / SPORTS FIELDS / PARKS					
POCKET PARKS - HIRE CHARGES					
(Sports, Rallies etc not permitted in Pocket Parks. See Appendix 2 for list of Pocket Parks)					
Promotional Events, Concerts, Festivals and					
One-Off Markets					
All User categories	Market	by negotiation	Fee + GST	10%	
Other Event Types					
Events using greater than 50% of the publicly available space on the site, ancillary spaces to an anchor venue or commercially ticketed/restricted	Market	by negotiation	Fee + GST	10%	
Pocket Parks - Additional Charges					
(all user categories & event types)					
Other Booking Types					
Ceremonies, Proposals and Other Non-Event Uses	Market	per 3 hour block	425.00	10%	
Frontline Health Services	Zero	per occasion	-	10%	
Other Fees					
Overnight Holding Fee	Market	by negotiation	Fee + GST	10%	
Event Supervision					
On-Site Event Staff (minimum 4 hour call out)	Market	per hour per person	67.50	10%	

SCHEDULE OF FEES &	CHARGE	S 2024/2025		
Description	Pricing Code	Unit of Measure	\$ Fee	GST
CIVIC SPACES / SPORTS FIELDS / PARKS				
LEVEL A SPORTING FIELDS				
See Appendix 2 for list of Level A Sporting Fields.				
Casual Sport Booking				
Weekdays Commercial and Private Users	Market	per hour	88.00	10%
Public Schools in the City of Sydney local government area	Zero	per hour	-	10%
Registered NFP Organisations, Charities, and Other Schools	Partial Cost	•	64.00	10%
Weekends				
Commercial and Private Users	Market	per hour	98.00	10%
Public Schools in the City of Sydney local government area	Zero	per hour	-	10%
Registered NFP Organisations, Charities, and Other Schools	Partial Cost	per hour	74.00	10%
<b>Seasonal Sport Bookings</b> Weekdays				
Commercial and Private Users	Market	per hour	49.00	10%
Public Schools in the City of Sydney local government area	Zero	per hour	-	10%
Registered NFP Organisations, Charities and Other Schools	Partial Cost	•	35.00	10%
Weekends				
Commercial and Private Users	Market	per hour	55.00	10%
Public Schools in the City of Sydney local government area Registered NFP Organisations, Charities, and Other Schools	Zero Bartial Cost	per hour	- 40.00	10% 10%
Registered NEF Organisations, Chantles, and Other Schools	Partial Cost	pernou	40.00	10 /0
LEVEL B SPORTING FIELDS				
See Appendix 2 for list of Level B Sporting Fields.				
Casual Sport Booking Weekdays				
Commercial and Private Users	Market	per hour	52.00	10%
Public Schools in the City of Sydney local government area	Zero	per hour	-	10%
Registered NFP Organisations, Charities, and Other Schools	Partial Cost	•	37.00	10%
Weekends				
Commercial and Private Users	Market	per hour	56.00	10%
Public Schools in the City of Sydney local government area	Zero	per hour	-	10%
Registered NFP Organisations, Charities, and Other Schools	Partial Cost	per hour	42.00	10%
Seasonal Sport Bookings Weekdays				
Commercial and Private Users	Market	per hour	28.00	10%
Public Schools in the City of Sydney local government area	Zero	per hour	-	10%
Registered NFP Organisations, Charities, and Other Schools	Partial Cost	-	21.00	10%
Weekends				
Commercial and Private Users	Market	per hour	31.00	10%
Public Schools in the City of Sydney local government area	Zero	per hour	-	10%
Registered NFP Organisations, Charities, and Other Schools	Partial Cost	per hour	24.00	10%

SCHEDULE OF FEES &	CHARGES	6 2024/ <u>2025</u>		
Description	Pricing Code	Unit of Measure	\$ Fee	GST
CIVIC SPACES / SPORTS FIELDS / PARKS		mododio		
SYNTHETIC SPORTING FIELDS				
Gunyama Park				
Hire - Full Field				
Non-Commercial (Registered Not For Profit Organisations)	Market	per hour	186.20	10%
Off Peak (before 4pm)	Market	per hour	104.30	10%
Commercial	Market	per hour	358.10	10%
Seasonal Booking - 25% discount on normal hire rate	Market	per hour	Fee + GST	10%
Hire - Schools Use (Full Field)				
Schools within the City of Sydney local government area - school term sport	Zero	per hour	-	10%
Schools outside the City of Sydney local government area - school term sport	Partial Cost	per hour	101.20	10%
School Carnival/Tournament - weekday 9am - 3pm	Partial Cost	per hour	101.20	10%
Cancellation Fees				
Cancellation Fees - greater than 4 weeks (10% of hire deposit)	Partial Cost	per event / booking	Fee + GST	10%
Cancellation Fees - less than 4 weeks (50% of hire deposit)	Partial Cost	per event / booking	Fee + GST	10%
Cancellation Fees - less than 7 days (100% of hire deposit)	Partial Cost	-	Fee + GST	10%
Administration Fees		0		
Security Deposit	Security Deposit	per event / booking	558.60	0%
Room Hire				
Studio 1 - Commercial	Market	per hour	49.60	10%
Studio 1 - Community	Market	per hour	32.50	10%
Studio 2 - Commercial	Market	per hour	49.60	10%
Studio 2 - Community	Market	per hour	32.50	10%
Studio 2 & 3 - Community	Market	per hour	42.60	10%
Studio 2 & 3 - Commercial	Market	per hour	65.60	10%
Meeting Room 1 - Commercial (AV available, cap of 12)	Market	per hour	49.60	10%
Meeting Room 1 - Community (AV available, cap of 12)	Market	per hour	23.70	10%
Meeting Room 2 - Commercial (AV available, cap of 8)	Market	per hour	37.70	10%
Meeting Room 2 - Community (AV available, cap of 8)	Market	per hour	18.60	10%

SCHEDULE OF FEES & CHARGES 2024/2025					
Description	Pricing Code	Unit of Measure	\$ Fee	GST	
CIVIC SPACES / SPORTS FIELDS / PARKS					
SYNTHETIC SPORTING FIELDS					
Gunyama Park					
Hire - Events/Hire Costs (Full Field)					
Programs Additional Field Time - Non-Commercial	Market	per hour	92.40	10%	
(55% of hire fee)	Market		32.40	1070	
Events					
Event Field Hire - Standard	Market	per hour	172.80	10%	
Event Field Hire - Commercial	Market	per hour	360.60	10%	
Bump in / Bump out	Market	per hour	Fee + GST	10%	
Parties					
Party - non catered	Market	per person	19.10	10%	
(minimum of 10 people, 1 hour field time)		per hour			
Additional Staff	Full Cost	per hour	Fee + GST	10%	
Additional Field Time - Off Peak (55% of hire fee)	Market	per hour	57.30	10%	
Party Deposit (to be paid on confirmation of the party. The deposit is deducted from the balance of the party fees)	Market	per event / booking	112.00	10%	
Cancellation Fees					
Cancellation Fees < 1 week	Market	per event /	Fee + GST	10%	
(100% deposit)		booking			
Administration Fees					
Event Administration Fee (includes event hirer pre-event	Market	per hour	Fee + GST	10%	
orientation, event plan & WHS induction meetings and post event inspection. Performed by site staff managing event)					
Sports Competitions and Programs					
Sports Competitions					
Senior (upfront lump sum payment accepted)	Market	per round per team	78.50	10%	
Junior	Market	per round	64.00	10%	
		per team			
Sports Competitions Team Deposit (to be paid on entering	Market	per team	279.30	10%	
a team into competition. The deposit is deducted from		per comp			
the balance of competition fees)			E . 00T	400/	
Cancellation Fees - less than 1 week (100% of deposit)	Market	per team per comp	Fee + GST	10%	
Programs					
Centre Run School Programming -	Partial Cost	per person	15.00	10%	
during school terms and school hours	i unual ococ	per hour	10.00	1070	
Children Term Program - after school hours	Partial Cost	-	15.00	10%	
School Holiday Programming	Partial Cost	per person	15.00	10%	
Group (16 years and over) - sport program	Partial Cost		10.80	10%	
	<b>_</b> /· · =	per hour			
Concession Group	Partial Cost	per person per hour	8.20	10%	

SCHEDULE OF FEES & CHARGES 2024/2025					
Description	Pricing Code	Unit of Measure	\$ Fee	GST	
CIVIC SPACES / SPORTS FIELDS / PARKS					
SYNTHETIC SPORTING FIELDS					
Getiela Synthetic Sportsfield					
Hire - Full Field	NA - vla - 4		400.00	400/	
Non-Commercial (Registered Not for Profit Organisations)	Market Market	per hour	186.20 104.30	10% 10%	
School Holiday Hire (before 6pm on weekdays) Commercial	Market	per hour per hour	358.10	10%	
Seasonal Booking (Non-Commercial)	Market	per hour	139.70	10 %	
Seasonal booking (Non-Commercial)	Market	per nou	155.70	1070	
Hire - Schools Use (Full Field)					
Schools within the City of Sydney local government area - school term sport	Zero	per hour	-	10%	
Schools outside the City of Sydney local government area - school term sport	Market	per hour	101.20	10%	
Hire - Events/Hire Costs (Full Field)					
Event Field Hire - Standard	Market	per hour	172.80	10%	
Event Field Hire - Commercial	Market	per hour	360.60	10%	
Events Field Hire - during sports competition time	Market	per hour	Fee + GST	10%	
Bump in / Bump out	Market	per hour	Fee + GST	10%	
Additional Event/Booking Hire Costs					
Security Deposit (refundable)	Security Deposit	per event / booking	Fee	0%	
Cleaning	Market	per event / booking	Fee + GST	10%	
Sports Competitions and Programs					
Sports Competitions					
Senior - quarter field	Market	per team per round	78.50	10%	
Senior - half field	Market	per team per round	98.00	10%	
Senior - full field	Market	per team per round	165.00	10%	
Junior - quarter field	Market	per team per round	70.00	10%	
Junior - half field	Market	per team per round	88.00	10%	
Junior - full field	Market	per team per round	148.50	10%	
Programs					
Program / Event	Partial Cost	per person per hour	Fee + GST	10%	
School Holiday Programming	Partial Cost	per person per hour	Fee + GST	10%	

SCHEDULE OF FEES & CHARGES 2024/2025					
Description	Pricing Code	Unit of Measure	\$ Fee	GST	
CIVIC SPACES / SPORTS FIELDS / PARKS					
SYNTHETIC SPORTING FIELDS Perry Park Synthetic Sportsfield Hire - Full Field					
Non-Commercial (Registered Not for Profit Organisations)	Market	per hour	186.20	10%	
School Holiday Hire (before 6pm on weekdays)	Market	per hour	104.30	10%	
Commercial	Market	, per hour	358.10	10%	
Seasonal Booking (Non-Commercial)	Market	per hour	139.70	10%	
Hire - Schools Use (Full Field) Schools within the City of Sydney local government area -	Zero	per hour	-	10%	
school term sport Schools outside the City of Sydney local government area - school term sport	Market	per hour	101.20	10%	
Hire - Events/Hire Costs (Full Field)					
Event Field Hire - Standard	Market	per hour	172.80	10%	
Event Field Hire - Commercial	Market	, per hour	360.60	10%	
Event Field Hire - during sports competition time	Market	per hour	Fee + GST	10%	
Bump-in/Bump-out	Market	per hour	Fee + GST	10%	
Additional Event/Booking Hire Costs					
Security Deposit (refundable)	Security	per event /	Fee	0%	
Cleaning	Deposit Market	booking per event / booking	Fee + GST	10%	
		booking			
Sports Competitions and Programs					
Sports Competitions	Markat	nortoom	78.50	100/	
Senior - quarter field	Market	per team per round	70.50	10%	
Senior - half field	Market	per team per round	98.00	10%	
Senior - full field	Market	per team per round	165.00	10%	
Junior - quarter field	Market	per team per round	70.00	10%	
Junior - half field	Market	per team per round	88.00	10%	
Junior - full field	Market	per team per round	148.50	10%	
Programs					
Program / Event	Market	per person per hour	Fee + GST	10%	
School Holiday Programming	Market	per person per hour	Fee + GST	10%	
The Crescent Synthetic Sportsfield Hire - Full Field					
Commercial and Private Users	Market	per hour	171.00	10%	
Non-Commercial (Registered Not For Profit Organisations, Charities)	Partial Cost		87.50	10%	
Hire - Schools Use (Full Field) Schools within the City of Sydney local government area	Zero	per hour	_	10%	
		P.C		.070	
Seasonal Sport Bookings Non-Commercial (Registered Not For Profit Organisations, Charities)	Partial Cost	per hour	65.50	10%	

SCHEDULE OF FEES &	CHARGE	S 2024/2025		
Description	Pricing Code	Unit of Measure	\$ Fee	GST
CIVIC SPACES / SPORTS FIELDS / PARKS				
SPORTING FIELDS - ADDITIONAL CHARGES				
(All user categories and event types)				
Additional Charges (all user categories & event types)				
Other Event Types	Markat	by possibilition		10%
Events using greater than 50% of the publicly available space on the site, ancillary spaces to an anchor venue or commercially ticketed/restricted	Market	by negotiation	Fee + GST	10%
Other Booking types				
Other Booking Types			45.00	400/
Standard cricket net hire charge (all nets, all days)	Market	per hour	45.00	10%
ADDITIONAL CHARGES - ALL LOCATIONS, EVENTS, USER CATEGORIES Security Bond				
Security bonds are set by negotiation. A minimum bond of 10% of the total event fee applies.				
Security Bond - all user categories	Security Deposit	per event	Fee	0%
Application Fee (All Event Applications)				
Commercial and Private Users				
Commercial and Private Users	Market	per event	350.00	10%
Non-Commercial Users				
Frontline Health Care Services	Zero	per event	-	10%
Non Commercial and Community Users (applies to Registered NFP Organisations, Charities, Public Schools, Government Agencies conducting non-commercial activities, and Non-Commercial Community Applicants)	Partial Cost	per event	65.00	10%
Non-commercial, informative or artistic installations and activities	Zero	per hour per location	-	10%
Other Event Equipment and Structures				
Use of unbranded barricades for crowd management (at the City's request)	Zero	per hour per location	-	10%
Administration Charges				
Public exhibition and advertising costs	Full Cost	by quotation	Fee	10%
Reissue of a permit within 48 hours of event commencement	Full Cost	per permit	323.00	10%
Cancellation Charges				
Cancellation of issued permit due to wet weather	Full Cost	per occasion	Fee + GST	10%
Cancellation of issued permit by hirer - more than 10 days prior to event commencement, in writing (25% of full fee)	Partial Cost		Fee + GST	10%
Cancellation of issued permit by hirer - less than 10 days prior to event commencement, in writing	Full Cost	per permit	Fee + GST	10%
Cancellation by the City	Zero	per permit	-	10%
Cancellation by the City, for breach of conditions of use	Full Cost	per permit	Fee + GST	10%
Cancellation due to Force Majeure	Full Cost	per permit	Fee + GST	10%
Event Supervision				
Site Supervisor (minimum 4 hour call per call out)	Market	per hour	80.00	10%
User Pays Rangers (minimum 4 hour call per call out)	Full Cost	per hour	96.00	10%
On-Site Event Staff (Minimum 4 hour call out)	Market	per hour per person	67.50	10%
Event Management - Site Arborist / Parks Manager	Partial Cost		90.00	10%

SCHEDULE OF FEES &	CH <u>ARGE</u>	S 2024/2 <u>025</u>		
Description	Pricing Code	Unit of Measure	\$ Fee	GST
CIVIC SPACES / SPORTS FIELDS / PARKS				
ADDITIONAL CHARGES - ALL LOCATIONS, EVENTS, USER CATEGORIES				
Vehicle Access to Site			475.00	00/
Standard Vehicle Entry (e.g.: maintenance vehicles)	Market Market	per vehicle	175.00	0% 0%
Heavy Goods Vehicle/Crane Entry fee Removal of Bollards, opening of gates for vehicle entry and closure	Market	per vehicle per occasion	1,305.00 160.00	0% 10%
Power Access to Site				
At sites where power is available				
3 Phase Power Access	Full Cost	per location per day	215.00	10%
Single Phase Power Access	Full Cost	per location per day	90.00	10%
Smart Pole Power Access (City smartpoles only)	Full Cost	by quotation	Fee + GST	10%
Use of Park/Civic Space - for construction/material storage (not associated with an event)				
Application Fee	Market	per application	540.00	0%
Usage Fee	Market	per m2 per day	44.00	10%
Use of Park/Civic Space - for construction/material storage (associated with an event)				
Usage Fee	Market	per m2 per day	27.00	10%
Miscellaneous Charges (associated with an event) Ancillary Use of Park				
Ancillary Use of Park - 4 hour Fee	Market	per 4 hours	323.00	10%
Ancillary Use of Park - 8 hour Fee	Market	per 8 hours	538.00	10%
Ancillary Use - no more than 1m2 footprint e.g. free-standing promotional install / light boxes) (subject to compliance with all relevant conditions				
<i>and approvals)</i> Commercial Uses	Market	por dov	20.00	10%
Community Events	Zero	per day per day	-	10%
Flower Box relocation - relocation includes return to correct position				
Flower Box relocation - within site (100m)	Full Cost	per occasion	Fee + GST	10%
Flower Box relocation - off-site	Full Cost	per occasion	Fee + GST	10%
Turning On and Off Water Features (normal business hours)				
Confined Space	Full Cost	by quotation	Fee + GST	10%
Non-confined Space	Full Cost	by quotation	Fee + GST	10%
Turning On and Off Water Features (outside normal business hours)				
Confined Space	Full Cost	by quotation	Fee + GST	10%
Non-confined Space	Full Cost	by quotation	Fee + GST	10%

SCHEDULE OF FEES &	CHARGES	S 2024/2025		
Description	Pricing Code	Unit of Measure	\$ Fee	GST
CIVIC SPACES / SPORTS FIELDS / PARKS				
PARKS AND OPEN SPACES - RECTIFICATION CHARGES				
The purpose of these charges is to repair, restore or				
make good the City's parks, to restore their condition to that of pre-event condition.				
Rectification of Turf				
Includes cleansing of the park, including cleaning				
and waste disposal.				
Turf Replacement				
Turf replacement includes clearing turf and				
disposing of material, sub-soil preparation, supply and installation of turf rolls, cultivation and levelling,				
fertilising, and a minimum 6 week establishment period.				
It excludes top dressing and fencing.				
Buffalo Turf Replacement	Partial Cost	per m2	56.00	10%
Kikuyu Turf Replacement	Partial Cost	per m2	42.00	10%
Turf Treatment/Enhancement				
Top Dressing	Partial Cost	ner m2	13.00	10%
(includes supply, spread and levelling			10.00	1070
of premium turf top dressing soil.				
Decompaction and aeration	Partial Cost	per hour	274.00	10%
Rectification of Garden Beds				
Garden Bed Restoration (includes clearing, stripping and	Partial Cost	per m2	16.00	10%
disposal of impacted material, supply, installation, and		1		
levelling of garden soil and mulch.				
It excludes supply, installation and establishment of plants).				
Turf Treatment/Enhancement			00.00	400/
Plant Replacement	Partial Cost	each	33.00	10%
Rectification of Infrastructure and Furniture				
Park Furniture				
Replacement of park furniture includes removal and disposal				
of damaged item, foundation preparation, and supply and installation of replacement item.				
It excludes additional plumbing (where applicable).				
Drinking Fountain Replacement	Partial Cost	each	6,765.00	10%
Bench Seat Replacement	Partial Cost	each	4,192.00	10%
Bin Enclosure Replacement	Partial Cost	each	4,962.00	10%
Free Standing Tap Replacement	Partial Cost	each	426.00	10%
(includes both damaged tap and post)				
Bollards				
Replacement includes removal and disposal				
of damaged item, foundation preparation,				
and supply and installation of replacement item. It excludes demolition of surrounding hardstand treatment.				
	Deutiel Orest	h	4 500 00	400/
Traditional Bollard Replacement Anti-Vehicle Bollard Replacement	Partial Cost Partial Cost		1,589.00 6,985.00	10% 10%
	Faitiai Cost	each	0,905.00	10 /0
Edging Replacement				
Replacement includes removal and disposal of				
damaged edging, site preparation, and supply and installation of replacement edging				
Galvanised Edging Replacement	Partial Cost	per Im	76.00	10%
Concrete Edging Replacement	Partial Cost	-	126.00	10%
Brick Edging Replacement	Partial Cost	•	74.00	10%

SCHEDULE OF FEES & 0	CHARGES	6 2024/ <u>2025</u>		
Description	Pricing Code	Unit of Measure	\$ Fee	GST
CIVIC SPACES / SPORTS FIELDS / PARKS				
PARKS AND OPEN SPACES - RECTIFICATION CHARGES				
The purpose of these charges is to repair, restore or make good the City's parks, to restore their condition to that of pre-event condition.				
Rectification - Site Management				
Includes any required repair, restoration or make good of other park assets not otherwise specified, to the pre-event condition				
Fee includes installation, daily monitoring, repositioning (if required), and removal	Partial Cost	by quotation	Fee + GST	10%
Fee - Fencing	Partial Cost	per Im per week	15.00	10%
Rectification - Cleansing				
High Pressure Water Cleaning High pressure water cleaning includes plant, operator and cleaning products	Partial Cost	per hour	76.00	10%
Waste Disposal Waste disposal excludes asbestos, hazardous and biohazardous waste	Partial Cost	per tonne	627.00	10%
PARKS AND OPEN SPACES - CORRECTIVE WORKS				
These fees are for the engagement of services by the City for the performance of works within Parks & Open Space areas. This may include restoration works, corrective maintenance or periodic maintenance works to deliver high quality public spaces				
Restoration, Corrective or Maintenance Works for				
Parks and Open Space areas				
Grassed Area Fee - Restoration/Corrective/Maintenance Works	Partial Cost	per m?	88.00	10%
Garden Area		per IIIZ	00.00	10 /0
Fee - Restoration/Corrective/Maintenance Works	Partial Cost	per m2	214.00	10%

SCHEDULE OF FEES &	CHARGE	6 2024/ <u>2025</u>		
Description	Pricing Code	Unit of Measure	\$ Fee	GST
CIVIC SPACES / SPORTS FIELDS / PARKS				
CITY GREENING -				
includes City Farm, Urban Ecology, and Community Garder Adult - 16 years and over	ns			
Concession - Children under 16, full time students,				
holders of Commonwealth Health Care,				
Pensioner Concession or Seniors Health Cards				
In the event of the City organising a City Farm education program for an organisation, the direct costs associated				
with this program may be charged to the organisation.				
Workshops				
Adult Farm Programs				
Standard 1 hour walk, talk, demonstration	Market	per registrant	35.00	10%
Concession 1 hour walk, talk, demonstration	Market	per registrant	26.25	10%
Standard 1.5 hour walk, talk, demonstration	Market	per registrant	55.00	10%
Concession 1.5 hour walk, talk, demonstration	Market	per registrant	41.25	10%
Standard 2.5 hours (plus materials)	Market	per registrant	80.00	10%
Concession 2.5 hours (plus materials)	Market	per registrant	60.00	10%
Standard 1/2 day (plus materials)	Market	per registrant	100.00	10%
Concession 1/2 day (plus materials)	Market	per registrant	75.00	10%
Standard 1 day (plus materials) Concession 1 day (plus materials)	Market Market	per registrant per registrant	120.00 - 200.00 90.00 - 150.00	10% 10%
Multiple day programs	Partial Cost	, ,	Fee + GST	10%
Accredited Courses/Workshops Corporate/Professional Development Workshop	Market Market	by negotiation by negotiation	Fee + GST Fee + GST	10% 10%
Speaking fee	Market	by negotiation	Fee + GST	10%
Travel fee for speaking events		per booking/event		10%
Organisations	Partial Cost	by negotiation	Fee + GST	10%
Adult Lifestyle Programs				
Group Session 1 hour	Market	per registrant	0.00 - 50.00	10%
Standard 1/2 day (plus materials)	Market	per registrant	75.00 - 150.00	10%
Concession 1/2 day (plus materials) Standard 1 day (plus materials)	Market Market	per registrant per registrant	56.25 - 112.50 75.00 - 200.00	10% 10%
Concession 1 day (plus materials)	Market	per registrant	56.25 - 150.00	10%
		F - · · · <b>3</b> · · · · · ·		
Webinars			0.00 05.00	4.00/
Standard 1 hour webinar Concession 1 hour webinar	Market Market	per registrant per registrant	0.00 - 35.00 0.00 - 26.25	10% 10%
Standard 1.5 hour webinar	Market	per registrant	0.00 - 55.00	10%
Concession 1.5 hour webinar	Market	per registrant	0.00 - 41.25	10%
Standard 2.5 hour webinar	Market	per registrant	0.00 - 80.00	10%
Concession 2.5 hour webinar	Market	per registrant	0.00 - 60.00	10%

SCHEDULE OF FEES & (	SCHEDULE OF FEES & CHARGES 2024/2025				
Description	Pricing Code	Unit of Measure	\$ Fee	GST	
CIVIC SPACES / SPORTS FIELDS / PARKS					
CITY GREENING -					
includes City Farm, Urban Ecology, and Community Gardens Adult - 16 years and over					
Concession - Children under 16, full time students,					
holders of Commonwealth Health Care,					
Pensioner Concession or Seniors Health Cards					
In the event of the City organising a City Farm education					
program for an organisation, the direct costs associated with this program may be charged to the organisation.					
Workshops					
Children's Programs					
Schools Program (2 hour session, up to 25 students)	Market	per session	375.00	10%	
Schools Program (additional child per session)	Market	per additional child	15.00	10%	
School Incursion Experience	Market	by negotiation	Fee + GST	10%	
Travel fee for incursion experiences	Partial Cost		Fee + GST	10%	
	Markat	nor registrant	0.00 - 30.00	10%	
Standard teacher 1 hour orientation session (plus materials) Concession teacher 1 hour orientation session (plus materials)	Market Market	per registrant per registrant	0.00 - 30.00	10%	
u ,					
Holiday Program 1 hour session (plus materials)	Market	per child	0.00 - 30.00	10%	
Holiday Program 1.5 hour session (plus materials)	Market	per session per child	0.00 - 50.00	10%	
Holiday Frogram 1.0 Hour Session (pius materials)	Market	per session	0.00 00.00	1070	
Miscellaneous Children's Activities and Programs	Partial Cost	by negotiation	Fee + GST	10%	
Family activity - 1 hour session	Market	per registrant	5.00 - 15.00	10%	
		1 0			
Education Display External Event	Partial Cost	by negotiation	Fee + GST	10%	
		by negotiation		1070	
Corporate Group Activity	Manula a t		70.00	400/	
<ul><li>2.5 hour corporate activity (minimum fee per group: \$600)</li><li>3.5 hour corporate activity (minimum fee per group: \$600)</li></ul>	Market Market	per person	70.00 90.00	10% 10%	
	Market	per person	90.00	10%	
Tours					
Tour Only Standard tour (45 minutes)	Market	per person	10.00	10%	
Concession tour (45 minutes)	Market	per person	7.50	10%	
Custom Group Tours	Partial Cost	by negotiation	Fee + GST	10%	
Activity as part of tour					
Youth group tour and activity	Market	per session	180.00	10%	
(1.5 hours, up to 12 participants)		F - · · · · · · · · · · · · · · · · · ·			
Youth group tour and activity (additional participant	Market	per additional	15.00	10%	
per session)		participant	F . 00T	400/	
Standard group tour and activity (1.5 hours, up to 12 participants)	Partial Cost	by negotiation	Fee + GST	10%	
Products					
Produce	Market	per unit	1.00 - 20.00	10%	
Plants	Market	per unit	0.50 - 50.00	10%	
Seeds	Market	per unit	0.50 - 50.00	10%	
Compost bins	Market	per unit	0.00 - 500.00	10%	
Worm farms City Farm merchandise	Market Market	per unit	0.00 - 400.00 0.50 - 100.00	10% 10%	
		per unit	0.00 - 100.00	1070	

SCHEDULE OF FEES & CHARGES 2024/2025						
Description	Pricing Code	Unit of Measure	\$ Fee	GST		
DONATIONS OF TREE AND PARKS ASSETS						
DONATION OF TREES AND PARKS ASSETS						
The City accepts donations of trees and parks assets (such as park seats), subject to City policies and standards. General donations will also be accepted as a contribution to the City's tree planting program, across the City of Sydney local government area.						
Donation of Trees						
The amount specified includes the supply, planting and establishment maintenance of the tree.						
100 to 300 litre tree	Partial Cost	each	1,200.00	10%		
600 litre tree or above - planted in high profile locations	Market	each	5,000.00	10%		
Donation of Park Assets						
Park seat (style and specification of seats defined by the City. For further information, please enquire with the City's Parks team).	Market	each	3,872.00	10%		

SCHEDULE OF FEES & CHARGES 2024/2025				
Description	Pricing Code	Unit of Measure	\$ Fee	GST
CREATIVE PROGRAMS Program fees will also apply to offsite programs delivered at oth PINE STREET CREATIVE ARTS CENTRE				
Program fees include the cost of some materials. Additional charges for materials may apply, as advised by Centre staff.				
<b>2D Programs</b> 2D Program				
2D Program	Market	per person per hour	21.00	10%
2D Program - Concession	Partial Cost	per person per hour	17.00	10%
2D Masterclass Program				
2D Masterclass	Market	per person per hour	36.00	10%
2D Masterclass - Concession	Partial Cost	per person per hour	25.00	10%
Ceramics Programs				
Ceramics Program			05.00	400/
Ceramics Program	Market	per person per hour	25.00	10%
Ceramics Program - Concession	Partial Cost	per person per hour	20.00	10%
Ceramics Masterclass Program				
Ceramics Masterclass	Market	per person per hour	42.00	10%
Ceramics Masterclass - Concession	Partial Cost	per person per hour	30.00	10%
Printmaking Programs				
Printmaking Program				
Printmaking Program	Market	per person per hour	21.00	10%
Printmaking Program - Concession	Partial Cost	per person per hour	17.00	10%
Printmaking Masterclass Program				
Printmaking Masterclasses	Market	per person per hour	36.00	10%
Printmaking Masterclasses - Concession	Partial Cost	per person per hour	25.00	10%
<b>Object Programs</b> Object Program				
Object Program	Market	per person per hour	25.00	10%
Object Program - Concession	Partial Cost	per person per hour	20.00	10%
Object Masterclass Program				
Object Masterclasses	Market	per person per hour	42.00	10%
Object Masterclasses - Concession	Partial Cost		30.00	10%

SCHEDULE OF FEES & CHARGES 2024/2025					
Description	Pricing	Unit of	\$ Fee	GST	
	Code	Measure			
CREATIVE PROGRAMS					
Program fees will also apply to offsite programs delivered at oth	er locations.				
PINE STREET CREATIVE ARTS CENTRE					
Program fees include the cost of some materials. Additional					
charges for materials may apply, as advised by Centre staff.					
Children & Youth Programs					
School Holiday Creative Workshops	Manlaat		00.00	400/	
School Holiday (2D and Print)	Market	per person per hour	20.00	10%	
School Holiday (2D and Print) - Concession	Partial Cost	per person per hour	16.00	10%	
School Holiday (Ceramics and Jewellery)	Market	per person per hour	30.00	10%	
School Holiday (Ceramics and Jewellery) - Concession	Partial Cost	per person per hour	24.00	10%	
School Holidays Creative Connection Program	Partial Cost	per person	0.00 - 510.00	10%	
Late Fees					
Fee for late pick up of children from workshops	Market	flat fee	22.00	10%	
Additional Charges					
Additional firing (per kilo minimum)	Full Cost	per person	10.00	10%	
Additional class materials (applicable to all programs)	Market	per person	0.00 - 1,530.00	10%	
Other Programs					
Studio Access Program	Market	per person	15.00	10%	
etado / toobo / rogiani	marrier	per hour	10100	1070	
Creative Connection Program (General)	Partial Cost	•	0.00 - 510.00	10%	
Bespoke Term/Workshop/Masterclass	Market	per person	0.00 - 1,500.00	10%	
Other Charges					
Art Tutor Rate	Market	per hour	115.00	10%	

SCHEDULE OF FEES &				
Description	Pricing Code	Unit of Measure	\$ Fee	GST
CREATIVE PROGRAMS				
Program fees will also apply to offsite programs delivered at ot	ther locations.			
IDEAS LAB, DARLING SQUARE LIBRARY				
Makerspace Programs	Marilaat		0.00 000.00	4.00/
Makerspace Public Program - Full	Market	per session	0.00 - 800.00 0.00 - 800.00	10%
Makerspace Public Program - Concession	Partial Cost	per session	0.00 - 000.00	10%
Custom workshop/masterclass (including some materials)	Market	per person	0.00 - 1,500.00	10%
Materials	Market	per person	0.00 - 1,500.00	10%
Tutor Rate	Market	per hour	55.00 - 200.00	10%
Studio Access Program	Market	per hour	15.00	10%
Makerspace Services				
3-D Printing				
Each 3-D printing job will incur a set-up fee,				
and a printing time fee.				
Set Up Fee				
Set Up Fee	Market	per job, per item	5.00	10%
Printing Time Fee				
A maximum fee of \$30.00 per 3D printing job applies.				
Printing Time Fee	Market	per hour	3.00	10%
Laser Cutting				
Each laser cutting job will incur a set-up fee, a materials fee,				
and a printing time fee.				
Set Up Fee				
Set Up Fee	Market	per job, per item	5.00	10%
Materials Fee				
Materials Fee	Market	per job, per item	0.00 - 200.00	10%
Printing Time Fee				
A maximum fee of \$30.00 per 3D printing job applies. Printing Time Fee	Market	per hour	0.10	10%
	IVIAI KEL	per noui	0.10	10 /0
Makerspace Venue Hire				
All rates are on a per hour basis, subject to negotiation (where	indicated). The	rates do not includ	de induction into	
the makerspace or charges for the development and facilitation				
utilisation of City-owned makerspace equipment, subject to col				
specified, the rate charged is subject to discussion with the Cit	•	•	length and nature	
of the booking, and the utilisation of City-owned equipment (wh	nere applicable)			
Community Hire				
Community Hire - with equipment	Partial Cost	•	0.00 - 125.00	10%
Community Hire - without equipment	Partial Cost	per nour	0.00 - 60.00	10%
Start-up Hire				
Start-up Hire - with equipment	Partial Cost	per hour	0.00 - 180.00	10%
Start-up Hire - without equipment	Partial Cost	per hour	0.00 - 80.00	10%
Corporate Hire				
Corporate Hire - with equipment	Market	per hour	0.00 - 250.00	10%
Comporate Lline with out equipment			0.00 400.00	1070

10%

SCHEDULE OF FEES & 0	CHARGE	S 2024 <u>/2025</u>		
Description	Pricing	Unit of	\$ Fee	GST
	Code	Measure		
LIBRARY SERVICES				
LIBRARY MEMBERSHIP				
Membership				
Residents	Legislative	annual	-	0%
People living outside the City of Sydney local government area		annual	-	0%
Workers within the City of Sydney LGA	Zero	annual	-	0%
Non-Resident - with Seniors Card or on Benefits	Zero	annual	-	0%
Non-Resident - children up to 18 years of age	Zero	annual	-	0%
Non-Resident - homeless	Zero	annual	-	0%
Non-Resident - living in post code 2042	Zero	annual	-	0%
Non-Resident - no permanent NSW address	Zero	per month	-	0%
Special Membership	Market	annual	0.00 - 100.00	0%
Replacement Membership Card	Market	per card	5.00	0%
Reservation and Loans				
Inter Library Loan	Market	per item	3.50	10%
Rush and Express Inter Library Loan (minimum fee - fees vary depending on rate charged by other library)	Market	min fee/item	55.00	10%
Inter Library Loan - charging library (minimum fee - fees vary depending on rate charged by other library)	Market	per item	30.00	10%
Request of Purchase	Zero	per item	-	10%
Lost Items				
Both a replacement and a processing fee apply to each lost item.				
Replacement Fee				
Replacement Fee - based on cost of item	Full Cost	per item	Fee + GST	10%
Processing Fee				
Lost Book	Market	per item	5.00 - 20.00	10%
Lost Periodicals	Market	, per item	5.00 - 20.00	10%
Other lost items - including makerspace kits, musical instruments, gaming consoles, CD's DVD's, audiovisual equipment	Market	per item	5.00 - 20.00	10%

SCHEDULE OF FEES &	CHARGE	S 2024/2025		
Description	Pricing Code	Unit of Measure	\$ Fee	GST
LIBRARY SERVICES				
LIBRARY SERVICES				
Photocopies / Printing / Scanning Colour photocopies - photo quality				
A4 Colour	Market	per page	1.00	10%
A3 Colour	Market	per page	2.00	10%
Disely and Wikits Disets some in a				
Black and White Photocopying A4 Black & White	Market	per copy	0.20	10%
A3 Black & White	Market	per copy	0.30	10%
A 4 Looor Dripting		,		
A4 Laser Printing Black & White	Market	per A4 page	0.20	10%
Colour	Market	per A4 page	1.00	10%
		1 1 5		
A3 Laser Printing	Market		0.30	10%
Black & White Colour	Market	per page per page	2.00	10%
	Market	per page	2.00	1070
3-D Printing	•• • •			
Set Up Fee plus	Market	per job, per item	5.00	10%
Printing Time Fee				
<i>A maximum fee of \$30.00 per 3D printing job applies</i> Printing Time Fee	Market	per hour	3.00	10%
		P	0.00	
Internet & Wi-Fi Access				
Members	Zero	per half hr or part thereof	-	10%
Non Members	Zero	per half hr or part thereof	-	10%
PC Access Members	Zero	per half hr or	-	10%
Weinbers	2010	part thereof		1070
Non Members - Internet research only PC's	Zero	per half hr or	-	10%
		part thereof	0.50	100/
Non Members - Internet, Email, MS Office, Adobe Creative Cloud PC's	Market	per hr or part thereof	3.50	10%
Makerspace Services				
3-D Printing				
Each 3-D printing job will incur a set-up fee, and a printing tim	e fee.			
Set Up Fee				
Set Up Fee	Market	per job, per item	5.00	10%
Printing Time Fee				
A maximum fee of \$30.00 per 3D printing job applies.				
Printing Time Fee	Market	per hour	3.00	10%
Laser Cutting				
Each laser cutting job will incur a set-up fee, a materials fee,				
and a printing time fee.				
Set Up Fee	Markat	norioh noritam	E 00	100/
Set Up Fee	Market	per job, per item	5.00	10%
Materials Fee	•• • •			
Materials Fee	Market	per job, per item	0.00 - 200.00	10%
Printing Time Fee				
A maximum fee of \$30.00 per 3D printing job applies.				
Printing Time Fee	Market	per hour	0.10	10%

SCHEDULE OF FEES &	S 2024/2025		10% 10% 10% 10% 10% 10% 10% 10%	
Description	Pricing Code	Unit of Measure	\$ Fee	GST
LIBRARY SERVICES				
LIBRARY PROGRAMS				
Technology Program				
Technology Class - Full	Market	per session	0.00 - 200.00	
Technology Class - Concession	Partial Cost	per session	0.00 - 200.00	10%
Library Public Programs				
Library Public Program - Full	Market	per session	0.00 - 800.00	10%
Library Public Program - Concession		per session	0.00 - 800.00	
Makerspace Materials	Market	per person	0.00 - 500.00	10%
MISCELLANEOUS SERVICES				
Library Bag				
Fee	Market	each	1.00 - 30.00	10%
USB Stick				
Fee	Market	each	5.00 - 20.00	10%
	Markot	ouon	0.00 20.00	1070
Headphone				400/
Fee	Market	each	5.00 - 30.00	10%
Bicycle Puncture Repair				
Fee	Market	per pack of 5	5.00	10%
Sale of Library Items/Merchandise				
Low Value Item (small size/high volume/standard quality)	Market	per item	0.00 - 100.00	10%
Book Club Kit Annual Fee				
Fee	Market	annual	0.00 - 100.00	10%
HISTORY PUBLICATIONS SALE OF PUBLICATIONS				
Titles				
"The Accidental City"	Partial Cost	each	5.00	10%
"Sydney Town Hall"	Partial Cost	each	5.00	10%
"Capitol Theatre"	Partial Cost	each	5.00	10%
"Sacked! The Sydney City Council 1853-1988"	Partial Cost	each	5.00	10%
"Pyrmont & Ultimo [2nd edition]"	Market	each	30.00	10%
"Chippendale [2nd edition]"	Market	each	30.00	10%
"Surry Hills [2nd edition]"	Market	each	30.00	10%
"Millers Point [2nd edition]"	Market	each	30.00	10%
"Red Tape Gold Scissors [English 2nd edition]"	Market	each	30.00	10%
"Sydney Town Hall & Collections"	Market	each	50.00	10%
"Grandeur & Grit (Glebe History)"	Market	each	35.00	10%
"We Never Had a Hotbed of Crime" - Hardback	Partial Cost		10.00	10%
"We Never Had a Hotbed of Crime" - Paperback	Partial Cost		5.00	10%
"Musical Chairs: The Quest for a City Recital Hall"	Partial Cost	each	5.00	10%
Barani Barrabugu Booklet Bulk Request	Partial Cost	per order	Fee + GST	10%
For Barani Barrabugu Booklets:				
Orders of up to 300 booklets are free. Orders of 300 to 999 booklets are charged at				
50% of the cost of production.				
Orders of 1000 or more booklets are charged at				
100% of the cost of production.				
"Our City: 175 years in 175 objects" Exhibition Catalogue	Market	each	20.00	10%
	market	54011	20.00	1070

SCHEDULE OF FEES & CHARGES 2024/2025				
Description	Pricing Code	Unit of Measure	\$ Fee	GST
EARLY EDUCATION AND CARE CENTRES				
A discount of up to 100% off the standard fee is available for e	ligible families.			
EVELEIGH EARLY LEARNING AND PRESCHOOL				
Holding Deposit				
Due upon enrolment	0 1		<b>F</b>	00/
Up to two weeks of standard fees per child (excluding subsidies or discounts)	Security Deposit	per child	Fee	0%
Childcare Fees				
Under 3yrs of age				
Standard Fee	Partial Cost	per child, per day	126.00	0%
Over 3yrs of age				
Standard Fee	Partial Cost	per child, per day	121.00	0%
REDFERN OCCASIONAL CARE CENTRE				
Childcare Fees				
Standard Fee				
Half Day	Partial Cost	per child, per half day	39.00	0%
Full Day	Partial Cost	per child, per day	78.00	0%
BROUGHTON STREET KINDERGARTEN / HILDA BOOLER KINDERGARTEN Holding Deposit				
Due upon enrolment				
Holding deposit (due upon enrolment)	Security	per child	200.00	0%
Childcare Fees	Deposit	per ennu	200.00	070
Standard Fee				
Standard Fee	Partial Cost	per child, per day	54.00	0%
Equity Fee		por day		
Reduced rate fee for children who meet the Start Strong Equity Funding Criteria	Partial Cost	per child, per session	14.00	0%
EARLY EDUCATION AND CARE - MISCELLANEOUS				
SERVICES Children's Activities				
Children's Activities	Full Cost	per child,	0.00 - 50.00	0%
Children's Activities	Full Cost	per activity	0.00 - 50.00	078
EARLY EDUCATION AND CARE - LATE FEES				
Late Fees				
Up to 15 minutes after the session ends or service closes	Partial Cost		20.00	0%
Between 16 - 30 minutes after the service closes	Partial Cost	•	40.00	0%
Between 31 - 45 minutes after the service closes	Partial Cost	•	60.00	0%
Between 46 - 60 minutes after the service closes	Partial Cost	per tamily	80.00	0%

Description       Pricing Code       Unit of Measure       \$ Fee       GST         AFTER SCHOOL CARE / VACATION CARE A discount of up to 100% off the standard fee is available for eligible families.       Iter School CARE / VACATION CARE / PYEMONT OUTSIDE SCHOOL HOURS CARE / PYEMONT OUTSIDE SCHOOL HOURS CARE / MIG GEORGE V (The Rocks) OUTSIDE SCHOOL HOURS CARE / MIG GEORGE V (The Rocks) OUTSIDE SCHOOL HOURS CARE / Permanent After School Care users Up to two weeks of standard fees per child (excluding subsidies or discounts)       Fee       0%         After School Care (excluding subsidies or discounts)       Deposit       Fee       0%         Ater School Care (excluding subsidies or discounts)       Partial Cost per child, 29.00       0%         Vacation Care (cost of excursions included in fee) Standard Fee       Partial Cost per child, 65.00       0%         WOOLLOOMOOLOO OUTSIDE SCHOOL HOURS CARE Holding Deposit Due upon enrolment After School Care       Partial Cost per child, 50.00       0%         WOOLLOOMOOLOO OUTSIDE SCHOOL HOURS CARE Holding pubsidies or discounts)       Deposit       E       0%         WOOLLOOMOOLOO COUTSIDE SCHOOL HOURS CARE Holding pubsidies or discounts)       Deposit       E       0%         WOOLLOOMOOLOC Care Permanent After School Users Up to two weeks of standard fees per child (excluding subsidies or discounts)       Deposit       E       0%         Outrost of excursions included in fee) Standard Fee       Partial Cost per child, 65.00       0%       0%       0	SCHEDULE OF FEES & CHARGES 2024/2025				
AFTER SCHOOL CARE / VACATION CARE         A discount of up to 100% off the standard fee is available for eligible families.         UTIMO OUTSIDE SCHOOL HOURS CARE /         PYEMONT OUTSIDE SCHOOL HOURS CARE /         NING GEORGE V (The Rocks) OUTSIDE SCHOOL HOURS CARE         Holding Deposit         Due upon enrolment         After School Care         Permanent After School Care users         Up to two weeks of standard fees per child         Security       per child         Fee       0%         Vacation Care       per child         (cost of excursions included in fee)       standard Fee         Standard Fee       Partial Cost         VOCLLCOMODLOO OUTSIDE SCHOOL HOURS CARE         Holding Deposit       per child         Due upon enrolment         After School Care         YMOOLLOOMOULOO OUTSIDE SCHOOL HOURS CARE         Holding Deposit         Due upon enrolment         After School Care         Permanent After School Users         Up to two weeks of standard fees per child         Security       per child         Peremanent After School Users         Up to two weeks of standard fees per child         Security       per child         Vacation Care <t< th=""><th>Description</th><th>-</th><th></th><th>\$ Fee</th><th>GST</th></t<>	Description	-		\$ Fee	GST
LLTING OUTSIDE SCHOOL HOURS CARE /         PYRMONT OUTSIDE SCHOOL HOURS CARE /         KING GEORGE V (The Rocks) OUTSIDE SCHOOL HOURS CARE         Holding Deposit         Due upon enrolment         After School Care         Permanent After School Care users         Up to two weeks of standard fees per child         Security       per child         Fee       0%         After School Care         Standard Fee       Partial Cost         Vacation Care       per child, per child, per child, per child, per day         Vacation Care       (cost of excursions included in fee)         Standard Fee       Partial Cost         Vacation Care       per child, per child, per day         (cost of excursions included in fee)       Standard Fee         Standard Fee       Partial Cost         Permanent After School Care       per child, per child         Due upon enrolment       Anter School Care         Permanent After School Care       Security       per child         Per uspont enrolment       Anter School Care       per child         Net School Care       gen day       Security         Vacation Care       (cost of excursions included in fee)       gen day         Standard Fee       Partial Cost <t< td=""><td></td><td></td><td>induduro</td><td></td><td></td></t<>			induduro		
PYRNONT OUTSIDE SCHOOL HOURS CARE /         KING GEORGE V (The Rocks) OUTSIDE SCHOOL HOURS CARE         Holding Deposit         Due upon enrolment         After School Care         Permanent After School Care         Standard Fee         Partial Cost         Vacation Care         (excluding subsidies or discounts)         Deposit         After School Care         Standard Fee         Partial Cost         (excluding subsidies or discounts)         Deposit         Vacation Care         (cost of excursions included in fee)         Standard Fee         Partial Cost       per child, per day         VOOLLOOMOOLOO OUTSIDE SCHOOL HOURS CARE         Holding Deposit         Due upon enrolment         After School Care         Permanent After School Users         Up to two weeks of standard fees per child         De upon enrolment         After School Care         Permanent After School Users         Up to two weeks of standard fees per child         De upon enrolment         After School Care         Standard Fee         Standard Fee         Partial Cost       per child, per day		igible families.			
KING GEORGE V (The Rocks) OUTSIDE SCHOOL HOURS CARE         Holding Deposit         Due upon enrolment         After School Care         Permanent After School Care users         Up to two weeks of standard fees per child         Standard Fee         Partial Cost         (excluding subsidies or discounts)         Vacation Care         (cost of excursions included in fee)         Standard Fee         VOOLLOOMOOLOO OUTSIDE SCHOOL HOURS CARE         Holding Deposit         Due upon enrolment         After School Care         (cost of excursions included in fee)         Standard Fee         Permanent After School Care         Pute upon enrolment         After School Care         Permanent After School Users         Up to two weeks of standard fees per child         Deposit         Deposit         After School Care         (excluding subsidies or discounts)         Deposit         After School Care         (cost of excursions included in fee)         Standard Fee         Standard Fee         Partial Cost       per child, per day         Outsubsidies or discounts)         Deposit         <					
Holding Deposit       Due upon enrolment         After School Care       Permanent After School Care users         Up to two weeks of standard fees per child       Security       per child       Fee       0%         After School Care       Standard Fee       Partial Cost       per child, per afternoon       29.00       0%         Vacation Care       (cost of excursions included in fee)       Standard Fee       Partial Cost       per child, per day       65.00       0%         VOOLLCOMOOLOO OUTSIDE SCHOOL HOURS CARE       Holding Deposit       E       0%         WOOLLCOMOOLOO OUTSIDE SCHOOL HOURS CARE       Due upon enrolment       After School Care       29.00       0%         You weeks of standard fees per child       Security       per child       Fee       0%         Up to two weeks of standard fees per child       Security       per child       Fee       0%         Vacation Care       (cost of excursions included in fee)       Security       per child, per afternoon       29.00       0%         Vacation Care       (cost of excursions included in fee)       Security       per child, per afternoon       29.00       0%         Vacation Care       (cost of excursions included in fee)       Standard Fee       Partial Cost       per child, per day       0.00 - 50.00       0% <td></td> <td></td> <td></td> <td></td> <td></td>					
Due upon enrolment         After School Care         Permanent After School Care users         Up to two weeks of standard fees per child       Security         Deposit       per child       Fee       0%         After School Care       Partial Cost       per child, per afternoon       29.00       0%         Vacation Care       (cost of excursions included in fee)       Partial Cost       per child, per day       65.00       0%         VOOLLOOMOOLOO OUTSIDE SCHOOL HOURS CARE       Holding Deposit       Due upon enrolment       4fter School Care       9%         Permanent After School Care       Permanent After School Users       per child       Fee       0%         Up to two weeks of standard fees per child       Security       per child       Fee       0%         After School Care       Permanent After School Users       per child       Fee       0%         Up to two weeks of standard fees per child       Security       per child       29.00       0%         After School Care       Permanent After School Users       Partial Cost       per child, per day       0%       0%         Vacation Care       (cost of excursions included in fee)       Standard Fee       Partial Cost       per child, per day       65.00       0%         Standard F					
After School Care       Permanent After School Care users       up to two weeks of standard fees per child       Security       per child       Fee       0%         After School Care       Standard Fee       Partial Cost       per child,       29.00       0%         Vacation Care       (cost of excursions included in fee)       Standard Fee       Partial Cost       per child,       65.00       0%         VOOLLCOMOCIOC OUTSIDE SCHOOL HOURS CARE       Partial Cost       per child       Fee       0%         MOOLLCOMOCIOC OUTSIDE SCHOOL HOURS CARE       Per child       Fee       0%         Permanent After School Care       per child       Fee       0%         Vacation Care (cost of excursions included in fee)       Security       per child       Fee       0%         Vacation Care       Vacation Care       Per child       Security       per child       Fee       0%         Vacation Care       Vacation Care       Per child       Security       per child       Fee       0%         Vacation Care       (cost of excursions included in fee)       Security       per child, per day       0%       0%         Vacation Care       (cost of excursions included in fee)       Standard Fee       Partial Cost       per child, per day       0%       0%					
Permanent After School Care users       Up to two weeks of standard fees per child       Security       per child       Fee       0%         After School Care       Standard Fee       Partial Cost       per child,       29.00       0%         Vacation Care       (cost of excursions included in fee)       Partial Cost       per child,       29.00       0%         Vacation Care       (cost of excursions included in fee)       Partial Cost       per child,       29.00       0%         VOOLLOOMOOLOO OUTSIDE SCHOOL HOURS CARE       Partial Cost       per child       Fee       0%         Holding Deposit       Due upon enrolment       After School Care       Permanent After School Care       Permanent After School Care       Permanent After School Care       Permanent After School Care       Perchild       Fee       0%         After School Care       Security       per child       Fee       0%         After School Care       Security       per child       Security       0       0%         After School Care       Security       per child       Fee       0%         Standard Fee       Partial Cost       per child, per afternoon       29.00       0%         Vacation Care       (cost of excursions included in fee)       Standard Fee       Partial Cost       per					
Up to two weeks of standard fees per child (excluding subsidies or discounts)Security Depositper child DepositFee0%After School Care Standard FeePartial Cost per afternoonper child, per afternoon29.000%Vacation Care (cost of excursions included in fee) Standard FeePartial Cost per child, per day65.000%WOOLLOOMOOLOO OUTSIDE SCHOOL HOURS CARE Holding Deposit Due upon enrolment After School Care Permanent After School Users Up to two weeks of standard fees per child (excluding subsidies or discounts)Security Depositper child, per childFee0%After School Care (excluding subsidies or discounts)Security Depositper child, per childSec of excursionsFee0%After School Care (cost of excursions included in fee) Standard FeePartial Cost per childper child, per afternoon29.000%OUTSIDE SCHOOL HOURS CARE - (miscel LANEOUS SERVICES Children's ActivitiesPartial Cost per child, per child, per day65.000%OUTSIDE SCHOOL HOURS CARE - MISCELLANEOUS SERVICES Children's ActivitiesFull Cost per child, per child, per activity0.00 - 50.000%After School / VACATION CARE LATE FEESFull Cost per activityper child, per activity0.00 - 50.000%					
(excluding subsidies or discounts)DepositAfter School Care Standard FeePartial Cost per child, per child, 29.000% per afternoonVacation Care (cost of excursions included in fee)Partial Cost standard Feeper child, per child, per day29.000%WOOLLOOMOOLOO OUTSIDE SCHOOL HOURS CARE Holding DepositPartial Cost per childper child, per day65.000%WOOLLOOMOOLOO OUTSIDE SCHOOL HOURS CARE Holding DepositPartial Cost per childper childFee0%Muscle School Care (excluding subsidies or discounts)Security Depositper childFee0%After School Care (excluding subsidies or discounts)Security Depositper child, per child, per day29.000%After School Care (cost of excursions included in fee)Partial Cost per child, per dayper child, per day29.000%Outside School Lours (cost of excursions included in fee)Partial Cost per child, per dayper child, 65.000%Outside School Hours Care - (cost of excursions included in fee)Partial Cost per child, per dayper child, 65.000%Outside School Hours Care - (Standard FeePull Cost per child, per child, per day0.00 - 50.000%After School / Vacation Care - (Children's ActivitiesFull Cost per child, per activity0.00 - 50.000%After School / Vacation Care Late FEESFull Cost per activityper child, per activity0.00 - 50.000%	-	Security	per child	Foo	0%
Standard FeePartial Costper child, per afternoon29.000%Vacation Care (cost of excursions included in fee)Partial Costper child, per day65.000%WOOLLOOMOOLOO OUTSIDE SCHOOL HOURS CARE Holding Deposit Due upon enrolment After School CarePer child, per child65.000%Permanent After School Users Up to two weeks of standard fees per child (excluding subsidies or discounts)Security Depositper child, per child, per afternoon29.000%After School Care Standard FeePartial Cost per child, cexclusions included in fee)Partial Cost per child, per day29.000%OutSIDE SCHOOL HOURS CARE - MISCELLANEOUS SERVICES Children's ActivitiesPartial Cost per child, per child, per day0.00 - 50.000%After School LYACATION CARE LATE FEESFull Cost per child, per activityper child, per activity0.00 - 50.000%				1 66	0 78
Vacation Care (cost of excursions included in fee) Standard FeePartial Costper child, per day65.000%WOOLLOOMOOLOO OUTSIDE SCHOOL HOURS CARE Holding Deposit Due upon enrolment After School Care Permanent After School Users Up to two weeks of standard fees per child (excluding subsidies or discounts)Security Deposit Depositper child per childFee 0%After School Care Standard FeePartial Cost per childper child per childFee 0%0%After School Care Standard FeePartial Cost per child, per afternoon29.00 0%0%Vacation Care (cost of excursions included in fee) Standard FeePartial Cost per child, per day65.00 0%0%OUTSIDE SCHOOL HOURS CARE - MISCELLANEOUS SERVICES Children's ActivitiesPartial Cost per child, per child, per child, per day0.00 - 50.00 0%0%AFTER SCHOOL / VACATION CARE LATE FEESFull Costper child, per child, per activity0.00 - 50.00 0%0%	After School Care				
Vacation Care (cost of excursions included in fee) Standard Fee       Partial Cost       per child, per day       65.00       0%         WOOLLOOMOOLOO OUTSIDE SCHOOL HOURS CARE Holding Deposit Due upon enrolment After School Care Permanent After School Users Up to two weeks of standard fees per child (excluding subsidies or discounts)       Security Deposit       per child       Fee       0%         After School Care Standard Fee       Partial Cost       per child, per afternoon       29.00       0%         Vacation Care (cost of excursions included in fee) Standard Fee       Partial Cost       per child, per day       29.00       0%         OUTSIDE SCHOOL HOURS CARE - MISCELLANEOUS SERVICES Children's Activities       Partial Cost       per child, per day       0.00 - 50.00       0%         AFTER SCHOOL / VACATION CARE LATE FEES       Full Cost       per child, per activity       0.00 - 50.00       0%	Standard Fee	Partial Cost	per child,	29.00	0%
(cost of excursions included in fee) Standard FeePartial Cost per child, per day65.000%WOOLLOOMOOLOO OUTSIDE SCHOOL HOURS CARE Holding Deposit Due upon enrolment After School Care Permanent After School Users Up to two weeks of standard fees per child (excluding subsidies or discounts)Security Depositper child Per child DepositFee0%After School Care Standard FeePartial Cost per child, per afternoonPartial Cost per child, per day29.00 0%0%Vacation Care (cost of excursions included in fee) Standard FeePartial Cost per child, per dayper child, 65.000%OUTSIDE SCHOOL HOURS CARE - (MISCELLANEOUS SERVICES Children's Activities Children's ActivitiesFull Cost per child, per activity0.00 - 50.00 0%0%After School / VACATION CARE LATE FEESFull Cost per child, per activityper child, 0.00 - 50.000%			per afternoon		
(cost of excursions included in fee) Standard FeePartial Cost per child, per day65.000%WOOLLOOMOOLOO OUTSIDE SCHOOL HOURS CARE Holding Deposit Due upon enrolment After School Care Permanent After School Users Up to two weeks of standard fees per child (excluding subsidies or discounts)Security Depositper child Per child DepositFee0%After School Care Standard FeePartial Cost per child, per afternoonPartial Cost per child, per day29.00 0%0%Vacation Care (cost of excursions included in fee) Standard FeePartial Cost per child, per dayper child, 65.000%OUTSIDE SCHOOL HOURS CARE - MISCELLANEOUS SERVICES Children's Activities Children's ActivitiesFull Cost per child, per activityo.00 - 50.00 0%0%After School / VACATION CARE LATE FEESFull Cost per child, per activityper child, 0.00 - 50.000%	Vacation Care				
Standard FeePartial Costper child, per day65.000%WOOLLOOMOOLOO OUTSIDE SCHOOL HOURS CARE Holding Deposit Due upon enrolment After School Care Permanent After School Users Up to two weeks of standard fees per child (excluding subsidies or discounts)Security Depositper childFee0%After School Care Standard FeePartial Costper child, per afternoon29.000%Vacation Care (cost of excursions included in fee) Standard FeePartial Costper child, per day29.000%OUTSIDE SCHOOL HOURS CARE - MISCELLANEOUS SERVICES Children's Activities Children's ActivitiesPartial Costper child, per child, per day65.000%AFTER SCHOOL / VACATION CARE LATE FEESFull Costper child, per activity0.00 - 50.000%					
WOULLOOMOOLOO OUTSIDE SCHOOL HOURS CARE         Holding Deposit         Due upon enrolment         After School Care         Permanent After School Users         Up to two weeks of standard fees per child       Security         Deposit       Per child         After School Care         Standard Fee       Partial Cost         Vacation Care       (cost of excursions included in fee)         Standard Fee       Partial Cost         Vacation Care       (cost of excursions included in fee)         Standard Fee       Partial Cost         OUTSIDE SCHOOL HOURS CARE -       MisCelLANEOUS SERVICES         Children's Activities       Full Cost         Children's Activities       Full Cost         Children's Activities       Full Cost         AFTER SCHOOL / VACATION CARE LATE FEES		Partial Cost	per child,	65.00	0%
Holding Deposit         Due upon enrolment         After School Care         Permanent After School Users         Up to two weeks of standard fees per child       Security         Deposit       Per child         After School Care       Deposit         After School Care       Deposit         Standard Fee       Partial Cost         Vacation Care       (cost of excursions included in fee)         Standard Fee       Partial Cost         Vacation Care       (cost of excursions included in fee)         Standard Fee       Partial Cost         OUTSIDE SCHOOL HOURS CARE -         MISCELLANEOUS SERVICES         Children's Activities         Children's Activities         Full Cost       per child, per child, per child, per activity         After SCHOOL / VACATION CARE LATE FEES			per day		
Due upon enrolment         After School Care         Permanent After School Users         Up to two weeks of standard fees per child       Security         Deposit       Per child         After School Care       Deposit         Standard Fee       Partial Cost         Vacation Care       (cost of excursions included in fee)         Standard Fee       Partial Cost         Vacation Care       (cost of excursions included in fee)         Standard Fee       Partial Cost         OUTSIDE SCHOOL HOURS CARE -       Miscellane         Miscellane       Full Cost         Per child, per child, per child, per day       0.00 - 50.00         OW       Partial Cost         After School HOURS CARE -       Miscellane         Miscellane       Full Cost         Per child, per child, per child, per day         OUTSIDE SCHOOL HOURS CARE -       Miscellane         Miscellane       Full Cost       per child,	WOOLLOOMOOLOO OUTSIDE SCHOOL HOURS CARE				
After School Care       Permanent After School Users       Up to two weeks of standard fees per child       Security       per child       Fee       0%         Up to two weeks of standard fees per child (excluding subsidies or discounts)       Security       per child       Fee       0%         After School Care       Partial Cost       per child,       29.00       0%         Standard Fee       Partial Cost       per child,       29.00       0%         Vacation Care       (cost of excursions included in fee)       Partial Cost       per child, per day       65.00       0%         OUTSIDE SCHOOL HOURS CARE -       MisCELLANEOUS SERVICES       Children's Activities       Full Cost       per child, per activity       0.00 - 50.00       0%         AFTER SCHOOL / VACATION CARE LATE FEES       Full Cost       per child, per activity       0.00 - 50.00       0%	÷ ·				
Permanent After School Users Up to two weeks of standard fees per childSecurity Depositper childFee0%After School Care Standard FeePartial Costper child, per afternoon29.000%Vacation Care (cost of excursions included in fee) Standard FeePartial Costper child, per child, per day29.000%OUTSIDE SCHOOL HOURS CARE - MISCELLANEOUS SERVICES Children's Activities Children's ActivitiesPull Costper child, per child, per child, per child, per child, per child, per child, per day0.00 - 50.000%AFTER SCHOOL / VACATION CARE LATE FEESFull Costper child, per activity0.00 - 50.000%	•				
Up to two weeks of standard fees per child (excluding subsidies or discounts)Security Depositper childFee0%After School Care Standard FeePartial Costper child, per afternoon29.000%Vacation Care (cost of excursions included in fee) Standard FeePartial Costper child, per child, per day29.000%OUTSIDE SCHOOL HOURS CARE - MISCELLANEOUS SERVICES Children's Activities Children's ActivitiesPull Costper child, per child, per activity0.00 - 50.000%AFTER SCHOOL / VACATION CARE LATE FEESEUICostper child, per activity0.00 - 50.000%					
(excluding subsidies or discounts)DepositAfter School Care Standard FeePartial Cost per child, per child, per afternoon29.00Vacation Care (cost of excursions included in fee) Standard FeePartial Cost per child, per child, per day65.000%OUTSIDE SCHOOL HOURS CARE - MISCELLANEOUS SERVICES Children's ActivitiesFull Cost per child, per child, per activity0.00 - 50.000%AFTER SCHOOL / VACATION CARE LATE FEESFull Costper child, per child, per activity0.00 - 50.000%	-	<b>o</b> "		_	<b>.</b>
After School Care       Standard Fee       Partial Cost       per child, per afternoon       29.00       0%         Vacation Care       (cost of excursions included in fee)       Partial Cost       per child, per day       65.00       0%         Standard Fee       Partial Cost       per child, per day       65.00       0%         OUTSIDE SCHOOL HOURS CARE -       MISCELLANEOUS SERVICES       65.00       0%         Children's Activities       Full Cost       per child, per activity       0.00 - 50.00       0%         AFTER SCHOOL / VACATION CARE LATE FEES       Full Cost       per child, per activity       0.00 - 50.00       0%		•	per child	Fee	0%
Standard FeePartial Costper child, per afternoon29.000%Vacation Care (cost of excursions included in fee) Standard FeePartial Costper child, per day65.000%OUTSIDE SCHOOL HOURS CARE - MISCELLANEOUS SERVICES Children's ActivitiesPartial Costper child, per day65.000%Partial CostPer child, per day0.00 - 50.000%AFTER SCHOOL / VACATION CARE LATE FEESFull Costper child, per activity0.00 - 50.000%	(excluding subsidies of discounts)	Deposit			
Vacation Care (cost of excursions included in fee) Standard Fee       Partial Cost       per child, per day       65.00       0%         OUTSIDE SCHOOL HOURS CARE - MISCELLANEOUS SERVICES Children's Activities       Mill Cost       per child, per activity       0.00 - 50.00       0%         AFTER SCHOOL / VACATION CARE LATE FEES       Full Cost       per child, per activity       0.00 - 50.00       0%	After School Care				
Vacation Care (cost of excursions included in fee) Standard Fee       Partial Cost       per child, per day       65.00       0%         OUTSIDE SCHOOL HOURS CARE - MISCELLANEOUS SERVICES Children's Activities       Full Cost       per child, per activity       0.00 - 50.00       0%         AFTER SCHOOL / VACATION CARE LATE FEES       Set School / VACATION CARE LATE FEES       Set School / VACATION CARE LATE FEES       Set School / VACATION CARE LATE FEES	Standard Fee	Partial Cost		29.00	0%
(cost of excursions included in fee) Standard FeePartial Cost per child, per day65.000%OUTSIDE SCHOOL HOURS CARE - MISCELLANEOUS SERVICES Children's Activities Children's ActivitiesFull Costper child, per activity0.00 - 50.000%AFTER SCHOOL / VACATION CARE LATE FEESServiceServiceServiceServiceServiceServiceAFTER SCHOOL / VACATION CARE LATE FEESServiceServiceServiceServiceServiceServiceServiceStandard FeeServiceServiceServiceServiceServiceServiceServiceServiceServiceStandard FeeServiceServiceServiceServiceServiceServiceServiceServiceServiceServiceServiceServiceServiceServiceServiceServiceServiceServiceServiceServiceServiceServiceServiceServiceServiceServiceServiceServiceServiceServiceServiceServiceServiceServiceServiceServiceServiceServiceServiceServiceServiceServiceServiceServiceServiceServiceServiceServiceServiceServiceServiceServiceServiceServiceServiceServiceServiceServiceServiceServiceServiceServiceServiceServiceServiceServiceServiceServiceServiceServiceServiceServiceService </td <td></td> <td></td> <td>per afternoon</td> <td></td> <td></td>			per afternoon		
Standard FeePartial Costper child, per day65.000%OUTSIDE SCHOOL HOURS CARE - MISCELLANEOUS SERVICES Children's ActivitiesFull Costper child, per activity0.00 - 50.000%AFTER SCHOOL / VACATION CARE LATE FEESServicesServicesServicesServices0.00 - 50.000%	Vacation Care				
OUTSIDE SCHOOL HOURS CARE - MISCELLANEOUS SERVICES Children's Activities Children's Activities       Full Cost       per child, per activity       0.00 - 50.00       0%         AFTER SCHOOL / VACATION CARE LATE FEES       VACATION CARE LATE FEES       VACATION CARE LATE FEES       VACATION CARE LATE FEES	-				
OUTSIDE SCHOOL HOURS CARE - MISCELLANEOUS SERVICES Children's Activities Children's Activities       Full Cost       per child, per activity       0.00 - 50.00       0%         AFTER SCHOOL / VACATION CARE LATE FEES       VACATION CARE LATE FEES       VACATION CARE LATE FEES       VACATION CARE LATE FEES	Standard Fee	Partial Cost	•	65.00	0%
MISCELLANEOUS SERVICES         Children's Activities         Children's Activities         Full Cost       per child, per activity         AFTER SCHOOL / VACATION CARE LATE FEES			perday		
MISCELLANEOUS SERVICES         Children's Activities         Children's Activities         Full Cost       per child, per activity         AFTER SCHOOL / VACATION CARE LATE FEES	OUTSIDE SCHOOL HOURS CARE -				
Children's Activities       Full Cost       per child, per activity       0.00 - 50.00       0%         AFTER SCHOOL / VACATION CARE LATE FEES       V					
AFTER SCHOOL / VACATION CARE LATE FEES	Children's Activities				
AFTER SCHOOL / VACATION CARE LATE FEES	Children's Activities	Full Cost		0.00 - 50.00	0%
			per activity		
	AFTER SCHOOL / VACATION CARE LATE FEES				
Late Fees	Late Fees				
Up to 15 minutes after the session ends or service closes Partial Cost per family 20.00 0%	Up to 15 minutes after the session ends or service closes	Partial Cost	per family	20.00	0%
Between 16 - 30 minutes after the service closesPartial Costper family40.000%	Between 16 - 30 minutes after the service closes			40.00	0%
Between 31 - 45 minutes after the service closesPartial Cost per family60.000%			•		
Between 46 - 60 minutes after the service closesPartial Costper family80.000%	Between 46 - 60 minutes after the service closes	Partial Cost	per family	80.00	0%

SCHEDULE OF FEES &	CHARGES	6 2024/202 <u>5</u>		
Description	Pricing	Unit of	\$ Fee	GST
	Code	Measure		
COMMUNITY SERVICES				
ACTIVITY / COMMUNITY CENTRE MEALS				
Meal Fee waiver may be available on request				
(subject to conditions)				
Centre Meals Fee				
Fee	Partial Cost	per meal	0.00 - 20.00	0%
MEALS ON WHEELS SERVICE				
Operated from the City's Burrows Rd Distribution Centre.				
A Meal fee waiver may be available on request				
(subject to conditions)				
Meals - Provided to Home & Community Care Clients				
(HACC Funded) OR				
Meals - Provided to Commonwealth Funded				
Aged Care Packages				
(No HACC Funding)				
Meal Only (Standard)	Partial Cost		6.80	0%
Meal Only (Salad)	Partial Cost		6.80	0%
Dessert (subject to conditions)	Partial Cost		2.10	0%
Soup Only (subject to conditions)	Partial Cost	Meal	2.10	0%
Bread (subject to conditions)	Zero	Meal	-	0%
Snack Only	Partial Cost	Meal	2.00 - 10.00	0%
Service Provider Fee - Commonwealth funded Aged Care				
Packages and Non Resident Clients		N41		00/
Customers not eligible for Disability or Aged Care Funding subsidy or Non Resident	Full Cost	Meal	11.55	0%
Service Provider Fee - For National Disability Insurance				
Scheme (NDIS) funded Packages				<b>0</b> 0 <i>1</i>
Eligible NDIS Customers	Full Cost	Meal	11.55	0%

SCHEDULE OF FEES & CHARGES 2024/2025				
Description	Pricing Code	Unit of Measure	\$ Fee	GST
COMMUNITY PROGRAMS & SERVICES				
COMMUNITY BUS SCHEME				
Category A (Subject to CEO Approval)				
Partnership Programs with the City of Sydney	7			400/
Half Day (up to 4 hours)	Zero	per booking	-	10%
Full Day (over 4 hours)	Zero	per booking	-	10%
Additional overnight charge	Zero	per night	-	10%
Cleaning Fee - to be charged if buses not returned clean Refuelling Fee - to be charged if buses returned not refuelled		per booking per booking	103.00 65.00	10% 10%
		per beening	00.00	1070
Category B				
Non-profit Organisations / Community Groups / Disadvantaged Schools				100/
Full Day (over 4 hours)		per booking	31.00	10%
Additional overnight charge	Partial Cost		95.00	10%
Cleaning fee - to be charged if buses returned not cleaned		per booking	103.00	10%
Refuelling fee - to be charged if buses returned not refuelled		per booking	65.00	10%
Failure to notify a booking cancellation - Full Day		per booking	31.00	10%
Pre-trip Inspection Fee (hires travelling outside 100km radius of City of Sydney local government area)	Partial Cost	per booking	55.00	10%
Toll charges (cost of tolls used throughout hire)	Full Cost	per booking	Fee + GST	10%
Category C Other Groups / Non City of Sydney Organisations / Other Schools			440.00	100/
Half day (up to 4 hours)		per booking	110.00	10%
Full Day (over 4 hours)		per booking	187.00	10%
Additional overnight charge	Partial Cost		95.00	10%
Cleaning fee - to be charged if buses returned not cleaned		per booking	103.00	10%
Refuelling fee - to be charged if buses returned not refuelled		per booking	65.00	10%
Failure to notify a booking cancellation - Half Day		per booking	110.00	10%
Failure to notify a booking cancellation - Full Day		per booking	187.00	10%
Pre-trip Inspection Fee (hires travelling outside 100km radius of City of Sydney local government area)	Faitiai Cost	per booking	55.00	10%
Toll charges (cost of tolls used throughout hire)	Full Cost	per booking	Fee + GST	10%
Additional Fees for Provision of Bus Drivers Monday - Friday 8:15am to 5pm (minimum 4 hrs)	Market	per hour	55.00	10%
Monday - Friday 5pm to midnight (minimum 4 hrs)	Market	per hour	110.00	10%
Weekend - 7am - midnight (minimum 4hrs)	Market	per hour	110.00	10%
Public Holidays	Market	per hour	165.00	10%
<b>Fuel Usage Charge</b> To be approved by the Community Transport Coordinator prior to confirmation of bus booking	Dartial Coat	per km	0.50	10%
Fee	Partial Cost		0.50	10%
Insurance Excess Fee To recover the cost of any repairs below the City's				
insurance excess		nor incident	Eas + COT	400/
Costs incurred by the City	Full Cost	per incident	Fee + GST	10%

Description	Pricing	Unit of	\$ Fee	GST
	Code	Measure		
COMMUNITY PROGRAMS & SERVICES				
CITY SPACES PROGRAMS AND ACTIVITIES				
Includes centre based activities, classes, events and				
programs and online programs				
Programs, Activities and Outings				
Fee	Partial Cost	per activity	0.00 - 250.00	10%
Special Youth Events				
Activities and Excursions (recovery of the City's costs up to \$100)	Partial Cost	per person	Fee + GST	10%
Equipment Hire and Sales				
Equipment Hire	Partial Cost	per item	0.00 - 60.00	10%
Equipment and Materials Sales	Market	per item	Fee + GST	10%
Photocopies / Printing				
A4 Black & White	Market	per copy	0.20	10%
A3 Black & White	Market	per copy	0.30	10%
A4 Colour	Market	per copy	1.00	10%
A3 Colour	Market	per copy	2.00	10%

SCHEDULE OF FEES & CHARGES 2024/2025					
Description	Pricing Code	Unit of Measure	\$ Fee	GST	
BANNER POLES					
BANNER POLE ADVERTISING					
30% of fee to be paid as deposit on booking. The balance of the fee is invoiced and due once the banners are installed. If the order is cancelled within ninety (90) days					
of installation date, the deposit will be forfeited.					
Simple Sequence Establishment Fee (for less than 51 banner installations or dismantles) This fee applies once, on installation, and					
once on dismantling, per campaign.					
Fee	Market	per campaign	620.00	0%	
Installation and Dismantling Fee			00.00 400.00	00/	
Fee	Market	per banner	80.00 - 160.00	0%	
Cleaning					
Washing, Labelling & Packing	Market	per banner	14.00	0%	
Banner Recycling	Full Cost	per banner	9.00	0%	
Complex Converse					
<b>Complex Sequence</b> Establishment Fee (for less than 51 banner installations or dismantles)					
This fee applies once, on installation, and once on dismantling, per campaign.					
Fee	Market	per campaign	620.00	0%	
Installation and Dismantling Fee Fee	Market	per banner	92.00 - 170.00	0%	
Cleaning					
Washing, Labelling & Packing	Market	per banner	14.00	0%	
Banner Recycling	Full Cost	per banner	9.00	0%	
		F		• • •	
Commercial Rate					
Commercial Rate - Premium	Market	per banner per week	180.00	0%	
Commercial Rate - City	Market	per banner	140.00	0%	
Commercial Rate - Urban	Market	per week per banner per week	85.00	0%	
Charity Organisations (with DGR Status) Rate - Charity Organisations	Market	per banner per week	32.00	0%	
		-			
Not for Profit			70.00	00/	
Not For Profit Rate	Market	per banner per week	70.00	0%	
Government					
Government Rate - Premium	Market	per banner per week	142.00	0%	
Government Rate - City	Market	per banner per week	115.00	0%	
Government Rate - Urban	Market	per banner per week	70.00	0%	

Description	Pricing Code	Unit of Measure	\$ Fee	GST
BANNER POLES	COUE	Weasure		
BANNER POLE ADVERTISING				
30% of fee to be paid as deposit on booking. The balance of the fee is invoiced and due once the banners are installed. If the order is cancelled within ninety (90) days of installation date, the deposit will be forfeited.				
Sponsorship				
Charity Organisations (with DGR Status)				
Rate - Charity Organisations	Market	per banner per week	32.00	0%
Not for Profit				
Not for Profit Rate	Market	per banner per week	70.00	0%
Government				
Government Rate - Premium	Market	per banner per week	142.00	0%
Government Rate - City	Market	per banner per week	115.00	0%
Government Rate - Urban	Market	per banner per week	70.00	0%
Delivery fees				
Outside the Sydney Metropolitan Area	Market	per campaign	310.00	0%
Within the Sydney Metropolitan Area	Market	per campaign	172.00	0%
Order Variation Fee				
Order Variation Fee	Market	per campaign	465.00	0%
Urgency Fees				
Applicable when installers receive late banner deliveries close to the installation date				
Urgency Fee	Market	per campaign	850.00	0%

Description         Pricing Code         Unit of Measure         \$ Fee         GST           EVENTS HIRE OF EVENT ASSETS Production Items         Market         per item per week         0.00 - 600.00         10% per week           Scenic Items         Market         per item         0.00 - 650.00         10% per week           Scenic Installations         Partial Cost         per item         0.00 - 650.00         10%           EVENT TICKETING Event Ticket         Market         per person         0.00 - 400.00         10%           SALE OF EVENT ITEMS (INCLUDING BANNERS) Low Value Item (medium size/high volume/standard quality) Medium Value Item (medium size/high volume/standard quality) High Value Item (arge size/very limited volume/ exceptional quality)         Market         per item         0.00 - 200.00         10%           Stall / Vending Hire Stall Hire Vending Hire Fees         Market         per unit         0.00 - 3000.00         10%           Stall / Vending Hire Stall Hire Vending Hire Fee         Partial Cost         per person         13.00 - 50.00         10%           Marquee Hire Fee         Partial Cost         per unit         450.00         10%           Marquee Hire Fee         Partial Cost         per unit         450.00         10%           Training Session Fee         Partial Cost         per unit         450.00         <	SCHEDULE OF FEES & CHARGES 2024/2025					
HIRE OF EVENT ASSETSProduction ItemsMarketper item per week0.00 - 600.0010% per weekScenic ItemsMarketper item0.00 - 650.0010% per weekScenic InstallationsPartial Costper itemFee + GST10%EVENT TICKETING Event TicketMarketper person0.00 - 400.0010%SALE OF EVENT ITEMS (INCLUDING BANNERS) Low Value Item (small size/lingh volume/standard quality) Medium Value Item (medium size/limited volume/good quality) High Value Item (arge size/very limited volume/good quality) MarketMarketper item0.00 - 200.00 10%10%Stall / Vending Hire Stall / Vending Hire Stall / Vending Hire Stall I/ Vending HireMarketper unit0.00 - 3000.00 10%10%Sydney Lunar Festival Dragon Boat Races Individual Entrance FeePartial Costper person13.00 - 50.00 400.0010% 10%Marquee Hire FeePartial Costper unit450.00 400.0010% 10%Marquee Hire FeePartial Costper unit450.00 450.0010% 10%	Description	•		\$ Fee	GST	
Production ItemsMarketper item per week0.00 - 600.0010% per weekScenic ItemsMarketper item0.00 - 650.0010%Scenic InstallationsPartial Costper item0.00 - 650.0010%EVENT TICKETING Event TicketMarketper person0.00 - 400.0010%SALE OF EVENT ITEMS (INCLUDING BANNERS) Low Value Item (small size/limited volume/standard quality) Medium Value Item (medium size/limited volume/good quality) High Value Item (large size/very limited volume/ exceptional quality)Marketper item0.00 - 200.00 10%10%EVENT PARTICIPATION Stall / Vending Hire Stall Hire MarketMarketper unit0.00 - 3000.00 10%10%Stall / Vending Hire Stall / Stall / Stall Dragon Boat Races Individual Entrance FeePartial Costper person13.00 - 50.00 10%10%Marquee Hire FeePartial Costper unit400.00 - 3,500.0010%Marquee Hire FeePartial Costper unit450.00 - 650.0010%Training Session FeePartial Costper unit450.00 - 650.0010%	EVENTS					
Scenic ItemsMarketper week per week0.00 - 650.0010% per weekScenic InstallationsPartial Costper item0.00 - 650.0010%EVENT TICKETING Event TicketMarketper jerson0.00 - 400.0010%SALE OF EVENT ITEMS (INCLUDING BANNERS) Low Value Item (medium size/high volume/standard quality) Medium Value Item (medium size/high volume/standard quality) High Value Item (large size/very limited volume/good quality) High Value Item (large size/very limited volume/good quality) MarketMarketper item0.00 - 200.00 10%10%EVENT PARTICIPATION Stall / Vending Hire Vending Hire FeesMarketper unit0.00 - 3000.00 10%10%Sydney Lunar Festival Dragon Boat Races Individual Entrance FeePartial Costper person13.00 - 50.00 10%10%Marquee Hire FeePartial Costper unit450.00 2, 3,500.0010%Marquee Hire FeePartial Costper unit450.00 2, 650.0010%Training Session FeePartial Costper session0.00 - 255.0010%	HIRE OF EVENT ASSETS					
Scenic InstallationsPartial Costper week per itemFee + GST10%EVENT TICKETING Event TicketMarketper person0.00 - 400.0010%SALE OF EVENT ITEMS (INCLUDING BANNERS) Low Value Item (small size/high volume/standard quality) Medium Value Item (medium size/limited volume/good quality) High Value Item (large size/very limited volume/ exceptional quality)Market per item0.00 - 200.00 0.00 - 200.0010% 10%EVENT PARTICIPATION Stall / Vending Hire Stall Hire Vending Hire FeesMarket Marketper unit per item0.00 - 3000.00 10%10% 10%Sydney Lunar Festival Dragon Boat Races Individual Entrance Fee Team Entrance FeePartial Cost Partial Costper person per team13.00 - 50.00 400.00 10%10% 10%Marquee Hire FeePartial Cost Partial Costper unit Per unit450.00 650.0010% 10%Training Session FeePartial Cost Partial Costper unit Per unit450.00 650.0010%	Production Items	Market	-	0.00 - 600.00	10%	
EVENT TICKETING Event TicketMarketper person0.00 - 400.0010%SALE OF EVENT ITEMS (INCLUDING BANNERS) Low Value Item (medium size/limited volume/good quality) Medium Value Item (medium size/limited volume/good quality) High Value Item (large size/very limited volume/ exceptional quality)Marketper item0.00 - 200.0010%Marketper item0.00 - 200.0010%10%10%10%10%High Value Item (large size/very limited volume/ exceptional quality)Marketper item200.00 - 800.0010%Stall / Vending Hire Stall / Vending Hire Vending Hire FeesMarketper unit0.00 - 3000.0010%Sydney Lunar Festival Dragon Boat Races Individual Entrance FeePartial Costper person13.00 - 50.0010%Marquee Hire FeePartial Costper unit450.0010%Marquee Hire FeePartial Costper unit450.0010%Training Session FeePartial Costper session0.00 - 255.0010%	Scenic Items	Market		0.00 - 650.00	10%	
Event TicketMarketper person0.00 - 400.0010%SALE OF EVENT ITEMS (INCLUDING BANNERS) Low Value Item (small size/high volume/standard quality) Medium Value Item (medium size/limited volume/good quality) High Value Item (large size/very limited volume/ exceptional quality)Marketper item0.00 - 200.0010%Marketper item0.00 - 200.0010%10%10%Marketper item200.00 - 800.0010%Marketper item200.00 - 800.0010%exceptional quality)Marketper item200.00 - 800.00Stall / Vending HireMarketper unit0.00 - 3000.0010%Stall / Vending HireMarketper unit0.00 - 3000.0010%Sydney Lunar Festival Dragon Boat RacesMarketper person13.00 - 50.0010%Individual Entrance FeePartial Costper per senson13.00 - 50.0010%Marquee Hire FeePartial Costper unit450.0010%Marquee Hire FeePartial Costper unit450.0010%Training Session FeePartial Costper session0.00 - 255.0010%	Scenic Installations	Partial Cost	per item	Fee + GST	10%	
SALE OF EVENT ITEMS (INCLUDING BANNERS) Low Value Item (small size/high volume/standard quality) Medium Value Item (medium size/limited volume/good quality) High Value Item (large size/very limited volume/ exceptional quality)Market per itemper item0.00 - 200.0010%Market exceptional quality)Market Marketper item200.00 - 800.0010%Market exceptional quality)Market per itemper item600.0010%EVENT PARTICIPATION Stall / Vending Hire Stall Hire Vending Hire FeesMarket Marketper unit0.00 - 3000.0010%Sydney Lunar Festival Dragon Boat Races Individual Entrance FeePartial Cost Partial Costper person13.00 - 50.0010%Marquee Hire FeePartial Cost er unitper unit450.00 e 50.0010%Marquee Hire FeePartial Cost Partial Costper unit450.00 e 50.0010%Training Session FeePartial Cost Partial Costper session0.00 - 255.0010%	EVENT TICKETING					
Low Value Item (small size/high volume/standard quality) Medium Value Item (medium size/limited volume/good quality) High Value Item (large size/very limited volume/ exceptional quality)Market Marketper item0.00 - 200.00 200.00 - 800.00 10%EVENT PARTICIPATION Stall / Vending Hire Stall Hire Vending Hire FeesMarket Marketper unit per unit0.00 - 3000.00 0.00 - 3000.0010% 10%Sydney Lunar Festival Dragon Boat Races Individual Entrance FeePartial Cost Partial Costper per person per person per team13.00 - 50.00 400.00 10%10% 10%Marquee Hire FeePartial Cost 650.00per unit450.00 650.0010%Training Session FeePartial Cost Partial Costper unit0.00 - 255.0010%	Event Ticket	Market	per person	0.00 - 400.00	10%	
Medium Value Item (medium size/limited volume/good quality) High Value Item (large size/very limited volume/ exceptional quality)Market Marketper item200.00 - 800.00 600.00 - 1,000.0010% 10%EVENT PARTICIPATION Stall / Vending Hire Stall / Vending Hire Stall Pire FeesMarket Marketper unit out0.00 - 3000.00 10% 0.00 - 3000.0010% 10%Sydney Lunar Festival Dragon Boat Races Individual Entrance Fee Team Entrance FeePartial Cost Partial Costper per sension per unit13.00 - 50.00 10% 10%10%Marquee Hire FeePartial Cost 650.00per unit450.00 650.0010%Training Session FeePartial Cost Partial Costper unit450.00 coor - 255.0010%	SALE OF EVENT ITEMS (INCLUDING BANNERS)					
High Value Item (large size/very limited volume/ exceptional quality)Market per itemper item600.00 - 1,000.0010%EVENT PARTICIPATION Stall / Vending Hire Stall Hire Vending Hire FeesMarket Marketper unit per item0.00 - 3000.00 10%10%Sydney Lunar Festival Dragon Boat Races Individual Entrance FeePartial Cost Partial Costper person per team13.00 - 50.00 400.00 10%Marquee Hire FeePartial Cost 650.00per unit450.00 650.0010%Training Session FeePartial Cost Partial Costper unit450.00 650.0010%	Low Value Item (small size/high volume/standard quality)	Market	per item	0.00 - 200.00	10%	
exceptional quality) - 1,000.00 EVENT PARTICIPATION Stall / Vending Hire Stall Hire Market per unit 0.00 - 3000.00 10% Vending Hire Fees Market per item 0.00 - 3000.00 10% Sydney Lunar Festival Dragon Boat Races Individual Entrance Fee Partial Cost per person 13.00 - 50.00 10% Team Entrance Fee Partial Cost per team 400.00 10% Marquee Hire Fee Partial Cost per unit 450.00 10% Training Session Fee Partial Cost per session 0.00 - 255.00 10%	Medium Value Item (medium size/limited volume/good quality)	Market	per item	200.00 - 800.00	10%	
EVENT PARTICIPATIONStall / Vending HireStall HireMarketper unit0.00 - 3000.0010%Vending Hire FeesMarketper item0.00 - 3000.0010%Sydney Lunar Festival Dragon Boat RacesPartial Costper per son13.00 - 50.0010%Individual Entrance FeePartial Costper per son13.00 - 50.0010%Team Entrance FeePartial Costper unit400.0010%Marquee Hire FeePartial Costper unit450.0010%Training Session FeePartial Costper session0.00 - 255.0010%	High Value Item (large size/very limited volume/	Market	per item	600.00	10%	
Stall / Vending HireStall HireMarketper unit0.00 - 3000.0010%Vending Hire FeesMarketper item0.00 - 3000.0010%Sydney Lunar Festival Dragon Boat RacesPartial Costper per son13.00 - 50.0010%Individual Entrance FeePartial Costper per son13.00 - 50.0010%Team Entrance FeePartial Costper team400.0010%Marquee Hire FeePartial Costper unit450.0010%Training Session FeePartial Costper session0.00 - 255.0010%	exceptional quality)			- 1,000.00		
Stall HireMarketper unit0.00 - 3000.0010%Vending Hire FeesMarketper item0.00 - 3000.0010%Sydney Lunar Festival Dragon Boat RacesPartial Costper per son13.00 - 50.0010%Individual Entrance FeePartial Costper per son13.00 - 50.0010%Team Entrance FeePartial Costper per son13.00 - 50.0010%Marquee Hire FeePartial Costper unit450.0010%Training Session FeePartial Costper session0.00 - 255.0010%	EVENT PARTICIPATION					
Vending Hire FeesMarketper item0.00 - 3000.0010%Sydney Lunar Festival Dragon Boat Races Individual Entrance FeePartial Costper person per team13.00 - 50.00 10%10% 10%Team Entrance FeePartial Costper unit400.00 - 3,500.0010% 10%Marquee Hire FeePartial Costper unit450.00 - 650.0010% - 000 - 255.00Training Session FeePartial Costper session0.00 - 255.0010%	Stall / Vending Hire					
Sydney Lunar Festival Dragon Boat RacesIndividual Entrance FeePartial Costper person13.00 - 50.0010%Team Entrance FeePartial Costper team400.0010%Marquee Hire FeePartial Costper unit450.0010%Training Session FeePartial Costper session0.00 - 255.0010%	Stall Hire	Market	per unit	0.00 - 3000.00	10%	
Individual Entrance FeePartial Costper person13.00 - 50.0010%Team Entrance FeePartial Costper team400.0010%Marquee Hire FeePartial Costper unit450.0010%Training Session FeePartial Costper session0.00 - 255.0010%	Vending Hire Fees	Market	per item	0.00 - 3000.00	10%	
Team Entrance FeePartial Costper team400.0010%Marquee Hire FeePartial Costper unit450.0010%Training Session FeePartial Costper session0.00 - 255.0010%	Sydney Lunar Festival Dragon Boat Races					
Marquee Hire Fee       Partial Cost       per unit       450.00       10%         Training Session Fee       Partial Cost       per session       0.00 - 255.00       10%	Individual Entrance Fee	Partial Cost	per person	13.00 - 50.00	10%	
Marquee Hire FeePartial Costper unit450.0010%Training Session FeePartial Costper session0.00 - 255.0010%	Team Entrance Fee	Partial Cost	per team	400.00	10%	
Training Session FeePartial Costper session0.00 - 255.0010%				- 3,500.00		
Training Session FeePartial Costper session0.00 - 255.0010%	Marquee Hire Fee	Partial Cost	per unit	450.00	10%	
				- 650.00		
Insurance Fee Partial Cost per person 0.00 - 150.00 10%	Training Session Fee	Partial Cost	per session	0.00 - 255.00	10%	
	Insurance Fee	Partial Cost	per person	0.00 - 150.00	10%	


SCHEDULE OF FEES & CHARGES 2024/2025				
Description	Pricing Code	Unit of Measure	\$ Fee	GST
LEGAL		modouro		
DOCUMENT PREPARATION				
Document				
Positive Covenant or Restriction on the use of land	Full Cost	per document	550.00	10%
Simple Deed or Agreement	Full Cost	per document	1,650.00	10%
Short Form Planning Agreement (unamended standard form)	Zero	per document	-	10%
Short Form Planning Agreement (amended)	Full Cost	per document	1,650.00	10%
Simple or Standard Planning Agreement	Full Cost	per document	5,500.00	10%
Complex or Non-Standard Planning Agreement	Full Cost	per document	11,000.00	10%
INFORMATION MANAGEMENT				
<b>CITY RECORDS - FORMAL GIPAA APPLICATIONS</b>				
Formal Access Application (not personal information				
of applicant)				
Application Fee	Legislative	per request	30.00	0%
Processing Charge	Legislative	per hour	30.00	0%
Formal Access Application (personal information				
of applicant)	Logialativa	nor request	20.00	0%
Application Fee	Legislative	per request	30.00 30.00	0% 0%
Processing Charge after the first 20 hrs	Legislative	per hour	30.00	0%
Internal Review				
Application Fee	Legislative	per request	40.00	0%
CITY RECORDS - INFORMAL GIPAA REQUESTS				
Copies of Documents and Photographs				
Copies of documents and photographs are charged based on the costs incurred by the City.				
Digitisation of plans	Full Cost	per sheet	5.00	0%
Digitisation of files	Partial Cost	per folder	25.00	0%
		per file		
Digitisation (other than of files, photographs and plans)	Full Cost	per request	Fee	0%
Copies of Photographs				
Digitisation of photograph	Full Cost	per image	20.00	0%
5 1 5 1		1 5		
SUBPOENA PROCESSING				
Also see fees under Legal category - Document /				
File Preparation for Court				
Conduct Money				
Conduct Money	Full Cost	per application	30.00	0%

SCHEDULE OF FEES & CHARGES 2024/2025					
Description	Pricing	Unit of	\$ Fee		GST
	Code	Measure			
FINANCE					
RATES & VALUATION CERTIFICATES					
Section 603 Certificates - Local Government Act 1993					
Normal Fee (by Ministerial Decree)	Legislative	per certificate	100.00		0%
Bulk reprinting of rate notices					
Bulk hardcopy reprinting of rate notices -	Full Cost	per hour	Fee		10%
recovery of charges by the City's supplier					
<u>SECURITIES</u>					
Fee for Refundable Security Deposits & S7.11 Contributions					
Base Management Fee - BDD pre-2004 where applicable	Partial Cost	Deposit Amt	2.20	%	10%
FINANCE CHARGES					
Enquiry Fees					
Investigation Fee	Full Cost	per item	50.00		10%
Dishonoured Fee					
Cheques, Electronic Transactions, Credit Cards, etc	Partial Cost	per item	35.00		10%
Rates Refunds					
Rates Refund Fee	Partial Cost	per assessment	50.00		10%
Presentation Charges					
Presentations by City staff	Partial Cost	per event	0.00 - 2,500.00		10%
Presentations/technical advice to visiting organisations	Partial Cost	per day per event	0.00 - 2,500.00		10%
INTEREST ON OVERDUE DEBTS					
Interest on Overdue Rates					
Per annum rate, calculated daily:					
Interest Rate	Legislative	per assessment	10.50	%	0%
Interest on Other Overdue Debts					
Per annum rate, calculated daily:					
Interest Rate	Partial Cost	per debt	10.50	%	0%

SCHEDULE OF FEES & CHARGES 2024/2025				
Description	Pricing Code	Unit of Measure	\$ Fee	GST
SUSTAINABILITY				
BUILDING UPGRADE FINANCE				
Previously Environmental Upgrade Agreements				
Administration Fee				
Loan Amount - up to \$50,000	Partial Cost	per agreement	260.00	10%
Loan Amount - \$50,001 to \$200,000	Partial Cost	per agreement	1,300.00	10%
Loan Amount - \$200,001 to \$400,000	Partial Cost	per agreement	3,100.00	10%
Loan Amount - \$400,001 to \$800,000	Partial Cost	per agreement	6,200.00	10%
Loan Amount - \$800,001 to \$1,400,000	Partial Cost	per agreement	11,350.00	10%
Loan Amount - \$1,400,001 to \$2,500,000	Partial Cost	per agreement	11,350.00	10%
Loan Amount - \$2,500,001 to \$4,000,000	Partial Cost	per agreement	11,350.00	10%
Loan Amount - \$4,000,001 to \$8,000,000	Partial Cost	per agreement	11,350.00	10%
Loan Amount - \$8,000,001 to \$12,000,000	Partial Cost	per agreement	11,350.00	10%
Loan Amount - more than \$12,000,000	Partial Cost	per agreement	11,350.00	10%
Other Charges				
Late Payment Fee	Full Cost	per occasion	64.00	10%
			(plus court fees)	
Amendment Fee	Partial Cost	per amendment	360.00	10%
GREEN VILLAGES				
Green Villages Workshops				
In the event of the City of Sydney organising a				
Green Villages workshop for an organisation,				
the direct costs associated with this workshop				
may be charged to the organisation.				
Residents	Market	per registrant	0.00 - 60.00	10%
Non-Residents	Market	per registrant	0.00 - 60.00	10%
Organisations	Partial Cost	by negotiation	Fee + GST	10%
Non-Residents	Market	per registrant	0.00 - 60.00	

### Commercial Venue Hire

Fees and Charges 2024/25 Appendix 1





### Contents

Introduction	2
Overview	3
Hirer categories	4
Category 1 – For profit organisation / individual Category 2 – Not-for-profit organisation	4 4
Venue hire rates	5
Subsidised rates Seasonal pricing Bundled / all-inclusive / package rates Multiple day/long duration events Promotions Performing Arts technical services rates Support for Grant Recipients	5 5 6 6 6 6
Sydney Town Hall	7
Centennial Hall and Vestibule Lower Town Hall and The Vault Ancillary venues	7 8 9
Customs House	10
Barnet Long Room	10
Paddington Town Hall	11
Stapleton Hall	11
Equipment charges (all venues)	12
Audio equipment Lighting equipment Vision equipment Audio and visual packages Rigging equipment Staging equipment and services Soft goods and draping	12 14 16 19 21 22 24
Personnel and other additional charges (all venues)	25
Personnel Miscellaneous Surcharges / bonds Public liability insurance	25 27 28 28

**Cover Image**: Sydney Town Hall, Sydney – Photo by Katherine Griffiths / City of Sydney

## Introduction

The City of Sydney offers several landmark venues for hire, for corporate functions, wedding receptions, live performances, exhibitions, film shoots and other events.

These landmark venues are:

#### Sydney Town Hall

- Centennial Hall
- Lower Town Hall
- Ancillary venues

#### **Customs House**

Barnet Long Room

#### **Paddington Town Hall**

Stapleton Hall

These venues are managed by the City's Venue Management business unit. This document outlines the fees and charges for these landmark venues.



**Figure 1.** Paddington Town Hall – Photo by Paul Patterson / City of Sydney Fees and Charges Appendix 1 – 2

### Overview

The fees and charges for these landmark venues are categorised as follows:

- Venue hire
- Equipment hire
- Personnel, and
- Miscellaneous.

Venue hire fees are the fees applicable for hiring the venue for a period. These fees are calculated on an hourly rate, subject to a minimum number of hours per event type.

Equipment charges are charges for the hiring of audio, visual, and other equipment. They are commonly charged on a per item, per day basis. However the City does offer several packages, tailored to different types of events.

Personnel charges are charges for technical and event support staffing, to facilitate an event.

Miscellaneous charges relate to ancillary services which may be required to facilitate an event, including building management, sub-hiring, communications technology, and waste removal.

Please note the following in relation to pricing:

- Pricing in this document is valid from 1 July 2024 until 30 June 2025.
- All prices quoted include GST, unless stated otherwise.
- The basis of pricing is market rates, unless stated otherwise.

## Hirer categories

The City recognises two customer/hirer categories in relation to the hire of landmark venues, as follows:

#### Category 1 – For profit organisation / individual

- Any organisation (including federal / state governments) that operate their business with the purpose of generating revenue, and whose event may or may not contribute to that goal of revenue generation.
- A group or individual who, although their event has no revenue generation purpose, is holding a private activity (e.g. wedding, reception, dinner, meeting, cocktail party, etc).

#### Category 2 – Not-for-profit organisation

- Any organisation that does not operate to derive any profit, personal gain or benefits from its operation and whose purpose is to benefit the community through its activities.
- This includes charities and community organisations, both of which may aim to raise funds of which are spent on benefitting the wider community.
- To be considered as a Category 2 customer/hirer, the organisation must provide the City with a copy of their Letter of Incorporation or evidence of not-for-profit status.

### Venue hire rates

The City will negotiate a venue hire rate for landmark venues with customers, based on the nature and the requirements of the booking.

The factors which may be considered by the City, when negotiating a venue hire rate are outlined below.

#### Subsidised rates

- Subsidised rates (for venue hire only) may be available to registered not-for-profit and charitable organisations, and to public schools based in the City of Sydney local government area.
- Eligible customers may receive a discount of up to 50% on venue hire charges.
- Subsidised rates are not applicable to other fees and charges related to the booking (such as
  equipment hire, personnel and miscellaneous charges).
- To be eligible for subsidised rates, the hirer must be a registered not-for-profit organisation at the time of signing their event contract. Subsidised rates will not be backdated or applied retrospectively.
- Subsidised rates may be offered in conjunction with other promotions or seasonal pricing. This
  will be at the discretion of the City and subject to relevant terms and conditions.

#### Seasonal pricing

- Seasonal pricing / rate adjustments may apply.
- Where seasonal rates are applied, the base rate advertised below may increase or decrease accordingly.
- Seasonal rates may be applied to all or part of the booking period, or to individual days, at the discretion of the City.

#### Bundled / all-inclusive / package rates

- The City may, where appropriate, negotiate a bundled / all-inclusive / package rate, which incorporates charges for several different services and fees.
- This rate may be charged on a per person or per hour basis, or as a lump sum amount, or another applicable basis.
- This rate may include charges for third party suppliers required to facilitate the event and may include commissions or mark-ups, as appropriate.

#### Multiple day/long duration events

 The venue hire rate for multiple day events (of any type, excluding exhibitions) of 3 or more days are subject to negotiation.

#### Promotions

- The City may, from time to time as appropriate, implement and run promotional activities.
- These promotional activities may include, but not be limited to, offering booking incentives, discounts, and value-add incentives.
- Where the City determines to implement and run such promotional activities, the rate will be determined by the City as it sees fit, and in line with market conditions.


#### Performing Arts technical services rates

 The City may, from time to time, elect to support the performing arts by offering co-promotional, tiered, or seasonal rates on technical equipment and services.

These rates will only be available upon application to eligible hirers for live performance and performing arts events.

#### Support for Grant Recipients

 Not-for-Profit organisations awarded a venue hire support grant from the City (either in cash or value-in-kind) to be used towards a landmark venue hire booking, will be entitled to a 25% reduction on their equipment hire charges.



**Figure 2.** Centennial Hall, Sydney Town Hall – Photo by Paul Patterson / City of Sydney Fees and Charges Appendix 1 – 6

# Sydney Town Hall

#### Centennial Hall and Vestibule

Category	Total minimum hours per day	Total minimum venue hire charge (\$)	Hourly rate ¹
Catered rate	15	14,910	1,200
Standard rate	15	18,000	1,200
Standard half day rate	8	11,976	1,497
Wedding package	24	24,600	-
Elections	12	30,240	2,520
Dark day rate (non event day) ²	15	24,330	By negotiation
Load-in / load-out full day	-	_	By negotiation
Non-performance day	-	_	By negotiation

1 Hourly rate is the rate charged per hour, over and above the total minimum venue hire charge.

² Where the venue is hired over a period of multiple days, and not used on any particular day in that period, the dark day hire rate will apply.

These venues are not hired on an individual hourly rate, so the hourly rate only applies where the duration of the booking exceeds the total minimum hours per day.

#### Lower Town Hall and The Vault

Category	Total minimum hours per day	Total minimum venue hire charge (\$)	Hourly rate
Standard rate	4	3,260	815
Multi day rate ¹ (1-2 days)	10	7,490	749
Multi day rate ¹ (3-13 days)	10	5,840	584
Multi day rate ¹ (14 days+)	-	Upon application	Upon application
Elections ²	12	14,232	1,186
Dark day rate ³	8	7,672	By negotiation

¹ One combined patron entrance / exit only

² Separate patron entrance and exit

³Where the venue is hired over a period of multiple days, and not used on any particular day in that period, the dark day hire rate will apply



Figure 3. Centennial Hall, Sydney Town Hall – Photo by Katherine Griffiths / City of Sydney

#### Ancillary venues

Category	Total minimum hours per day	Total minimum venue hire charge (\$)	Hourly rate ¹
Lower Town Hall Foyer	4	952	238
Marconi Room (composite)	4	1,600	400
Marconi Terrace	4	2,460	615
Southern Function Room	4	916	229
Treasury Room	4	916	229
The Vault	4	916	229
Vestibule ²	5	4,675	935
VIP Boardroom	4	708	177

¹ Hourly rate is the rate charged per hour, over and above the total minimum venue hire charge. These venues are not hired on an individual hourly rate, so the hourly rate only applies where the duration of the booking exceeds the total minimum hours per day.

² Hiring of the Vestibule is at the discretion of the City and does not include access to Centennial Hall.



**Figure 4.** Barnet Long Room, Customs House at Circular Quay – Photo by Anna Kucera / City of Sydney

Fees and Charges Appendix 1 – 9

### **Customs House**

#### Barnet Long Room

Venue hire is inclusive of the Barnet Long Room, pre-function rooms, balcony and boardroom.

Category	Total minimum hours per day	Total minimum venue hire charge (\$)	Hourly rate ¹
Evening rate	5	2, 570	514
Half day rate (until 1:00pm)	4	2,100	525
Standard day rate	8	2,776	347
Exhibition	10	3,920	392
Load-in / load-out full day	_	_	By negotiation

¹ Hourly rate is the rate charged per hour, over and above the total minimum venue hire charge. These venues are not hired on an individual hourly rate, so the hourly rate only applies where the duration of the booking exceeds the total minimum hours per day.



Figure 5. Customs House, Circular Quay – Photo by Katherine Griffiths / City of Sydney

# Paddington Town Hall

#### **Stapleton Hall**

Inclusive of the bar, pre-function area and Oxford Street balcony.

Category	Total minimum hours per day	Total minimum venue hire charge (\$)	Hourly rate ¹
Half-day (until 2:00 pm)	5	2,600	520
Full day / evening	10	4,140	414
Multi day rate (3-13 days)	10	3,290	329
Multi day rate (14 days+)	10	By negotiation	By negotiation
Post-event load-out ²	4	1,140	285

¹ Hourly rate is the rate charged per hour, over and above the total minimum venue hire charge. These venues are not hired on an individual hourly rate, so the hourly rate only applies where the duration of the booking exceeds the total minimum hours per day.

² Post-event load-out is the rate charged the day after the event and is subject to availability.

# Equipment charges (all venues)

#### Audio equipment

All charges are per item (each), unless stated otherwise.

Prices are for equipment hire only. Personnel charges are additional, unless noted. All equipment and packages offered are subject to availability.

Charges for season equipment rental periods greater than 1 week, and / or turnkey solutions will be by quotation.

Speakers	Day rate each (\$)	Weekly rate each (\$)
Portable PA 2 speaker package	425	1,275
Portable PA 4 speaker package	550	1,650
Portable PA 6 speaker package	675	2,025
Portable PA 8 speaker package	700	2,100
Portable PA – Ti10 line array	1,000	3,000
Portable PA – Wedding band & PA package	2,450	7,350
Band Package – Small	500	1,500
Band Package – Medium	1,000	3,000
Band Package – Large (includes monitor console)	2,100	6,300
Speaker – personal monitor	50	150
Speaker – foldback	90	270
Speaker – full range	105	315
Speaker – sub	115	345
Speaker – amplifier	75	225
Media splitter	125	375

Speakers	Day rate each (\$)	Weekly rate each (\$)
Mixing console	Day rate each (\$)	Weekly rate each (\$)
Mixing console – Small format	150	450
Mixing console – Medium format	300	900
Mixing console – Large format	600	1800
Audio recording – archival (Stereo Mix)	175	N/A
Audio recording – Multitrack (Unmixed stems only)	300	N/A
DJ package (2 x deck, mixer & table)	600	1,800

Audio systems	Day rate each (\$)	Weekly rate each (\$)
Marconi and Southern Function Room audio system	350	1,050
Vestibule audio system	250	750
Externally sourced audio equipment / services	Cost + 20% service fee	Cost + 20% service fee

Microphones and communication	Day rate each (\$)	Weekly rate each (\$)
Microphone – cabled	15	45
Wireless comms – belt pack	115	345
Wireless – handheld radio microphone	165	495
Wireless – headset or lapel radio microphone	185	555
Wireless – in ear monitor	165	495

## Lighting equipment

All charges are per item (each), unless stated otherwise.

Prices are for equipment hire only. Personnel charges are additional, unless noted. All equipment and packages offered are subject to availability.

Charges for season equipment rental periods greater than 1 week, and / or turnkey solutions will be by quotation.

Lighting packages	Day rate each (\$)	Weekly rate each (\$)
Lighting package – base	3,500	10,500
Lighting package – enhanced	4,500	13,500
Lighting package – comprehensive	6,500	19,500
Lighting package – wedding	5,000	5,000
Lighting package – floor package	600	1,800
Lighting package – The Vestibule	750	2,250
Lighting package – Centennial Hall walls & ceiling	1,500	4,500
Lighting package – LTH additional room lighting (base)	900	2,700
Lighting package – LTH stage wash	290	870



Figure 6. Lower Town Hall, Sydney– Photo by Abril Felman / City of Sydney

Fees and Charges Appendix 1 – 14

#### Venue Hire

Light equipment	Day rate each (\$)	Weekly rate each (\$)
Light – LED par	30	90
Light – LED panel light (film/TV style)	75	225
Light – battery LED (6 pack)	180	540
Light – Pixel Strip (case of 20)	400	1200
Light – moving head profile / wash	175	525
Light – conventional	15	45
Light – follow spot	200	600
Light – festoon	75	225
Lighting desk – portable	100	300
Lighting desk – grand MA	Day rate each (\$)	Weekly rate each (\$)
Lighting desk – grand MA	350	1,050
Lighting desk – grand MA full size	500	1,500

Effect equipment	Day rate each (\$)	Weekly rate each (\$)
Hazer	250	750
Low fog – look solutions HP	500	1,500
Mirror ball	170	510
3 phase distribution board	75	225
Power lock – 25m 200A cable	150	450
Power lock – 200A distro	300	900
Externally sourced lighting equipment / services	Cost + 20% service fee	Cost + 20% service fee

## Vision equipment

All charges are per item (each), unless stated otherwise.

Prices are for equipment hire only. Personnel charges are additional, unless noted. All equipment and packages offered are subject to availability.

Charges for season equipment rental periods greater than 1 week, and / or turnkey solutions will be by quotation.

Camera and broadcast equipment	Day rate each (\$)	Weekly rate each (\$)
Broadcast camera package (includes body, lens, tripod, demands and monitor)	600	1,800
Camera package – MFT lens (includes body, lens and tripod)	300	900
Camera – PTZ	185	555
Camera – PTZ controller	200	600
Camera – PTZ camera package – Base (includes 4 x PTZ cameras and controller)	750	2,250
Camera – PTZ camera package – Comprehensive (includes up to 8 x PTZ cameras and controller)	1,350	2,250
Camera ISO – recorder only (per)	150	450

Monitors	Day rate each (\$)	Weekly rate each (\$)
Monitor – portable digital signage (LED display 65")	150	450
Monitor – portable digital signage (LED display 75")	180	540
Monitor – foldback / comfort	125	375
Monitor – preview	75	225

Projectors	Day rate each (\$)	Weekly rate each (\$)
Projector – desktop / meeting room	450	1,350
Projector – medium format	750	2,250

Projectors	Day rate each (\$)	Weekly rate each (\$)
Projector – large format – 25K	1,450	4,350
Projector – large format – 35K	1750	5,250
Projector lens – short throw	325	975
Projector lens – medium throw	275	825
Projector lens – long throw	375	1,125

Projection screens	Day rate each (\$)	Weekly rate each (\$)
Projection screen 14' x 8' – front or rear project	225	675
Projection screen 16' x 9' – front or rear project	300	900
Projection screen 20' x 11' – front project only	400	1,200
Projection screen 24' x 11' – front project only	450	1,350
Projection screen 30' x 10' – front project only	700	2,100
Projection screen 12m x 4m – front project only	900	2,700

Vision equipment	Day rate each (\$)	Weekly rate each (\$)
Vision switcher – ATEM with control surface	400	1,200
Vision switcher – HD8 ISO	450	1,350
Vision switcher – Constellation HD with control surface	850	2,550
Vision switcher – Barco S3 & EC50	2,000	6,000
Vision switcher surface – Barco EC50	500	1,500
Wireless SDI/HDMI system (per channel)	150	450
Vision scaler / converter	100	300
Vision micro converter	25	75

Venue Hire

Other equipment	Day rate each (\$)	Weekly rate each (\$)
Chairman's timer	125	375
Computer – laptop	150	450
Wireless presenter	75	225




Figure 7. Sydney Town Hall Sydney – Photo by Katherine Griffiths / City of Sydney

Fees and Charges Appendix 1 – 18

## Audio and visual packages

All charges are per day, unless stated otherwise.

Day rates include set-up and pack-down, unless stated otherwise.

Charges for season equipment rental periods greater than 1 week, and / or turnkey solutions will be by quotation.

Centennial Hall	Day rate each (\$)	Weekly rate each (\$)
Single screen 16' x 9' projection package (Blackmagic switcher)	3,650	10,950
Single screen 20' x 11' projection package (Blackmagic switcher)	5,000	15,000
Single screen 24' x 13.5' projection package (Blackmagic switcher)	5,750	17,250
Single screen 30' x 11' projection package (blend Barco switcher)	8,000	24,000
Single screen 12m x 4m projection package (blend Barco switcher)	9,000	27,000
Dual screen 16' x 9' projection package (Blackmagic switcher)	6,000	18,000
Dual screen 20' x 11' projection package (Blackmagic switcher)	7,500	22,500
Single centre 24' x 13.5' screen Dual 16' x 9' side screens gallery projection package (Blackmagic switcher)	9,750	29,250
Externally sourced vision equipment / services	Cost + 20% service fee	Cost + 20% service fee

Lower Town Hall	Day rate each (\$) ¹	Weekly rate each (\$) ¹
Audio package (includes audio, lighting and draping)	2,500	7,500
Single screen AV package (includes vision, audio, lighting and draping)	4,500	13,500
Dual screen AV package (includes vision, audio, lighting and draping)	5,500	16,500

¹ Includes set-up / pack-down labour

#### Venue Hire

Marconi Room and Southern Function Room	Day rate each (\$)	Weekly rate each (\$)
Live video stream of Centennial Hall	200	600
AV Systems	550	1,650

Audio Visual Systems (all)	Day rate each (\$)	Weekly rate each (\$)
Portable projector and screen	1,350	4,050
Portable projector, screen and PA	1,600	4.800
AV control rack (vision switcher, audio mixer and radio mic x 2)	450	1,350
Vision Control System (Ancillary Spaces)	750	2,250
Audio Control System (Ancillary Spaces)	500	1,500
Combined AV Control Systems (Ancillary Spaces)	1,200	3,600

Production suites	Unit of measure	Rate (\$) ¹
Vision – Archival recording (Minimum hours – 4 hours, includes operator & switcher, camera systems and operators additional)	Per hour	200
Vision – camera control suite (Minimum staffing 1 operator)	Per day	1,000
Vision – broadcast suite (Minimum staffing 2 operators)	Per day	1,750
Audio – record / broadcast suite (Minimum staffing 1 operator)	Per day	1,250
Full audio and video broadcast suite Minimum staffing 2 operators)	Per day	2,750

¹ Facilities only – minimum labour requirements apply as noted

#### Venue Hire

Additional technology	Unit of measure	Rate (\$)
Internet connection – Barnet Long Room only	Per line, per event	100
High speed internet connection – Sydney Town Hall	Per line, per event	125
Streaming service	Per event	On application

## **Rigging equipment**

All charges are per item (each), unless stated otherwise.

Prices are for equipment hire only. Personnel charges are additional, unless noted. All equipment and packages offered are subject to availability.

Charges for season equipment rental periods greater than 1 week, and / or turnkey solutions will be by quotation.

Rigging equipment	Day rate each (\$)	Weekly rate each (\$)
Chain hoist – temporary	170	510
Chain hoist – installed	190	570
Chain hoist motor control – 16 Way with pendant	350	1,050
Truss section – HD 33 tri	25	75
Truss section – F34 / HD square	25	75
Truss section – F45 square	35	105
Truss section – pre-rig	45	135
Truss section – HD stacking truss	55	165
Truss section – F34 circle section	40	120
Truss section – F34 corner / block	30	90
Truss – base plate	20	60
Top and bottom rigging – per point	25	75
Externally sourced rigging equipment / services	Cost + 20% service fee	Cost + 20% service fee

## Staging equipment and services

All charges are per item, unless stated otherwise.

Prices are for equipment hire only. Personnel charges are additional, unless noted. All equipment and packages offered are subject to availability.

Charges for season equipment rental periods greater than 1 week, and / or turnkey solutions will be by quotation.

Furniture and equipment ¹	Unit of measure	Rate (\$)
Carpet Runner Centennial Hall – front steps to eastern corridor	Per booking	300
Carpet Runner Centennial Hall – centre aisle	Per booking	500
Bar stool	Per booking	35
Tub chair	Per booking	45
Flip chart including pads and pens	Per booking	25
Lectern – Perspex	Each per week	125
Lectern – Procson	Each per week	75
Piano – Fazioli	Per booking	1,050
Piano – Kawai GX6	Per booking	825
Piano tuning – each	Per callout	350
Externally sourced staging equipment / services	Cost + 20% service fee	Cost + 20% service fee

¹ Available at Sydney Town Hall only

#### Venue Hire

Stage and stage equipment ¹	Unit of measure	Rate (\$)
Riser – decks	Each per week	75
Riser – handrail section – 1.2m	Each per week	35
Riser – kick rail / chair stop – 2.4m	Each per week	10
Riser – treads	Each per week	125
Riser – choir A step extension	Each per week	500
Riser – choir B step extension	Each per week	500
Riser – choir G step extension	Each per week	300
Riser – stage lip extension 18.0mW x 0.9mD	Each per week	600
Riser – stage lip extension 18.0mW x 1.2mD	Each per week	750
Riser – stage lip extension 18.0mW x 1.8mD	Each per week	1,125
Riser – stage lip extension 18.0mW x 2.4mD	Each per week	1,125
Riser – additional production desk	Each per week	60

¹ Available at Sydney Town Hall only

## Soft goods and draping

All charges are per item, unless stated otherwise.

Prices are for equipment hire only. Personnel charges are additional, unless noted. All equipment and packages offered are subject to availability.

Charges for season equipment rental periods greater than 1 week, and / or turnkey solutions will be by quotation.

Soft goods and draping	Unit of measure	Rate (\$)
Curtain track – 6m	Each per week	75
Drape – black wool 6.0mW x 4.5mH	Each per week	110
Drape – black wool 4.75w x 10.0mH	Each per week	150
Drape – black wool pipe and drape	Each per week	45
Drape – black molten 2.4mW x 6.0mH	Each per week	45
Drape – black wool gallery masking	Each per week	180
Drape – black wool LTH screen masking	Each per week	200
Drape – Scrim or Cyc 6mH	Each per week	400
Drape – Scrim or Cyc 9mH	Each per week	600
Drape – Starcloth LED colour	Each per week	350
Drape – Under Gallery curtain – 3m	Each per week	75
Drape – Under Gallery curtain with track – 3m	Each per week	200
Pipe and drape – base plate and push up pole	Each per week	25
Pipe and drape – cross bar	Each per week	10
Pipe and drape – drape	Each per week	40
Pipe and drape – operator surround	Each per week	100
Externally sourced soft goods / draping equipment / services	_	Cost + 20% service fee

# Personnel and other additional charges (all venues)

#### Personnel

Personnel rates are applicable to all venues and external locations under the management of the Venue Management business unit.

The following conditions apply to all personnel charges.

- 1. A minimum 4-hour call applies to all personnel charges.
- 2. All rates are per person per hour.
- 3. A public holiday loading/surcharge will apply to **ALL PERSONNEL**. This is charged at 175% of the standard Monday to Saturday hourly rate.

Operations and front of house staff	Time periods	Rate/hour (\$)
Cleaner	Monday to Saturday	67
Cleaner	Sunday	100
Venue supervisor / manager	Monday to Saturday	113
Venue supervisor / manager	Sunday	145
Operations crew	Monday to Saturday	75
Operations crew	Sunday	100
Usher / Cloakroom attendant	Monday to Saturday	55
Usher / Cloakroom attendant	Sunday	70

#### Venue Hire

Security staff	Time periods	Rate/hour (\$)
Security guard / RSA Marshall	Monday to Saturday	70
Security guard / RSA Marshall	Sunday	110
Loading dock attendant	Monday to Saturday	70
Loading dock attendant	Sunday	110

Technical staff	Time periods	Rate/hour (\$)
Set-up crew	Monday to Saturday	88
Set-up crew	Sunday	110
Technical crew	Monday to Saturday	98
Technical crew	Sunday	125
Operator	Monday to Saturday	105
Operator	Sunday	130
Senior operator	Monday to Saturday	113
Senior operator	Sunday	145
Specialist operators	Monday to Sunday	POA
Technical / production manager	Monday to Saturday	145
Technical / production manager	Sunday	180

## Miscellaneous

Event facilitation	Unit of measure	Rate (\$)
Sydney Town Hall fire isolation – minimum isolation time 4-hours (including 1 hour for haze to clear)	Per hour	275
Paddington Town Hall fire isolation – minimum isolation time 4-hours (including 1 hour for haze to clear)	Per hour	210
Loading dock traffic management fee – Sydney Town Hall only	Per occasion	POA
Centennial Hall clerestory window black out	Each per occasion	POA
Paddington Town Hall catering facilities deep clean (when kitchen/bar used)	Per occasion	1,100
Catering facilities – catering stand asides only	Per hour	265 ¹
Catering facilities deep clean – catering stand asides only	Per occasion	1,100

¹ Minimum 4 hours per day

Waste	Unit of measure	Rate (\$)
Refuse collection fee – at cost to Council	On quotation	Cost to Council
Waste removal – clothing sales and bulk rubbish	Each per occasion	POA

Other	Unit of measure	Rate (\$)
Goods and services booked on behalf of Hirer (sub hire services)	_	Cost to Council + 20%
Filming and photography – all locations Ultra-Low Impact	1-hour call	250
Filming and photography – all locations Low Impact	2-hour call	750
Filming and photography – all locations	4-hour call	1,500

Other	Unit of measure	Rate (\$)
Medium Impact		
Filming and photography – all locations High Impact	6-hour call	3,000
Contract revision fee	Each	250
Heritage tape roll	Each	35

## Surcharges / bonds

Category	Unit of measure	Rate (\$)
Venue hire security bond	Per booking	3,000
Venue hire security bond – high impact events	Per booking	7,500

### Public liability insurance

All parties hiring City facilities are required to provide proof of \$10 million public liability insurance before a venue booking can be confirmed.

Individuals and small community groups unable to provide insurance cover may apply to be covered under the City's Community Engagement Liability Policy, at the following rates:

Category	Unit of measure	Rate (\$)
Level 1 Venue hire fee < \$450 (excluding GST)	Per booking	30
Level 2 Venue hire fee \$450-\$1,800 (excluding GST	Per booking	110
Level 3 Venue hire fee > \$1,800 excluding GST	Per booking	225



Fees and Charges 2024/25 Appendix 2



The City of Sydney acknowledges the Gadigal of the Eora Nation as the Traditional Custodians of our local area.

# Contents

## Civic Spaces, Parks and Sporting Fields

Introduction	2
Civic Spaces	3
Iconic Parks	5
Neighbourhood Parks	6
Pocket Parks	8
Sporting Fields	21

2

Cover Image: Womerah Gardens, Darlinghurst – Photo by Renee Nowytarger, City of Sydney

### Introduction

The City of Sydney's parks and open spaces are amongst the community's most highly valued assets, providing for the diverse recreational needs of our communities. Our park and open space network encompasses approximately 212ha throughout the City of Sydney local government area, providing both active and passive places for the community's use and enjoyment.

There are over 400 parks and open spaces of various sizes, from pocket parks to extensive regional parklands, as well as civic spaces. They are broadly categorised as follows:

**Civic spaces** are formal public spaces, usually in an urban setting. Civic spaces include squares, plazas and malls, or spaces associated with the forecourt of a building. These spaces are usually hard surfaced, but may accommodate passive recreation, depending on their size.

**Iconic parks** are parks that are of cultural and historical significance, or of a significant size or in a prominent location. These parks have high visitation rates from surrounding suburbs, across the City of Sydney or beyond the City, including tourists.

**Neighbourhood parks** are larger parks within villages and suburbs that have high visitation rates and have greater levels of amenity and infrastructure. These parks usually incorporate areas of turf, trees and garden beds. Depending on their size, these parks can support a variety of functions, including unstructured recreation and organised sport. Neighbourhood parks may also include facilities such as sports fields, playgrounds and toilets.

**Pocket parks** are smaller parks and reserves (of less than 2,000m² in area), some of which may be built on street closures. These parks provide informal recreational areas, serving surrounding residents, and usually only accommodate a single function, such as usage as a playground. Some limited facilities may be provided.

**Sporting fields** are areas of landscaped turf and synthetic surfaces purposed for club and professional sport, both games and training.

This document lists the individual parks, sporting fields and open spaces within the City of Sydney local government area.

## **Civic Spaces**

#### List of Civic spaces in the City of Sydney local government area

Civic Spaces are formal public spaces, usually in an urban setting. Civic spaces include squares, plazas and malls, or spaces associated with the forecourt of a building. These spaces are usually hard surfaced, but may accommodate passive recreation, depending on their size. Civic spaces in the City of Sydney are listed below:

Civic space name	Address	Suburb
Jubilee Fountain Plaza	Glebe Point Road, corner of Parramatta Road	Camperdown
Chard Stairs streetscape	Forbes Street, between St Peters Lane and William Street	Darlinghurst
International Square	William Street / Kings Cross Tunnel	Darlinghurst
Oxford Square	Oxford Square, Burton Street and Riley Street	Darlinghurst
Taylor Square	corner of Oxford Street and Bourke Street	Darlinghurst
Wilson Street open space	between Ivy Street and Ivy Lane	Darlington
Erskineville Square	Erskineville Road, between Charles Street and Burren Street	Erskineville
Dixon Street streetscape 1	Dixon Street, between Little Hay Street and Goulburn Street	Haymarket
Dixon Street streetscape 2	Dixon Street, between Little Hay Street and Goulburn Street	Haymarket
Railway Square	1 Eddy Avenue, east of intersection between Pitt Street, George Street, Quay Street and Lee Street	Haymarket
Agar Steps	between Kent Street and Observatory Hill, adjacent to 96-108 Kent Street	Millers Point
Georgina Street civic space	Georgina Street at Fitzroy Lane	Newtown
Josephson Street streetscape	corner of Flinders Street	Paddington
Llankelly Place civic space	Llankelly Place, between Darlinghurst Road and Springfield Mall	Potts Point
Orwell Street civic space	17A Orwell Street	Potts Point
Springfield Gardens	Springfield Avenue	Potts Point

Civic space name	Address	Suburb
Ward Avenue civic space	corner of Ward Avenue and Roslyn Street	Potts Point
Miller Street civic space	Miller Street Plaza, 55A Miller Street	Pyrmont
Pyrmont Street civic space	corner of Pyrmont Bridge Road	Pyrmont
Scott Street Plaza	52A Harris Street	Pyrmont
High Holborn Street streetscape	corner of Cleveland Street	Surry Hills
Cathedral Square	College Street	Sydney
Chifley Square	Hunter Street, between Elizabeth Street and Phillip Street	Sydney
Customs House Square	31A Alfred Street, between Young Street and Loftus Street	Sydney
Gateway Building Reserve	Alfred Street, between Loftus Street and Pitt Street	Sydney
Herald Square	Alfred Street, between Pitt Street and George Street	Sydney
Regimental Square	Wynyard Street, corner of George Street	Sydney
Richard Johnson Square	Bligh Street, corner of Hunter Street	Sydney
Scout Place	Alfred Street, between Phillip Street and Young Street	Sydney
Sydney Square	George Street, between Town Hall and St Andrews Cathedral	Sydney
Sydney Place civic space	between Dowling Street and McElhone Street	Woolloomooloo
Tom Uren Place	90-94 Bourke Street	Woolloomooloo

## **Iconic Parks**

#### List of iconic parks in the City of Sydney local government area

Iconic parks have cultural and historical significance, are of significant size or are in a prominent location. These parks have high visitation rates from surrounding suburbs, across the City of Sydney, and beyond the City, including tourists. Iconic parks in the City of Sydney are listed below:

Iconic park name	Address	Suburb
Sydney Park	Sydney Park Road	Alexandria
Bicentennial Park No. 2	Federal Road	Annandale
Federal Park No. 1	363 Nelson Street	Annandale
Federal Park No. 2	363 Nelson Street	Annandale
Victoria Park	1001 City Road	Camperdown
Arthur McElhone Reserve	1A Billyard Avenue	Elizabeth Bay
Harold Park	91A Ross Street	Forest Lodge
Bicentennial Park No. 1	Federal Road	Glebe
Dr H J Foley Rest Park	140 Glebe Point Road	Glebe
Jubilee Park	2 Federal Road	Glebe
Wentworth Park	9 Wentworth Park Road	Glebe
Belmore Park	(west of Railway), 191 Hay Street	Haymarket
Observatory Hill Park	1001 Upper Fort Street	Millers Point
Pirrama Park	20-24 Pirrama Road	Pyrmont
Redfern Park	51 Redfern Street	Redfern
Rushcutters Bay Park	6 Waratah Street	Rushcutters Bay
Prince Alfred Park	1003 Chalmers Street	Surry Hills
Hyde Park North	110 Elizabeth Street	Sydney
Hyde Park South	120 Elizabeth Street	Sydney
Macquarie Place Park	36 Bridge Street	Sydney
Wynyard Park	1001 York Street	Sydney
Cook & Phillip Park	1B Cathedral Street	Woolloomooloo
The Drying Green	103 Portman Street	Zetland

Fees and Charges Appendix 2 – 5

## Neighbourhood Parks

#### List of neighbourhood parks in the City of Sydney local government area

Neighbourhood parks are larger parks within villages and suburbs that have high visitation rates and have greater levels of amenity and infrastructure. These parks usually incorporate areas of turf, trees and garden beds. Depending on their size, these parks can support a variety of functions, including unstructured recreation and organised sport. Neighbourhood parks may also include facilities such as sports fields, playgrounds and toilets. Neighbourhood parks in the City of Sydney are listed below:

Neighbourhood park name	Address	Suburb
Alexandria Park	10 Buckland Street	Alexandria
Perry Park	1B Maddox Street, corner of Bourke Road	Alexandria
Beaconsfield Park	54 Queen Street	Beaconsfield
Chippendale Green	48 O'Connor Street	Chippendale
Peace Park	70-80 Myrtle Street, between Pine Street and Buckland Street	Chippendale
Green Park	301 Victoria Street, corner of Burton Street and Darlinghurst Road	Darlinghurst
Charles Kernan Reserve	296-304 Abercrombie Street	Darlington
Beare Park	13 Esplanade Road	Elizabeth Bay
Fitzroy Gardens	64-68 Macleay Street	Elizabeth Bay
Harry Noble Reserve	1A Elliott Avenue, corner of Swanson Street	Erskineville
Wood Street Playground	22 Wood Street	Forest Lodge
Blackwattle Bay Park	55 Leichhardt Street	Glebe
Glebe Foreshore Walk East	between Cook Street and Ferry Road	Glebe
Glebe Foreshore Walk Stage 5	1 Taylor St Glebe, between Ferry Road and Bridge Road	Glebe
Glebe Foreshore Walk West	Foreshore walk, between Glebe Point Road and Leichhardt Street	Glebe
Pope Paul VI Reserve	505A Glebe Point Road, corner of Federal Road	Glebe
Hollis Park	168-184 Wilson Street	Newtown

Neighbourhood park name	Address	Suburb
Embarkation Park	82 Cowper Wharf Road, entrance to park off Victoria Street	Potts Point
Giba Park	2A Point Street	Pyrmont
James Watkinson Reserve	1A Mill Street	Pyrmont
Garraway Park	101C Dalmeny Avenue	Rosebery
Kimberley Grove Reserve	81 Dalmeny Avenue, corner of Kimberley Grove	Rosebery
Turruwul Park	115 Rothschild Avenue	Rosebery
Eddie Ward Park	45 Marlborough Street, corner of Devonshire Street	Surry Hills
Harmony Park	147 Goulburn Street, corner of Brisbane Street	Surry Hills
Shannon Reserve	450 Crown Street	Surry Hills
Lang Park	1 Lang Street, corner of York Street	Sydney
Crown Park	22A Crystal Street	Waterloo
Crystal Park	7A Crystal Street	Waterloo
The Rope Walk	10 Archibald Avenue	Waterloo
Waterloo Park	1B Elizabeth Street	Waterloo
Waterloo Park / Mount Carmel	2B Elizabeth Street	Waterloo
Wulaba Park	30 Amelia Street	Waterloo
906 Bourke Street	906 Bourke Street	Zetland
Gunyama Park	17 Zetland Avenue	Zetland
Joynton Park	21 Gadigal Avenue	Zetland
Mary O'Brien Reserve	13A Joynton Avenue	Zetland
Matron Ruby Grant Park	3 Joynton Avenue	Zetland
Nuffield Park	3 Hutchinson Walk	Zetland
Tote Park	7 Grandstand Parade	Zetland

## Pocket Parks

#### List of pocket parks in the City of Sydney local government area

Pocket parks are smaller parks and reserves, of less than 2,000m² in area, some of which may be built on street closures. These parks provide informal recreational areas, serving surrounding residents, and usually only accommodate a single function, such as usage as a playground. Some limited facilities may be provided. Pocket parks in the City of Sydney are listed below:

Pocket park name	Address	Suburb
Belmont Street Reserve	between Maddox Street and Harley Street	Alexandria
Belmont Street Streetscape	outside 336 Belmont Street	Alexandria
Bowden Playground	103A Lawrence Street, corner of Harley Street	Alexandria
Daniel Dawson Playground	2-18 Wyndham Street	Alexandria
Dibbs Street Reserve	15-25 Dibbs Street	Alexandria
Green Square	intersection of Bourke Road, O'Riordan Street and Wyndham Street	Alexandria
Jack Shuttleworth Reserve	51 Mitchell Road, corner of Renwick Street	Alexandria
Lawrence Street Closure	outside 274 Lawrence Street	Alexandria
Les White Reserve	170-172 Mitchell Road	Alexandria
Mitchell Road Reserve	40-42 Mitchell Street, corner of Buckland Lane	Alexandria
Renwick Street Playground	42-46 Renwick Street, near corner of Jennings Street	Alexandria
Sheas Creek Shared Path	42A-44 Maddox Street	Alexandria
Munn Reserve	Munn Street, corner of Argyle Place and High Street	Barangaroo
Janet Beirne Reserve	235 Victoria Street	Beaconsfield
McConville Reserve	22A O'Riordan Street	Beaconsfield
City Road Reserve	City Road, corner of Cleveland Street	Camperdown
Larkin Street Park	2-10 Larkin Street	Camperdown
Lyons Rd Reserve	106 Parramatta Road, corner of Lyons Road	Camperdown

Pocket park name	Address	Suburb
The Western Block	19-25 Lyons Road	Camperdown
Whelan Reserve	4010 Centennial Square	Centennial Park
Balfour Street Park	between Wellington Street and O'Connor Street	Chippendale
Daniels Street Reserve	12 Daniels Street	Chippendale
Paints Lane Garden Reserve	corner of Paints Lane and Moorgate Lane	Chippendale
Regent Street Corner Streetscape	Regent Street, corner of Cleveland Street	Chippendale
Smithers Street Pocket Park	Smithers Street, corner of Levey Street	Chippendale
Strickland Park	59-61 Balfour Street	Chippendale
Albert Sloss Reserve	225-245 Palmer Street	Darlinghurst
Arthur Reserve	4 Oswald Lane, corner of Craigend Street	Darlinghurst
Barcom Avenue Park	240-274 Barcom Avenue	Darlinghurst
Chisholm Street Reserve	2-6 Hannam Street, corner of Chisholm Street	Darlinghurst
Frances Newton Reserve	222 Palmer Street	Darlinghurst
Gilligan's Island	1096 Bourke Street (Taylor Square)	Darlinghurst
Kings Lane Reserve	Kings Lane, between Thompson Street and Bourke Street	Darlinghurst
Lacrozia Playground	218-228 Barcom Avenue	Darlinghurst
Nimrod Street Rest Area	14 Nimrod Street, corner of Caldwell Street	Darlinghurst
O'Brien Lane Reserve	237-241 Bourke Street	Darlinghurst
Ronald Shores Reserve	corner of Ward Avenue and Kings Cross Road	Darlinghurst
Rosebank Park	3B Farrell Avenue	Darlinghurst
Surrey Street Playground	69A Surrey Street	Darlinghurst
Three Saints Square	corner Barcom Avenue and Oxford Street	Darlinghurst
Womerah Gardens	25a Womerah Avenue	Darlinghurst
Yurong Street Reserve	corner of Stanley Street	Darlinghurst

Pocket park name	Address	Suburb
Shepherd Street Reserve	corner of Boundary Street	Darlington
Vine Street Playground	1 Thomas Street	Darlington
Vine Street Reserve	39 Vine Street	Darlington
Parbury Lane Park	Lower Fort Street	Dawes Point
Pottinger Park East	3-5 Pottinger Street	Dawes Point
Pottinger Park West	The Paddock, 36-38 Pottinger Street	Dawes Point
Trinity Avenue Playground	24 Trinity Avenue	Dawes Point
John Armstrong Reserve	23A Greenknowe Avenue	Elizabeth Bay
Lawrence Hargrave Reserve	9 Elizabeth Bay Road	Elizabeth Bay
Macleay Reserve	1080 Elizabeth Bay Road	Elizabeth Bay
Rotary Park	1 Ithaca Road	Elizabeth Bay
Ada Villa Terrace	59 Erskineville Road	Erskineville
Albert Street Reserve	1 Albert Street, corner of Baldwin Street	Erskineville
Amy Street Reserve	3-5 Amy Street	Erskineville
Bamal Way	between Coulson Street and Sydney Park Road	Erskineville
Binning Street Reserve	corner of Swanson Street	Erskineville
Burren Street Playground	86-90 Burren Street	Erskineville
Coulson Street Reserve	Coulson Street, corner of Flora Street (opposite Devine Street)	Erskineville
Devine Street Reserve	51 Devine Street, corner of Flora Street and Bray Street	Erskineville
Ellen Lawman Rest Area	116-126 Erskineville Road, between John Street and Charles Street	Erskineville
Erskineville Park and Oval surrounds	147A Mitchell Road, corner of Mitchell Road and Copeland Street	Erskineville
Ethel Street Playground	1B Ethel Street, corner of Clara Street	Erskineville
Flora and Knight Reserve	41-47 Knight Street, corner of Flora Street	Erskineville
George Street Reserve	194 George Street	Erskineville

Appendix 2 – 10

Pocket park name	Address	Suburb
Green Ban Park	1-5 Ada Villas Terrace, corner of Albert Street and Erskineville Road	Erskineville
Green Bans Park	40-48 Erskineville Road	Erskineville
John Street Rest Area	John Street, corner of Albert Street	Erskineville
Kirsova No. 1 Playground	67 McDonald Street	Erskineville
Kirsova No. 2 Playground	136-140 George Street	Erskineville
Maureen Oliver Reserve	2-4 John Street, corner of Erskineville Road	Erskineville
Pinkstone Playground	16 Septimus Street, corner of Baldwin Street	Erskineville
Bridge Street Rest Area	Bridge Street, corner of Swanson Street	Erskineville
Rochford Street Closure	between Munni Street and Victoria Street	Erskineville
Rochford Street Playground	109-113 Rochford Street	Erskineville
Solander Park	38 Park Street	Erskineville
Swanson Street Reserve	corner of Swanson Street and Railway Parade	Erskineville
Sydney Street Reserve	Sydney Street, at Swanson Street	Erskineville
Albert Street Pocket Park	corner of Albert Street and Burren Street	Eveleigh
Alexander Street Reserve	41 Henderson Road Eveleigh	Eveleigh
South Sydney Rotary Park No. 1	53 Henderson Road	Eveleigh
South Sydney Rotary Park No. 2	53 Henderson Road	Eveleigh
South Sydney Rotary Park No. 3	53 Henderson Road	Eveleigh
Alfred Road Reserve	71 Alfred Road	Forest Lodge
Arcadia Park	93-137 Ross Street	Forest Lodge
Arundel Street Reserve	181 Arundel Street	Forest Lodge
AV Henry Reserve	The Crescent	Forest Lodge
Canal (Water Board) Reserve	9A Minogue Crescent, between Wigram Road and AV Henry Reserve	Forest Lodge
Creek Street Reserve	22 Wood Street, between Wigram Road and Hereford Street	Forest Lodge

Appendix 2 – 11

Pocket park name	Address	Suburb
Cullen Close Closure	between Ross Street and The Crescent	Forest Lodge
Grattan Close Park	corner of Minogue Crescent	Forest Lodge
JV McMahon Reserve	11 Minogue Crescent	Forest Lodge
Lewis Hoad Reserve	16A Minogue Crescent, between Wigram Rd and the PCYC	Forest Lodge
May Pitt Playground	205-209 St Johns Road	Forest Lodge
Minogue Crescent Reserve	8A Minogue Crescent, between the PCYC and 6-10 Minogue Crescent	Forest Lodge
Orphan School Creek, Caldwell Park (Orphan School Creek)	22 Wood Street	Forest Lodge
PCYC	16 Minogue Crescent	Forest Lodge
Ross Street Playground	22 Minogue Crescent, corner of Charles Street	Forest Lodge
Ross Street Reserve	118C Hereford Street	Forest Lodge
Seamer Street Reserve	74 Catherine Street, corner of Seamer Street	Forest Lodge
Toxteth Park	93-137 Ross Street	Forest Lodge
Wigram Road Reserve	150A Wigram Road	Forest Lodge
Wood Street Lands	4-6 Wood Street	Forest Lodge
Alice Lee Reserve	25 Burton Street	Glebe
Arthur (Paddy) Gray Reserve	55A Hereford Street	Glebe
Blackwattle Playground	47 Leichhardt Street	Glebe
Bridge Road Pocket Park	corner of Colbourne Avenue	Glebe
Cardigan Street Park	17 Cardigan Street, between Darghan Street, Darling Lane, and Darling Street	Glebe
Darghan Street Steps	Darghan Street, corner of Railway Street	Glebe
Ernest Pederson Reserve	24A Ferry Road	Glebe
Glebe Library	186-194 Glebe Point Road, corner of Wigram Road	Glebe
Glebe Street Playground	106 Mitchell Street, corner of Glebe Street	Glebe
	Fees and Charges Appendix 2 – 12	

Pocket park name	Address	Suburb
Glebe Town Hall Grounds	160 St Johns Road	Glebe
Hegarty Street Steps	Hegarty Street, between John Street and John Lane	Glebe
Jean Cawley Reserve	4 Rosebank Street	Glebe
John Street Reserve	3 John Street, corner of St James Avenue	Glebe
Kirsova Playground No. 3	1C Wigram Lane	Glebe
Lyndhurst Street Reserve	between Bridge Road and Broughton Street	Glebe
Lyndhurst Street Steps	Lyndhurst Street, between Bellevue Street and Bellevue Lane	Glebe
Millard Reserve	38 Wentworth Park Road, corner of St Johns Road	Glebe
Minogue Reserve	2-6 Franklyn Street	Glebe
Mitchell Street Park	between Westmoreland Street and Mount Vernon Lane	Glebe
MJ (Paddy) Doherty Reserve	22 Mitchell Street, corner of Wentworth Street	Glebe
Palmerston Avenue Steps	Palmerston Avenue, between Lombard Street and Bayview Street	Glebe
Quarry Street Streetscape and Steps	Quarry Street and Quarry Lane, between Taylor Street and Avon Street	Glebe
Robyn Kemmis Reserve	20-40 Franklyn Street	Glebe
Sarah Pennington Reserve	Bayview Street	Glebe
St Helens Community Centre	184 Glebe Point Road	Glebe
St James Park	3 Woolley Street	Glebe
Stewart Street Glebe Reserve	Leichhardt Street, corner of Stewart Street	Glebe
Thomas Portley Reserve	64-66 Bellevue Street	Glebe
Tram Stop Reserve	corner of Victoria Road and Maxwell Road	Glebe
West End Community Park	5A Elger Street Glebe	Glebe

Pocket park name	Address	Suburb
William Carlton Gardens	24A Ferry Road	Glebe
York Street Reserve	York Street	Glebe
Argyle Place Park	304 Argyle Place	Millers Point
Clyne Reserve	2 Merriman Street	Millers Point
High Street Gardens	1-1A High Street	Millers Point
Nita McCrae Park	17 Argyle Street	Millers Point
Watson Road Reserve	3 Watson Road	Millers Point
Brown Street Reserve	128 Carillion Avenue	Newtown
Burren Street Reserve	108 Burren Street, corner of Copeland Street	Newtown
Ernest Wright Playground	24 Hordern Street	Newtown
Forbes Street Reserve No. 3	corner of Forbes Street and Darlington Road	Newtown
Goddard Reserve and Goddard Playground	39-43 O'Connell Street	Newtown
Gowrie Street Reserve	119 Gowrie Street	Newtown
Jack Haynes Rest Area	138 Wilson Street, corner of Brocks Lane	Newtown
Lillian Fowler Reserve	27 Angel Street	Newtown
Michael Kelly Rest Area	1A Brocks Lane	Newtown
MJ Hayes Playground	3 Egan Street	Newtown
Mollie Swift Reserve	14 Erskineville Road	Newtown
Mrs Isabella Hill Rest Area	2-18 Harold Street	Newtown
O'Connell Street Park	25-27 O'Connell Street	Newtown
Union Street Playground	135-137 Union Street	Newtown
Wilson Street Reserve No. 1	52-58 Wilson Street	Newtown
Wilson Street Reserve No. 2	238 Wilson Street	Newtown
WJ Thurbon Reserve	5030 Brown Lane	Newtown
Albion Avenue Streetscape	corner of South Dowling Street	Paddington

Pocket park name	Address	Suburb
Barracks Reserve	75A-75B Oxford Street	Paddington
Ethel Turner Park	4 Oatley Road	Paddington
Little Dowling Street Reserve	3 Little Dowling Street	Paddington
Paddington Reservoir Gardens	251-255 Oxford Street	Paddington
Regent Street Reserve	2A Regent Street, corner of Oxford Street	Paddington
Rose Terrace	262A South Dowling Street	Paddington
Stewart Place Reserve	83B Stewart Street	Paddington
Stewart Street Pocket Park	between Regent Street and Bent Street	Paddington
Stewart Street Reserve	between Regent Lane and Bent Street	Paddington
Strong Memorial Reserve	Oxford Street, corner of Elizabeth Street	Paddington
Orwell Street Reserve	17 Orwell Street	Potts Point
St Neot Reserve	24 St Neot Avenue, corner of Macleay Street	Potts Point
Ada Place Streetscape	Ada Place, between Allen Street and Fig Street	Pyrmont
Elizabeth Healy Reserve	53 Pyrmont Bridge Road	Pyrmont
Gipps Street Streetscape	Gipps Street, corner of Harris Street	Pyrmont
Herbert Street Clifftop Walk	25A Herbert Street	Pyrmont
John Street Square	25A Harvey Street	Pyrmont
Jones and John Street Reserve	33A John Street, opposite Jones Street	Pyrmont
Jones Street Pocket Park	130 Jones Street	Pyrmont
Maybanke Park	87-97 Harris Street	Pyrmont
St Bartholomew's Park	52A Harris Street,	Pyrmont
McCredie Reserve	52A Harris Street, adjacent to Bowman Street	Pyrmont
Paradise Reserve	5 Bulwara Road	Pyrmont
Pyrmont Bridge Road Pocket Park	corner of Pyrmont Bridge Road and Harris Street	Pyrmont

Saunders Street Open Space and Cliff12 Quarry Master DrivePyrmontSaunders Street Ramp Area11B Jones StreetPyrmontSoctt Street Plaza Bank Area54 Harris StreetPyrmontBaplist Street Reserve151A Baptist StreetRedfernChelsea Street Playground39-43 Chelsea StreetRedfernDouglas Street Peoples Park36-38 Douglas Street, between StreetRedfernEdmund Resch Reserve791 South Dowling Street, between StreetRedfernElizabeth McCrea Playground39-45 Kepos Street, corner of ZamiaRedfernGibbons Street Reserve18 and 1C Gibbons StreetRedfernGreat Buckingham Street ReserveGreat Buckingham Street, near JamesRedfernHansom Cab Place14 Young LaneRedfernJack Floyd ReservestreetRedfernJack Street ReserveStreet StreetRedfernJanes Street Reserve14 Young LaneRedfernJanes Street ReserveStreet Street and RedfernRedfernJames Street ReserveStreet StreetRedfernJames Street ReserveStreet StreetRedfernLittle Cleveland Street ReserveStreet StreetRedfernLittle Eveleigh Street Reserve148 Little Eveleigh StreetRedfernLittle Eveleigh Street ReserveStreetRedfernLittle Eveleigh Street ReserveStreetRedfernLittle Eveleigh Street ReserveStreetRedfernLittle Eveleigh Street ReserveStreetRedfernKetter ReserveStreetRedf	Pocket park name	Address	Suburb
Scott Street Plaza Bank Area54 Harris StreetPyrmontBaptist Street Reserve151A Baptist StreetRedfernChelsea Street Playground39-43 Chelsea StreetRedfernDouglas Street Peoples Park36-38 Douglas StreetRedfernEdmund Resch Reserve791 South Dowling Street, between South Dowling Street, between StreetRedfernElizabeth McCrea Playground39-45 Kepos Street, corner of Zamia StreetRedfernGibbons Street Reserve1B and 1C Gibbons StreetRedfernGreat Buckingham Street ReserveGreat Buckingham Street, near James StreetRedfernHansom Cab Place1A Young LaneRedfernHugo and Vine Reserve87 Kepos StreetRedfernJack Floyd Reserve87 Kepos StreetRedfernJames Street Reserve87 Kepos StreetRedfernJames Street Reserve87 Kepos StreetRedfernJames Street Reserve60 corner of Regent Street and RedfernRedfernJames Street Reserve54 Little Cleveland StreetRedfernLittle Cleveland Street Reserve56 Little Cleveland StreetRedfernLittle Eveleigh Street Reserve148 Little Eveleigh StreetRedfernMarriott Street ReserveKarriott Street, between Boronia StreetRedfernMarriott Street ReserveKarriott Street, between Boronia StreetRedfernKetter Street Closureketween Redfern Street and Kettle StreetRedfernReconciliation Park13-15 George Street, corner of JamesRedfernRedfern Community Centre <t< td=""><td></td><td>12 Quarry Master Drive</td><td>Pyrmont</td></t<>		12 Quarry Master Drive	Pyrmont
Baptist Street Reserve151A Baptist StreetRedfernChelsea Street Playground39-43 Chelsea StreetRedfernDouglas Street Peoples Park36-38 Douglas StreetRedfernEdmund Resch Reserve791 South Dowling Street, between South Dowling Street and Bourke StreetRedfernElizabeth McCrea Playground39-45 Kepos Street, corner of Zamia StreetRedfernGibbons Street Reserve18 and 1C Gibbons StreetRedfernGreat Buckingham Street ReserveGreat Buckingham Street, near James StreetRedfernHugo and Vine Reserve2-40 Hugo StreetRedfernJack O'Brien Reserve87 Kepos StreetRedfernJanes Street Reserve87 Kepos StreetRedfernJames Street Reserve67 Regent StreetRedfernJames Street Reserve14 Young LaneRedfernJames Street Reserve56 Little Cleveland StreetRedfernLittle Cleveland Street Reserve66 Little Cleveland StreetRedfernLittle Eveleigh Street Reserve148 Little Eveleigh StreetRedfernMarriott Street ReserveMarriott Street, corner of JamesRedfernMarriott Street Reserve148 Little Eveleigh StreetRedfernMarriott Street Reserve13-15 George Street, corner of JamesRedfernRedfern Community Centre12-36 Caroline Street, corner of HugoRedfern	Saunders Street Ramp Area	11B Jones Street	Pyrmont
Chelsea Street Playground39-43 Chelsea StreetRedfernDouglas Street Peoples Park36-38 Douglas StreetRedfernEdmund Resch Reserve791 South Dowling Street, between South Dowling Street and Bourke StreetRedfernElizabeth McCrea Playground39-45 Kepos Street, corner of Zamia StreetRedfernGibbons Street Reserve1B and 1C Gibbons StreetRedfernGreat Buckingham Street ReserveGreat Buckingham Street, near James StreetRedfernHansom Cab Place1A Young LaneRedfernHugo and Vine Reserve2-40 Hugo StreetRedfernJack Floyd Reserve87 Kepos StreetRedfernJack O'Brien Reserve87 Kepos StreetRedfernJames Street Reserve1 Young LaneRedfernJames Street Reserve87 Kepos StreetRedfernJames Street Reserve1 Young LaneRedfernLittle Eveleigh Street Reserve36 Little Cleveland StreetRedfernLittle Eveleigh Street Reserve148 Little Eveleigh StreetRedfernMarriott Street Reserve148 Little Eveleigh StreetRedfernMarriott Street ReserveMarriott Street, corner of JamesRedfernMarriott Street Closurebetween Redfern Street and Kettle StreetRedfernReconciliation Park13-15 George Street, corner of JamesRedfernRedfern Community Centre12-36 Caroline Street, corner of HugoRedfern	Scott Street Plaza Bank Area	54 Harris Street	Pyrmont
Douglas Street Peoples Park36-38 Douglas StreetRedfernEdmund Resch Reserve791 South Dowling Street, between South Dowling Street and Bourke StreetRedfernElizabeth McCrea Playground39-45 Kepos Street, corner of Zamia StreetRedfernGibbons Street Reserve1B and 1C Gibbons StreetRedfernGreat Buckingham Street ReserveGreat Buckingham Street, near James StreetRedfernHugo and Vine Reserve2-40 Hugo StreetRedfernJack Floyd Reservecorner of Regent Street and Redfern StreetRedfernJack O'Brien Reserve87 Kepos StreetRedfernJames Street Reserve67 Kepos StreetRedfernJames Street Reserve1Young LaneRedfernJames Street Reserve67 Kepos StreetRedfernJames Street Reserve61 Young LaneRedfernLittle Eveleigh Street Reserve36 Little Cleveland StreetRedfernLittle Eveleigh Street Reserve36 Little Cleveland StreetRedfernLittle Eveleigh Street Reserve36 Little Eveleigh StreetRedfernMarriott Street, between Boronia StreetRedfernMarriott Street Closurebetween Redfern Street and Kettle StreetRedfernReconciliation Park13-15 George Street, corner of JamesRedfernRedfern Community Centre12-36 Caroline Street, corner of HugoRedfern	Baptist Street Reserve	151A Baptist Street	Redfern
Edmund Resch Reserve791 South Dowling Street, between South Dowling Street and Bourke StreetRedfernElizabeth McCrea Playground39-45 Kepos Street, corner of Zamia StreetRedfernGibbons Street Reserve1B and 1C Gibbons StreetRedfernGreat Buckingham Street ReserveGreat Buckingham Street, near James StreetRedfernGreat Buckingham Street ReserveGreat Buckingham Street, near James StreetRedfernHansom Cab Place1A Young LaneRedfernHugo and Vine Reservecorner of Regent Street and Redfern StreetRedfernJack Floyd Reservecorner of Regent Street and Redfern StreetRedfernJames Street Community Garden1 Young LaneRedfernJames Street Reservebetween Marriott Street and Young LaneRedfernLittle Eveleigh Street Reserve36 Little Eveleigh StreetRedfernLittle Eveleigh Street Reserve36 Little Eveleigh StreetRedfernMarriott Street ReserveMarriott Street, between Boronia StreetRedfernMarriott Street Closurebetween Redfern Street and Kettle StreetRedfernReconciliation Park13-15 George Street, corner of James StreetRedfernRedfern Community Centre12-36 Caroline Street, corner of HugoRedfern	Chelsea Street Playground	39-43 Chelsea Street	Redfern
South Dowling Street and Bourke StreetElizabeth McCrea Playground39-45 Kepos Street, corner of Zamia StreetRedfernGibbons Street Reserve1B and 1C Gibbons StreetRedfernGreat Buckingham Street ReserveGreat Buckingham Street, near James StreetRedfernHansom Cab Place1A Young LaneRedfernHugo and Vine Reservecorner of Regent Street and Redfern StreetRedfernJack Floyd Reservecorner of Regent Street and Redfern StreetRedfernJanes Street Community Garden1 Young LaneRedfernJames Street Reservebetween Marriott Street and Young LaneRedfernLittle Elveleigh Street Reservecorner Elizabeth StreetRedfernLittle Eveleigh Street ReserveSouth Ziveti StreetRedfernLittle Eveleigh Street ReserveSourer Elizabeth StreetRedfernLittle Eveleigh Street ReserveMarriott Street, between Boronia StreetRedfernLittle Eveleigh Street Reservebetween Redfern Street and Kettle StreetRedfernMorehead Street Closurebetween Redfern Street and Kettle StreetRedfernReconciliation Park13-15 George Street, corner of James StreetRedfernRedfern Community Centre12-36 Caroline Street, corner of HugoRedfern	Douglas Street Peoples Park	36-38 Douglas Street	Redfern
StreetStreetGibbons Street Reserve1B and 1C Gibbons StreetRedfernGreat Buckingham Street ReserveGreat Buckingham Street, near James StreetRedfernHansom Cab Place1A Young LaneRedfernHugo and Vine Reserve2-40 Hugo StreetRedfernJack Floyd Reservecorner of Regent Street and Redfern StreetRedfernJack O'Brien Reserve87 Kepos StreetRedfernJames Street Community Garden1 Young LaneRedfernJames Street Reservebetween Marriott Street and Young LaneRedfernKettle Street Reservecorner Elizabeth StreetRedfernLittle Cleveland Street Reserve36 Little Cleveland StreetRedfernLittle Eveleigh Street ReserveMarriott Street, between Boronia StreetRedfernMorehead Street Closurebetween Redfern Street and Kettle StreetRedfernReconciliation Park13-15 George Street, corner of JamesRedfernRedfern Community Centre12-36 Caroline Street, corner of HugoRedfern	Edmund Resch Reserve	-	Redfern
Great Buckingham Street ReserveGreat Buckingham Street, near James StreetRedfernHansom Cab Place1A Young LaneRedfernHugo and Vine Reserve2-40 Hugo StreetRedfernJack Floyd Reservecorner of Regent Street and Redfern StreetRedfernJack O'Brien Reserve87 Kepos StreetRedfernJames Street Community Garden1 Young LaneRedfernJames Street Reservebetween Marriott Street and Young LaneRedfernLittle Eveleigh Street Reservecorner Elizabeth StreetRedfernLittle Cleveland Street Reserve36 Little Cleveland StreetRedfernMarriott Street ReserveMarriott Street, between Boronia Street and Cooper StreetRedfernMorehead Street Closurebetween Redfern Street and Kettle StreetRedfernReconciliation Park3-15 George Street, corner of James StreetRedfernRedfern Community Centre12-36 Caroline Street, corner of HugoRedfern	Elizabeth McCrea Playground	-	Redfern
StreetHansom Cab Place1A Young LaneRedfernHugo and Vine Reserve2-40 Hugo StreetRedfernJack Floyd Reservecorner of Regent Street and Redfern StreetRedfernJack O'Brien Reserve87 Kepos StreetRedfernJames Street Community Garden1 Young LaneRedfernJames Street Reservebetween Marriott Street and Young LaneRedfernKettle Street Reservecorner Elizabeth StreetRedfernLittle Cleveland Street Reserve36 Little Cleveland StreetRedfernLittle Street Reserve148 Little Eveleigh StreetRedfernMarriott Street, between Boronia StreetRedfernMorehead Street Closurebetween Redfern Street and Kettle StreetRedfernReconciliation Park13-15 George Street, corner of HugoRedfernRedfern Community Centre12-36 Caroline Street, corner of HugoRedfern	Gibbons Street Reserve	1B and 1C Gibbons Street	Redfern
Hugo and Vine Reserve2-40 Hugo StreetRedfernJack Floyd Reservecorner of Regent Street and Redfern StreetRedfernJack O'Brien Reserve87 Kepos StreetRedfernJames Street Community Garden1 Young LaneRedfernJames Street Reservebetween Marriott Street and Young LaneRedfernKettle Street Reservecorner Elizabeth StreetRedfernLittle Cleveland Street Reserve36 Little Cleveland StreetRedfernLittle Eveleigh Street Reserve148 Little Eveleigh StreetRedfernMarriott Street Reservebetween Redfern Street and Kettle StreetRedfernMorehead Street Closurebetween Redfern Street and Kettle StreetRedfernReconciliation Park13-15 George Street, corner of JamesRedfernRedfern Community Centre12-36 Caroline Street, corner of HugoRedfern	Great Buckingham Street Reserve		Redfern
Jack Floyd Reservecorner of Regent Street and Redfern StreetRedfernJack O'Brien Reserve87 Kepos StreetRedfernJames Street Community Garden1 Young LaneRedfernJames Street Reservebetween Marriott Street and Young LaneRedfernKettle Street Reservecorner Elizabeth StreetRedfernLittle Cleveland Street Reserve36 Little Cleveland StreetRedfernLittle Eveleigh Street Reserve148 Little Eveleigh StreetRedfernMarriott Street ReserveMarriott Street, between Boronia Street and Cooper StreetRedfernMorehead Street Closurebetween Redfern Street and Kettle StreetRedfernReconciliation Park13-15 George Street, corner of James StreetRedfernRedfern Community Centre12-36 Caroline Street, corner of HugoRedfern	Hansom Cab Place	1A Young Lane	Redfern
StreetJack O'Brien Reserve87 Kepos StreetRedfernJames Street Community Garden1 Young LaneRedfernJames Street Reservebetween Marriott Street and Young LaneRedfernJames Street Reservecorner Elizabeth StreetRedfernLittle Cleveland Street Reserve36 Little Cleveland StreetRedfernLittle Eveleigh Street Reserve148 Little Eveleigh StreetRedfernMarriott Street ReserveMarriott Street, between Boronia StreetRedfernMorehead Street Closurebetween Redfern Street and Kettle StreetRedfernReconciliation Park13-15 George Street, corner of JamesRedfernRedfern Community Centre12-36 Caroline Street, corner of HugoRedfern	Hugo and Vine Reserve	2-40 Hugo Street	Redfern
James Street Community Garden1 Young LaneRedfernJames Street Reservebetween Marriott Street and Young LaneRedfernKettle Street Reservecorner Elizabeth StreetRedfernLittle Cleveland Street Reserve36 Little Cleveland StreetRedfernLittle Eveleigh Street Reserve148 Little Eveleigh StreetRedfernMarriott Street ReserveMarriott Street, between Boronia StreetRedfernMorehead Street Closurebetween Redfern Street and Kettle StreetRedfernReconciliation Park12-36 Caroline Street, corner of HugoRedfern	Jack Floyd Reserve	-	Redfern
James Street Reservebetween Marriott Street and Young LaneRedfernKettle Street Reservecorner Elizabeth StreetRedfernLittle Cleveland Street Reserve36 Little Cleveland StreetRedfernLittle Eveleigh Street Reserve148 Little Eveleigh StreetRedfernMarriott Street ReserveMarriott Street, between Boronia Street and Cooper StreetRedfernMorehead Street Closurebetween Redfern Street and Kettle StreetRedfernReconciliation Park13-15 George Street, corner of James StreetRedfernRedfern Community Centre12-36 Caroline Street, corner of HugoRedfern	Jack O'Brien Reserve	87 Kepos Street	Redfern
Kettle Street Reservecorner Elizabeth StreetRedfernLittle Cleveland Street Reserve36 Little Cleveland StreetRedfernLittle Eveleigh Street Reserve148 Little Eveleigh StreetRedfernMarriott Street ReserveMarriott Street, between Boronia Street and Cooper StreetRedfernMorehead Street Closurebetween Redfern Street and Kettle StreetRedfernReconciliation Park13-15 George Street, corner of James StreetRedfernRedfern Community Centre12-36 Caroline Street, corner of HugoRedfern	James Street Community Garden	1 Young Lane	Redfern
Little Cleveland Street Reserve36 Little Cleveland StreetRedfernLittle Eveleigh Street Reserve148 Little Eveleigh StreetRedfernMarriott Street ReserveMarriott Street, between Boronia Street and Cooper StreetRedfernMorehead Street Closurebetween Redfern Street and Kettle StreetRedfernReconciliation Park13-15 George Street, corner of James StreetRedfernRedfern Community Centre12-36 Caroline Street, corner of HugoRedfern	James Street Reserve	between Marriott Street and Young Lane	Redfern
Little Eveleigh Street Reserve148 Little Eveleigh StreetRedfernMarriott Street ReserveMarriott Street, between Boronia StreetRedfernMorehead Street Closurebetween Redfern Street and Kettle StreetRedfernReconciliation Park13-15 George Street, corner of James StreetRedfernRedfern Community Centre12-36 Caroline Street, corner of HugoRedfern	Kettle Street Reserve	corner Elizabeth Street	Redfern
Marriott Street ReserveMarriott Street, between Boronia Street and Cooper StreetRedfernMorehead Street Closurebetween Redfern Street and Kettle StreetRedfernReconciliation Park13-15 George Street, corner of James StreetRedfernRedfern Community Centre12-36 Caroline Street, corner of HugoRedfern	Little Cleveland Street Reserve	36 Little Cleveland Street	Redfern
and Cooper StreetMorehead Street Closurebetween Redfern Street and Kettle StreetRedfernReconciliation Park13-15 George Street, corner of James StreetRedfernRedfern Community Centre12-36 Caroline Street, corner of HugoRedfern	Little Eveleigh Street Reserve	148 Little Eveleigh Street	Redfern
Reconciliation Park13-15 George Street, corner of James StreetRedfernRedfern Community Centre12-36 Caroline Street, corner of HugoRedfern	Marriott Street Reserve		Redfern
Street       Redfern Community Centre     12-36 Caroline Street, corner of Hugo       Redfern	Morehead Street Closure	between Redfern Street and Kettle Street	Redfern
	Reconciliation Park	—	Redfern
	Redfern Community Centre	-	Redfern

Appendix 2 – 16

Pocket park name	Address	Suburb
Stirling Street Park	4 Stirling Street, corner of William Street	Redfern
Telopea Street Closure	corner of Bourke Street	Redfern
Thurlow Street Closure	corner of South Dowling Street	Redfern
Turner Street Reserve	17 Turner Street	Redfern
Yellomundee Park	1B Caroline Street	Redfern
Young Street Closure	corner of Cooper Street	Redfern
Butterscotch Park	9A Rosebery Avenue	Rosebery
Bannerman Crescent Reserve	53A Bannerman Crescent	Rosebery
Crete Reserve	1A Rosebery Avenue	Rosebery
El Alamein Reserve	corner of Harcourt Parade and Dalmeny Avenue	Rosebery
Honeykiss Park	3A Rosebery Avenue, Rosebery	Rosebery
Southern Cross Drive Reserve	6050 Southern Cross Drive	Rosebery
Sweetacres Park	26 Rothschild Avenue	Rosebery
Tarakan Reserve	corner of Primrose Avenue and Harcourt Parade	Rosebery
Waratah Street Reserve	6 Waratah Street	Rushcutters Bay
Waratah Street Reserve Playground	6 Waratah Street	Rushcutters Bay
Adelaide Street Reserve	48-50 Adelaide Street	Surry Hills
Arthur Street Closure	corner of South Dowling Street	Surry Hills
Arthur Street Garden	between Collins Lane and Alexander Street	Surry Hills
Arthur Street Reserve	80-84 Arthur Street, corner of Phelps Lane	Surry Hills
Bedford Street Closure	between Buckingham Street and Chalmers Lane	Surry Hills
Cooper Street Reserve	119 -123 Cooper Street	Surry Hills
Edgely Street Reserve	Edgely Street (beside Nickson Street), corner of Devonshire Street	Surry Hills
Fanny Place Playground	446 Bourke Street	Surry Hills

Appendix 2 – 17

Pocket park name	Address	Suburb
Foveaux Street Reserve	148A Foveaux Street	Surry Hills
Fred Miller Reserve	456-458 Bourke Street	Surry Hills
Frog Hollow Reserve	303-307 Riley Street	Surry Hills
James Hilder Reserve	121-131 Campbell Street	Surry Hills
Parkham Street Reserve	corner of Parkham Street and South Dowling Street	Surry Hills
Reservoir Street Reserve	108 Reservoir Street, corner of Smith Street	Surry Hills
Riley Street Closure	corner of Cleveland Street	Surry Hills
Tudor Street Reserve	at Crown Street	Surry Hills
Wimbo Reserve	560-576 Bourke Street	Surry Hills
Jessie Street Gardens	1-29 Loftus Street	Sydney
Western Distributor Gardens	172 Kent Street	Sydney
King George V Memorial Park	7 Cumberland Street	The Rocks
Ada Place Park	17-21 Ada Place	Ultimo
Fig Lane Park	320-334 Jones Street, corner of Fig Street	Ultimo
Jones Street Terraces	370-374 Jones Street	Ultimo
Macarthur Street Rest Area	Macarthur Street, corner of Bulwara Road	Ultimo
Mary Ann Street Park	54-66 Mary Ann Street, corner of Bulwara Road	Ultimo
McKee Street Reserve	17-33 McKee Street	Ultimo
Mountain Street Reserve	Mountain Street, at Macarthur Street	Ultimo
Quarry Green	Bulwara Rd, intersection with Quarry Street	Ultimo
Wattle and Broadway Rest Area	123 Broadway	Ultimo
Corning Park	10 Broome Street	Waterloo
Douglas Street Playground	70-74 Douglas Street	Waterloo
Dyuralya Square	7-19 Amelia Street	Waterloo

Gadigal Avenue Park		
	2A Gadigal Avenue, between Lachlan Street and Potter Street	Waterloo
James Cahill Kindergarten Reserve	corner Raglan Street and Elizabeth Street	Waterloo
James Henry Deacon Reserve	126 Morehead Street	Waterloo
Kensington Street Reserve	2A Kensington Street between Kellick Street and McEvoy Street	Waterloo
McEvoy Street Pocket Park	McEvoy Street, between Botany Road and Cope Street	Waterloo
Short Street Pocket Park	between Hawksley Street and Bourke Street	Waterloo
The Bakery	2 Cains Place	Waterloo
Tobruk Reserve	3B Elizabeth Street	Waterloo
Vescey Reserve	5 Surrey Lane	Waterloo
Watchful Harry Square	847A South Dowling Street	Waterloo
Bourke Street Park	109-115 Bourke Street, corner of Junction Street	Woolloomooloo
Crown Street Reserve	Crown Street, corner of Robinson Street	Woolloomooloo
Daffodil Park	63 McElhone Street	Woolloomooloo
Forbes Street Reserve 2	Forbes Street, between Cathedral Street and Nicholson Street	Woolloomooloo
Viaduct Area No. 1	Sir John Young Crescent, to Palmer Street	Woolloomooloo
Viaduct Area No. 2	103-107 Bourke Street	Woolloomooloo
Viaduct Area No. 4 Wash Away	136-148 Forbes Street	Woolloomooloo
Walla Mulla Reserve	161-171 Cathedral Street	Woolloomooloo
Woolloomooloo Playground	5030 Dowling Street	Woolloomooloo
Biyanbing Park	8B Victoria Park Parade	Zetland
Buming Park	6A Victoria Park Parade	Zetland
Elizabeth Street Reserve	970 Elizabeth Street, corner of Joynton Avenue	Zetland
Green Square Library and Plaza Park	355 Botany Road	Zetland

Appendix 2 – 19

#### Civic Spaces, Parks and Sporting Fields

Pocket park name	Address	Suburb
Joynton Avenue No. 1	102A Joynton Avenue, between Morris Grove and Gadigal Avenue	Zetland
Joynton Avenue No. 2	104A-106A Joynton Avenue, between Gadigal Avenue and Morris Grove	Zetland
North South Setback No. 1	25A Gadigal Avenue	Zetland
Public Reserve	14A Defries Avenue	Zetland
The Green	3 Merton Street	Zetland
Tilford Street Reserve	1 Tilford Street	Zetland
Woolwash Park	108 Joynton Avenue	Zetland



Figure 1. Matron Grant Ruby Park, Zetland – Photo by Katherine Griffiths / City of Sydney

## **Sporting Fields**

#### List of level A sporting fields in the City of Sydney local government area

Sporting fields are areas of landscaped turf and synthetic surfaces purposed for club and professional sport, both games and training.

Level A sporting fields are provided by the City to facilitate the playing of professional grade sport, and have facilities maintained at that level. Level A sporting fields in the City of Sydney are listed below:

Sporting field name	Address	Suburb
Alan Davidson	Sydney Park Road	Alexandria
Erskineville Oval	corner of Mitchell Road and Copeland Street	Erskineville
Jubilee Oval	2 Northcote Road	Glebe
Redfern Oval	51 Redfern Street	Redfern
Reg Bartley Oval	6 Waratah Street	Rushcutters Bay



Figure 2. Redfern Oval – Photo by unknown photographer / City of Sydney

#### List of level B sporting fields in the City of Sydney local government area

Level B sporting fields are provided by the City to facilitate the playing of community sport, and have facilities maintained at an appropriate level. These fields may also be utilised by professional grade sport. Level B sporting fields in the City of Sydney are listed below:

Sporting field name	Address	Suburb
Alexandria Park Oval	10 Buckland Street	Alexandria
Federal Park Sportsfield	363 Nelson Street	Annandale
Wentworth Park Field No. 1	9 Wentworth Park Road	Glebe
Wentworth Park Field No. 2	9 Wentworth Park Road	Glebe
Wentworth Park Field No. 3	9 Wentworth Park Road	Glebe
Wentworth Park Field No. 4	9 Wentworth Park Road	Glebe
Turruwul Park Sportsfield	115 Rothschild Avenue	Rosebery
Waterloo Oval Sportsfield	1B Elizabeth Street	Waterloo

#### List of synthetic sporting fields in the City of Sydney local government area


The City of Sydney provides a number of synthetic sporting fields. These all-weather fields help increase the capacity of our sporting fields to meet the growing needs of our communities. Synthetic sporting fields in the City of Sydney are listed below:

Sporting field name	Address	Suburb
Getiela Synthetic Sportsfield	Park Road	Alexandria
Gunyama Park Synthetic Sportsfield	17 Zetland Avenue	Zetland
Perry Park Synthetic Sportsfield	1B Maddox St	Alexandria
The Crescent Synthetic Sportsfield	7 The Crescent	Annandale



## City Leisure Services

Fees and Charges 2024/25 Appendix 3





# Contents

City of Sydney Aquatic and Leisure Centres	2
Overview	2
Customers	3
Access	4
Memberships	6
360 Go (Multi-Visit Swim Only Passes - 20 Visits)	6
360 Learn to Swim Family Membership	7
360 Swim Only Membership 360 Active Membership	7 7
360 Pro Membership	8
Fitness Programs	8
Aquarobics Classes	8
Swimming and Water Safety - Learn to Swim	9
Exercise Physiology Services	10
Hydrotherapy (Aquatic Therapy) Classes	11
Facilities	11
City of Sydney Community Tennis Courts	12
Hours of Operation	12
Customers	12
Tennis Access Card Holders	13
Perry Park Recreation Centre	14
Customers	14
Access	14
City Access Card Holders	15
Programs	15
Services	16
City of Sydney Synthetic Sporting Fields	17
Gunyama Park Synthetic Sportsfield, Zetland	17
Getiela Synthetic Sportsfield, Alexandria	17
Perry Park Synthetic Sportsfield, Alexandria	18
The Crescent Synthetic Sportsfield, Annandale	18
Customers	19
Access	19
Programs	19
Services	19
Cover image: Gunyama Park Aquatic and Recreation Centre, Zetland – Pl Southwood, City of Sydney	noto by Chris

# City of Sydney Aquatic and Leisure Centres

#### Overview

The City of Sydney manages six (6) aquatic and leisure centres across its local government area, providing for the diverse health and fitness needs of our communities, and contributing to their quality of life.

The City of Sydney's six (6) aquatic and leisure centres are:

Centres	Type of Facility	Suburb
Andrew (Boy) Charlton Pool	Outdoor	Sydney
Cook + Phillip Park Aquatic and Fitness Centre	Indoor	Sydney
Ian Thorpe Aquatic Centre	Indoor	Ultimo
Prince Alfred Park Pool	Outdoor	Surry Hills
Victoria Park Pool	Outdoor	Camperdown
Gunyama Park Aquatic and Recreation Centre	Indoor and outdoor	Zetland

For more information on the City's aquatic and leisure centres or visit the City's website.

### Customers

Adult: any person sixteen (16) years and over, who does not qualify for any of the concession categories as outlined below.

**Child**: three (3) to sixteen (16) years; applies to swimming only. The child fee is calculated at 35% discount off the full price for a casual entry and some memberships.

Infant: children under 3 years receive free entry.

Companion Card NSW holders: receive free entry.

**Concession**: full time enrolled students, NSW Seniors Card (excludes Senior Savers card) holders, primary card holders of Commonwealth health care cards, Pensioner Concession Cards, Commonwealth Seniors Health Cards, ImmiCards, Ex-Carer Allowance (Child) Health Care Cards, Foster Child Health Care Cards, Low Income Health Care Cards, ADF, NSW transport concession entitlement card for job seekers, Department of Veterans Affairs Pensioner Concession Cards, or people with proof of an approved Commonwealth concession or health care card issued but not listed here.

The concession card holder fee is calculated at 25% off the full price fee for casual entries, and memberships.

Direct debit members whose concession card expires within the term of their membership period must provide evidence of their new concession card prior to or on the date that their existing card expires. Retrospective credit for the forgone discount will not be issued. The responsibility to advise the operator of an updated concession card remains the responsibility of the patron.

Student cards are only valid up until the expiration date specified on the card. If an expiration date is not specified, a maximum period of four (4) years will be applied from the point of sale.

An original concession card must be presented (photocopies or photos will not be accepted).

For more information on Commonwealth issued health and concession cards, visit the Services Australia <u>website</u>.

#### Spectator all ages:

A person who is accompanying / supervising a child who is participating in a structured program such as learn to swim, squads, school carnival and parties etc. This category also includes the siblings of that child, who may be required to accompany the spectating adult but they themselves are not participating in the program and/or have no intention of using the facilities (i.e. entering the water).

The City of Sydney and its operators implement supervision requirements which are consistent with the <u>Royal Life Saving Society of Australia Guidelines for Safe Pool Operations</u> and the '<u>Keep</u> <u>Watch at Public Pools</u>' Safety Program.

- **Supervising adult**: an adult sixteen (16) years and over accompanying a child under ten (10) years of age, the supervising adult must pay the adult entry fee. This category excludes supervising adults of children attending the learn to swim program, who do not pay a spectator fee.
- A child five (5) years and under must be supervised by an adult sixteen (16) years and over, who is always expected to accompany the child in the water and be within arm's reach. Therefore, the adult entry fee applies. Children three (3) and over are charged the child entry fee. Children (infants) under three (3) years are not charged an entry fee.
- A child under ten (10) years and over five (5) years must be accompanied by an adult sixteen (16) years and over. Therefore, the adult and child entry fees apply.

**Note**: age ranges defined above align primarily with the <u>Royal Life Saving Society of Australia</u> <u>Guidelines for Safe Pool Operations.</u>

## Access

#### Glossary

**Sauna and steam room**: is only available at Ian Thorpe Aquatic Centre, and is defined separately from other aquatic facilities or swimming pools.

**Sports Hall**: is only available at Cook + Phillip Park Pool and is defined separately from other fitness facilities.

**Sportsfield**: is only available at Gunyama Park Aquatic and Recreation Centre and is defined separately from other fitness facilities, including the sports hall.

**Aquatic programming**: includes aquarobics, squads, learn to swim, swimfit and other pay per use water-based programs, as defined by the City and its operators.

**Fitness programming**: refers to group fitness classes and other pay per use dry / land-based programs, as defined by the City and its operators.

#### **Casual Entry**

**Casual pool entry**: entry includes use of the swimming pools for recreational and lap swimming only, change facilities and showers. This entry excludes the use of other pay per use fitness facilities, sports hall, sports field, sauna and steam room and other pay per use aquatic and fitness programming.

**Casual family entry**: entry includes casual pool entry as described above, for a maximum of two (2) adults and two (2) children. Categories are defined at the beginning of this document.

**Casual additional family member**: access for an additional family member (beyond two (2) adults and two (2) children) when purchasing a casual family entry as described above. The additional family member entry fee is charged per person at the full entry fee for the relevant category that would be applicable for that family member. For example, a family unit including an additional family member sixteen (16) years and over will be charged the adult casual entry fee, in addition to the casual family entry fee. Categories are defined at the beginning of this document.

**Casual gym entry**: entry includes use of the gym for an adult, change facilities and showers. This entry excludes the use of other pay per use fitness facilities, sports hall, sports field, sauna and steam room and other pay per use aquatic and fitness programming.

**Casual gym and swim entry**: entry includes use of the gym for an adult and swimming pools for recreational and lap swimming only, and use of change facilities and showers. This entry excludes the use of other pay per use fitness facilities, sports hall, sports field, sauna and steam room and other pay per use aquatic and fitness programming.

**Fitness and aqua class entry**: entry includes access to one (1) group fitness class and use of the gym for an adult or one (1) aquarobics class and use of the swimming pool for recreational and lap swimming only, and use of change facilities and showers. This entry excludes the use of other pay per use fitness facilities, sports hall, sports field, sauna and steam room and other pay per use aquatic and fitness programming. Each class participated in occurs a separate, additional charge.

#### Additional Facilities (Charged)

**Swim / Steam / Sauna entry**: entry includes use of the sauna and steam room (available at Ian Thorpe Aquatic Centre only), swimming pools for recreational and Iap swimming only, and use of change facilities and showers. This entry excludes the use of other pay per use fitness facilities, sports hall, sports field, and other pay per use aquatic and fitness programming.

**Casual Sports Hall court entry**: includes use of the sports hall (available at Cook + Phillip Park Aquatic and Fitness Centre only), and use of change facilities and showers. This entry excludes the use of other pay per use fitness facilities, sports field, sauna and steam room and other pay per use aquatic and fitness programming.

#### Access card holders

**Resident City Access Card holders**: are residents of the City of Sydney local government area and receive subsidised entry to the City's six (6) aquatic and leisure centres. Access is provided throughout all operational hours.

**Non-resident City Access Card holders**: are not residents of the City of Sydney local government area. These patrons receive subsidised entry to the City's aquatic and leisure centres during off-peak times only.

**Off-peak times**: include weekdays between 8am and 3pm, and after 7pm, and weekends after 1pm

Please contact the City of Sydney for details on eligibility and how to apply on 02 9265 9333 or <u>council@cityofsydney.nsw.gov.au.</u>

For more information on the City Access Cards visit the City's website.

Entry for City Access Card Holders applies as follows:

**Access card swim only entry**: entry includes the use of the swimming pools for recreational and lap swimming and use of the sauna and steam room (available at lan Thorpe Aquatic Centre only), and use of change facilities and showers. This entry excludes the use of other pay per use fitness facilities, sports hall, sports field, and other pay per use aquatic and fitness programming.

**Access card gym only entry**: entry includes use of the gym for an adult, change facilities and showers. This entry excludes the use of other pay per use fitness facilities, sports hall, sports field, sauna and steam room and other pay per use aquatic and fitness programming.

**Access card gym and swim entry**: entry includes use of the gym for an adult and swimming pools for recreational and lap swimming only, sauna and steam room, and use of change facilities and showers. This entry excludes the use of other pay per use fitness facilities, sports hall, sports field, and other pay per use aquatic and fitness programming.

Access Card fitness and aqua class entry: entry includes access to one (1) group fitness class and use of the gym for an adult or one (1) aquarobics class and use of the swimming pool for recreational and lap swimming only, and use of change facilities and showers. This entry excludes the use of other pay per use fitness facilities, sports hall, sports field, sauna and steam room and other pay per use aquatic and fitness programming. i.e. each class participated in occurs a separate, additional charge.

Access card multi-visit swim only pass (20 visit): entry includes the use of the swimming pools for recreational and lap swimming only, and use of change facilities and showers. This entry excludes the use of other pay per use fitness facilities, sports hall, sports field, and other pay per use aquatic and fitness programming. There is no expiry date on this pass, unlike other passes.

Access card swimming lesson: entry includes one (1) swimming lesson and use of the swimming pools for recreational and lap swimming, and use of change facilities and showers. This entry excludes the use of other pay per use fitness facilities, sports hall, sports field, and other pay per use aquatic and fitness programming, i.e. each class participated in occurs a separate, additional charge.

**City of Sydney Aquatic Club Entry**: entry to active and registered club members on monthly race night only. Entry includes the use of the swimming pools for participation in club races, change facilities and showers. This entry excludes the use of other pay per use fitness facilities, sports hall, sports field, sauna and steam room and other pay per use aquatic and fitness programming. This entry also excludes the use of swimming pools for the purpose of recreational and lap swimming (excluding club activities).

## Memberships

There are no refunds of membership fees for change of mind or circumstances, excluding the standard cooling off period. Memberships or their remaining value are not transferable.

A non-negotiable period of 14 days' notice is required for membership cancellations and suspensions.

#### Membership options include:

**Standard direct debit membership**: includes no lock in contract term and charged via direct debit.

**12-month direct debit membership**: includes a 12-month contract term that is charged at a discounted rate of the standard membership cost and is charged via direct debit.

**Upfront membership**: includes a 3, 6 or 9 month option. Unlike direct debit payments members pay the full amount upfront for their chosen membership term.

## 360 Go (Multi-Visit Swim Only Passes - 20 Visits)

This multi-visit pass includes access to the swimming pools for recreational and lap swimming only, and access to change facilities and showers. This entry excludes the use of other pay per use fitness facilities, sports hall, sports field, sauna and steam room and other pay per use aquatic and fitness programming.

Where a closure of a centre, or part of its facilities affects the membership or pass owner's ability to use the facilities for a period of more than 14 days, the expiration date for any valid pass will be extended by the duration of the closure. Access impacting memberships will be addressed on a case-by-case basis.

This pass expires three (3) years from the date of purchase. The pass is non-refundable. However, it is transferable by submitting a transfer request with the operator.

#### Indoor and outdoor variations of the 360 Go pass are available:

**Pro**: swim-only multi-visit pass, with access to all six (6) centres, including Gunyama Park Aquatic and Recreation Centre.

**Active**: swim-only multi-visit pass, with access to the three (3) standalone outdoor pools, excluding Gunyama Park Aquatic and Recreation Centre.

The three standalone outdoor pools are:

- Andrew (Boy) Charlton Pool
- Prince Alfred Park Pool
- Victoria Park Pool

#### **Fitness Passport or ClassPass**

These membership models are not accepted at the City of Sydney's 6 aquatic and leisure centres.

## 360 Learn to Swim Family Membership

This membership includes two (2) adult participants with access to the fitness facilities and swimming pools for recreational and lap swimming only. It excludes learn to swim programming for adults.

This membership also includes two (2) children with access to 48 weeks of group swimming lessons each year, as part of the Water Safety Program – Learn to Swim. It excludes squads, clinics, holiday programs and all other pay per use aquatic and fitness programming.

Swimming lessons are applicable for the children in each family unit, and is limited to one swimming lesson per week, for each child. The membership provides unlimited recreational and lap swimming outside of lesson times for the family unit.

Classes are charged by direct debit or up-front payment options only.

Suspensions, refunds, or credits do not apply to learn to swim enrolments as part of a family membership.

#### Eligibility

To be eligible there must be two (2) children first enrolled into the learn to swim program.

NSW Government program vouchers e.g. First Lap and Active kids cannot be applied to this membership.

Please contact one of the City's aquatic and leisure centres for more information.

## 360 Swim Only Membership

**Pro**: this membership includes unlimited access to the six (6) pools for recreational and lap swimming only, and access to change facilities and showers. Membership includes use of the steam and sauna room at Ian Thorpe Aquatic Centre.

**Active**: this membership includes unlimited access to the three (3) standalone outdoor aquatic and leisure centres for recreational and lap swimming only, and access to change facilities and showers. This membership excludes Gunyama Park Aquatic and Recreation Centre.

## 360 Active Membership

This membership includes unlimited access to all three (3) standalone outdoor aquatic and leisure centres, as well as access to change facilities, showers, and gym (available at Victoria Park Pool only), during general operating times. This membership excludes Gunyama Park Aquatic and Recreation Centre.

This membership includes access to group fitness classes and aqua classes. It excludes all other pay per use fitness and aquatic programming, which attract additional costs.

Please contact one of the City's three (3) standalone outdoor aquatic and leisure centres for more information.

## 360 Pro Membership

This membership includes unlimited access to all six (6) aquatic and leisure centres, as well as access to change facilities and showers, and gym during general operating times.

This membership includes access to group fitness classes and aqua classes. It excludes all other pay per use fitness and aquatic programming.

This membership includes access to lockers at no additional charge.

Parking, where available, is charged at an additional cost.

## Fitness Programs

**Teen Gym**: the program includes one (1) structured gym floor class under supervision for a set period, and use of change facilities and showers. The program excludes use of the fitness facilities, sauna and steam room, sports hall, sports field and other pay per use aquatic programming and additional fitness programming (apart from the class itself).

**Personal Training (PT)**: the program includes pay as you go 30 or 60 minute sessions of one-onone fitness training and program development. The service can be purchased as a single purchase or multi-pack options. Individual ongoing weekly personal training plans can also be developed and charged via direct debit. The purchase of a PT session permits access to the gym for the period of that session. For continued use of the gym beyond the session period a membership or casual entry payment is required.

## **Aquarobics Classes**

**Aquarobics class**: entry includes access to one (1) aquarobics class and use of the swimming pool for recreational and lap swimming only, and use of change facilities and showers.

**Aquarobics concession**: entry includes access to one (1) aquarobics class and use of the swimming pool for recreational and lap swimming only, and use of change facilities and showers. Entry is available under all valid concessions categories at a discounted price. Conditions as described above.

**Multi-visit aquarobics (10 classes) pass**: entry includes access to ten (10) aquarobics class and use of the swimming pool for recreational and lap swimming only, and use of change facilities and showers.

This entry excludes the use of other pay per use fitness facilities, sports hall, sports field, sauna and steam room and other pay per use aquatic and fitness programming, i.e. each class participated in occurs a separate, additional charge).

There are no refunds for change of mind or circumstances, and any remaining value is non-refundable, but is transferable by submitting a transfer request with the operator.

Where a closure of a centre, or part of its facilities, affects the pass owner's ability to use the facilities for a period of more than 14 days, the expiration date for any valid pass will be extended by the duration of the closure.

## Swimming and Water Safety - Learn to Swim

This program applies to adults and children booked into the 48-week Swimming and Water Safety Program – Learn to Swim Classes. Adults do not have access to the learn to swim program as part of the 360 Family Learn to Swim Membership.

The program includes one (1) group swimming lesson per week and unlimited swimming outside of lesson times for the enrolled child or adult, and use of change facilities and showers.

The program also and includes free entry for two (2) supervising adult per child when accompanying an enrolled student. Additional spectators are to be charged the spectator fee. Free entry would not be applicable to adult students as supervision of that participant is not required.

This program excludes squads, clinics, holiday programs and other pay per use aquatic programming as defined by the City and its operators.

Private lessons are also available.

#### **Private lessons**

- individual: 1 x 30-minute class
- double private: 2 children in 1 x 30-minute class

All lessons are charged by direct debit or up-front payment options only.



**Figure 1.** Swimming lesson, Victoria Park Pool, Camperdown – Photo by Katherine Griffiths / City of Sydney

## **Exercise Physiology Services**

Exercise physiology provides patrons with information and advice about exercise to help them manage and prevent injuries and chronic conditions.

Exercise physiology services can include the use of the swimming pools and fitness facilities whilst under the guidance of the exercise physiologist. For personal access to these facilities at other times a membership or entry fee is required.

Appointment options include one-on-one individual sessions of initial and subsequent consultations for sessions of 30 minutes, or group sessions for two to twelve participants.

#### **Department of Veterans Affairs**

Gold or White Card covers exercise physiology treatment that is clinically necessary.

- For all conditions, if the patient holds a Veteran Gold Card
- For specific, accepted conditions only, if the patient holds a Veteran White Card

For more information on exercise physiology serviced for veterans visit the Department of Veteran's Affairs <u>website</u>.

#### National Disability Insurance Scheme (NDIS)

**NDIS – exercise physiologist**: includes a one-hour (1) duration individualised session with an exercise physiologist for NDIS clients for the development of a program to improve their physical wellbeing.

**NDIS – personal training**: a one-hour (1) duration supervised session with an exercise physiologist to implement programs developed by a doctor or exercise physiologist. Participants can be self-managed, or plan managed.

#### Exercise physiologist sessions – individual

These sessions are available to all clients who are seeking an exercise physiologist of their own accord for treatment of existing injuries or medical conditions.

Patrons may be able to utilize Medicare, Private Health Insurance, or other third-party funding to cover part or whole of the session. Patrons in this situation are encouraged to contact their health cover provider for more information relating to their access to exercise physiology as part of their cover.

## Exercise physiologist – chronic disease GP management plans and team care arrangements program

This program replaces the Enhanced Primary Care (EPC) Program. The Chronic Disease Management (CDM) Plans and Team Care Arrangements allows for access to Medicaresubsidised services provided by allied health professionals, as referred by a general practitioner for the treatment of chronic or terminal conditions. A referral is required.

Patrons of this program can receive up to 5 individual subsidized sessions under the supervision of an Allied Health Professional each calendar year. Patients with type 2 diabetes can also access additional group services for exercise physiology. For more information on Chronic disease management (CDM) plans and team care arrangements and see up-to-date reimbursement information visit the Department of Health and Aged Care <u>website</u>.

#### Exercise Physiologist – Workcover

Includes exercise physiology treatment for an injured worker on a one-to-one basis for a maximum one-hour (1) duration session. The participant must be referred by medical practitioner. For more information on Workcover exercise physiology or its price refer to State Insurance Regulatory Authority <u>website</u>.

## Hydrotherapy (Aquatic Therapy) Classes

Entry includes access to one (1) hydrotherapy (aquatic therapy) class and use of the swimming pool for recreational and lap swimming only, and use of change facilities and showers.

This entry excludes the use of other pay per use fitness facilities, sports hall, sports field, sauna and steam room and other pay per use aquatic and fitness programming, i.e., each class participated in occurs a separate and additional charge).

Hydrotherapy (aquatic therapy) classes are available at indoor aquatic and leisure centres only.

## Facilities

#### Creche

Child minding provided within the centre to children of the parent / guardian using the aquatic and leisure centre. This facility is available at Gunyama Park Aquatic and Recreation Centre only, for children 8 weeks to 5 years old. The parent or guardian must remain onsite at the centre whilst the children are in care.

This service is not to be confused with childcare or early educational care and the associated educational and developmental outcomes that would be expected from this level of specialised care nor is child minding claimable against the Childcare Rebate and other government subsidy programs.

#### **Meeting Rooms**

- Andrew (Boy) Charlton Pool Charlton Room capacity of 88, chairs and table, audiovisual (AV) facilities available
- Cook + Philip Park Pool group fitness training room capacity of 50, chairs and table, audiovisual (AV) facilities available
- Ian Thorpe Aquatic Centre small meeting room, capacity of 6, chairs and table, no audiovisual (AV) facilities available
- Gunyama Park Aquatic and Recreation Centre studio 1 capacity of 20, chairs and tables, audiovisual (AV) facilities available
- Gunyama Park Aquatic and Recreation Centre studio 2 and 3 capacity of 60, chairs and tables, audiovisual (AV) facilities available
- Gunyama Park Aquatic and Recreation Centre meeting room 1 capacity of 8, chairs and table, audiovisual (AV) facilities available
- Gunyama Park Aquatic and Recreation Centre meeting room 2 capacity of 6, chairs and table, audiovisual (AV) facilities available

Fee includes the hire of the meeting room only. Room set-up is the responsibility of the hirer.

**City Leisure Services** 

# City of Sydney Community Tennis Courts

The City of Sydney manages community tennis facilities across the local government area, providing for the recreation needs of our communities, and contributing to their quality of life.

These six (6) community tennis facilities provide access to 17 full-size tennis courts and to four (4) permanent mini courts at Rosebery, which are suitable for pickleball or junior tennis.

Facility Name	Suburb
Alexandria Park Tennis Courts	Alexandria
Beaconsfield Park Tennis Courts	Beaconsfield
Prince Alfred Park Tennis Courts	Surry Hills
Rushcutters Bay Park Tennis Courts	Rushcutters Bay
St James Park Tennis Courts	Glebe
Turruwul Park Tennis Courts	Rosebery

#### Hours of Operation

Day: 7am – 5pm Monday to Friday
Evening: 5pm – 10 pm Monday to Friday
Weekend: 7am – 10 pm Saturday and Sunday

## Customers

Adult: any person sixteen (16) years and over who does not qualify for any of the concession categories, as outlined below.

**Concession**: full time enrolled students, NSW Seniors Card (excludes Senior Savers card) holders, primary card holders of Commonwealth health care cards, Pensioner Concession Cards, Commonwealth Seniors Health Cards, ImmiCards, Ex-Carer Allowance (Child) Health Care Cards, Foster Child Health Care Cards, Low Income Health Care Cards, NSW transport concession entitlement card for job seekers, Department of Veterans Affairs Pensioner Concession Cards, or people with proof of an approved Commonwealth concession or health care card issued but not listed here.

The Concession card holder fee is calculated at 25% off the full price fee for casual entries.

Direct debit members whose concession card expires within the term of their membership period must provide evidence of their new concession card prior to or on the date that their existing card expires, retrospective credit for the forgone discount will not be issued. The responsibility to update the operator with this information remains the responsibility of the patron.

Student cards are only valid up until the expiration date specified on the card. If an expiration date is not specified, a maximum period of four (4) years will be applied from the point of sale.

An original concession card must be presented (photocopies or photos will not be accepted).

For more information on Commonwealth issued health and concession cards, visit the Services Australia <u>website</u>.

## **Tennis Access Card Holders**

Tennis Access Card holders must be residents of the City of Sydney local government area. Card holders receive subsidised access to the City of Sydney's tennis centres.

For more information regarding the access cards visit the City's website.

Or you can contact the City of Sydney for details on eligibility, and how to apply:

Phone: (02) 9265 9333 or email: council@cityofsydney.nsw.gov.au

- Tennis access card bookings are limited to two (2) people per court, per tennis access card.
- One of the participants must be a holder of a valid tennis access card.
- The tennis access card will be checked prior to gaining access to the courts.



Figure 2. St James Park Tennis Courts, Glebe - Photo by Katherine Griffiths / City of Sydney

# Perry Park Recreation Centre

The Perry Park Recreation Centre in Alexandria consists of four (4) indoor multipurpose courts for sports such as netball, volleyball, futsal, badminton, pickleball, basketball and multi-sports.

#### Customers

**Concession**: full time enrolled students, NSW Seniors Card (excludes Senior Savers card) holders, primary card holders of Commonwealth health care cards, Pensioner Concession Cards, Commonwealth Seniors Health Cards, ImmiCards, Ex-Carer Allowance (Child) Health Care Cards, Foster Child Health Care Cards, Low Income Health Care Cards, NSW transport concession entitlement card for job seekers, Department of Veterans Affairs Pensioner Concession Cards, or people with proof of an approved Commonwealth concession or health care card issued but not listed here.

Concession does not apply for sporting clubs and organisations.

Student cards are only valid up until the expiration date listed on the card.

The concession card holder must be present for the booking and is only eligible for a maximum of one (1) booking per booking date. Standard court hire rate will apply for any additional bookings.

A minimum of 50% of participants within the booking must also be present and hold an original concession card (photocopies will not be accepted). Concession cards will be checked to gain entry to the court.

#### Access

**Casual Entry**: indoor courts available for casual basketball use for a minimum of 30 minutes, during non-booked court times. Entry includes the use of change facilities and showers.

Please contact Perry Park Recreation Centre for court time details.

**Casual Court Hire**: available for one off or irregular booking of indoor courts for individual or group use, full court hire per hour for futsal, netball, volleyball, badminton, basketball, and multi-sports. Half court hire available for netball and basketball only. Hire includes the use of change facilities and showers.

**Regular booking**: any sporting group or organisation that hires court spaces on a weekly basis (minimum ten (10) consecutive weeks).

## City Access Card Holders

**City Access Card (student)**: full-time enrolled students aged eighteen (18) and under. Student cards or proof of enrolment will be required. This applies to casual entry only.

#### Programs

**City Run program**: sports programs run by the City, targeted at adults, children, and concession groups. Access includes use of change facilities and showers.

**Sports Competitions**: City operated sports competitions for senior and junior teams – futsal, netball, volleyball and multisport. Access includes use of change facilities and showers.

Senior: adults eighteen (18) years and over.

Junior: children under eighteen (18) years of age.



**Figure 3.** Indoor play at Perry Park Recreation Centre, Alexandria – Photo by Katherine Griffiths / City of Sydney

#### Services

**Event hire**: the centre is available for sporting functions / events with more than 100 attendees per court and/or displaces City run programs and bookings. The hire includes the use of change facilities and showers. Bookings are for a minimum of two (2) indoor courts, for a minimum of five (5) hours. Additional fees apply for cleaning, advertising, staff provision, equipment hire, spectator seating relocation, showcourt seating set-up / pack-down, bump in / bump out and cancellations. Please contact the centre for more information.

**Spectator seating relocation**: set-up / pack-down of two-tiered spectator seating for events or international futsal court configuration, with an applicable fee. Up to 106 people per court can be seated. The booking must allow for set-up / pack-down in booked hours.

Please contact the centre for more information.

**Showcourt seating**: set-up / pack-down of showcourt seating, with an applicable fee. Up to 336 people can be seated. The booking must allow for set-up / pack-down in booked hours.

Please contact the centre for more information.

**Equipment hire**: for casual use, includes balls, badminton racquets, shuttlecocks, and netball bibs for a minimum of 30 minutes.

**Kiosk / merchandise sales**: sale of packaged food and sport drinks or sports equipment (i.e.: shin guards, sports tape) at the centre kiosk.

**City Leisure Services** 

# City of Sydney Synthetic Sporting Fields

The City provides a number of synthetic sporting fields. These all-weather fields help increase the capacity of our sports fields to meet the growing needs of our communities.

#### Gunyama Park Synthetic Sportsfield, Zetland

**Field**: may be hired in full field configuration or half field configuration. Half field bookings will be charged at 50% of full field rates.

#### Peak and off-peak time

- Off peak hire time up to 4pm, Monday to Friday
- Peak hire time from 4pm on weekdays and all day on weekends

**Field access**: for periods where there are no field bookings, the field will be available for informal use. However, the field cannot be used for personal training with equipment.

## Getiela Synthetic Sportsfield, Alexandria

This field is shared with Alexandria Park Community School. The City has use of the field outside of school hours, weekends, public holidays, and school holidays.

#### City use hours

- Monday to Friday (school terms) from 6pm to 10pm
- Weekends & Public Holidays from 8am to 8pm
- Monday to Friday (school holidays) from 8am to 10pm

**Field**: may be hired in full field configuration or half field configuration. Half field bookings will be charged at 50% of full field rates.

**Field access**: for periods where there are no field bookings, the field will be available for informal use. However, the field cannot be used for personal training with equipment.

Bookings must be made through Perry Park Recreation Centre.

## Perry Park Synthetic Sportsfield, Alexandria

**Field:** may be hired in full field configuration or half field configuration. Half field bookings will be charged at 50% of full field rates.

**Field access:** for periods where there are no field bookings, the field will be available for informal use. However, the field cannot be used for personal training with equipment.

Bookings must be made through Perry Park Recreation Centre.

## The Crescent Synthetic Sportsfield, Annandale

#### Hours of use

- Monday to Friday 8.00am to 10.00pm
- Weekends 8.00am to 8.00pm

Field: may only be hired a single, full field configuration.

**Field access**: for periods where there are no field bookings, the field will be available for informal use. However, the field cannot be used for personal training with equipment. Studded boots are not permitted to be used on the field.

Bookings must be made through the City's Venue Management unit, via (02) 9265 9333 or via <u>openspacebookings@cityofsydney.nsw.gov.au</u>.



Figure 4. Gunyama Park synthetic sportsfield, Zetland – Photo by Chris Southwood

## Customers

**Commercial hire**: businesses, corporations, or any otherwise private groups that charge entry or participation fees for use or access to the field, that also compete with local businesses.

Please contact Perry Park Recreation Centre for more information.

**Non-commercial hire**: registered not-for-profit or charity groups, and private schools. The hirer must provide a Certificate of Endorsement as an Income Tax Exempt charitable entity from the Australian Tax Office, or a copy of the entity's constitution (including a not-for-profit clause).

**Schools within the Local Government Area (LGA)**: government public schools that are situated within the City of Sydney local government area. Private schools are not included.

School outside the Local Government Area (LGA): government public schools that are situated outside the City of Sydney local government area.

#### Access

**School holiday hire**: any non-commercial organisation that hires field spaces during the school holidays (before 6pm on weekdays).

Please contact Perry Park Recreation Centre for more information.

**Seasonal booking**: any non-commercial organisation that hires field spaces over the duration of either summer or winter sporting season (minimum 10 consecutive weeks or fortnights).

#### Programs

**City run program**: sports programs run by the City, targeted at adults, children, and concession groups.

**School holiday programming**: City operated holiday camps and school holiday programs. Includes staff and equipment.

**Sports competitions**: City operated sports competitions for senior and junior teams - football, rugby, and multisport.

Senior: adults eighteen (18) years and over.

Junior: children under eighteen (18) years of age.

#### Services

**Events**: the field is available for sporting functions / events hire that may displace City run programs and bookings. The booking may include the use of change facilities and showers (booked through Alexandria Park Community School).

Each booking is for a minimum of five (5) hours per booking.

Additional fees apply for cleaning, advertising, staff provision, equipment hire, bump in / bump out and cancellations.

Please contact Perry Park Recreation Centre for more information.

This page intentionally left blank

